

9x9 BATTLESHIPS

What we call "standard" battleships uses a 10x10 grid and a standard fleet comprising one battleship (four grid cells length), two cruisers (three cells each), three destroyers (two cells each), and four submarines (one cell each). This uses 9x9 grids; if you've read page 33, you know where to go from here.

LEGEND



Water



Middle of a ship (will continue either left and right or up and down)




Submarine




End of a ship (will continue in the direction of the flat side)


1-Seaman




2-Petty Officer



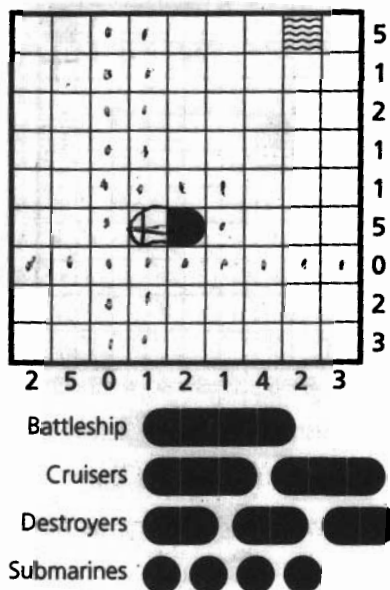
3-Ensign



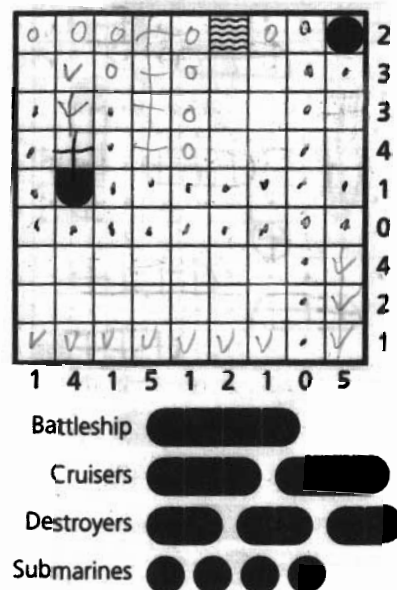
4-Captain



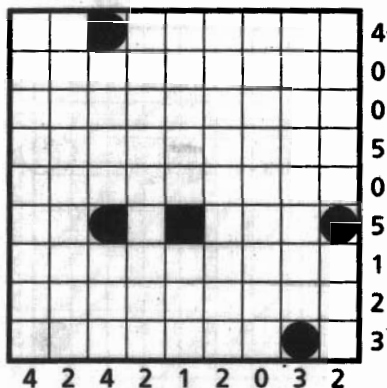
5-Commodore



6-Admiral



2-Petty Officer



Battleship



Cruisers



Destroyers



Submarines

