

# Hotel Revenue Dashboard

1/2/2018

9/14/2020

hotel

City Hotel

Resort Hotel

country

All

26.71K

Canceled

3.76K

Repeated guest

10.23M

Revenue

\$104.47

Average of adr

367.78K

Total Nights

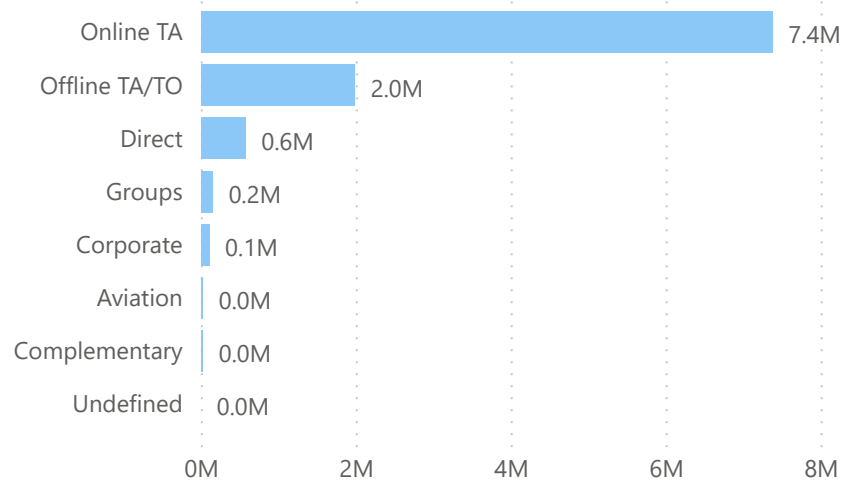
25.81%

Average of Discount

8.69K

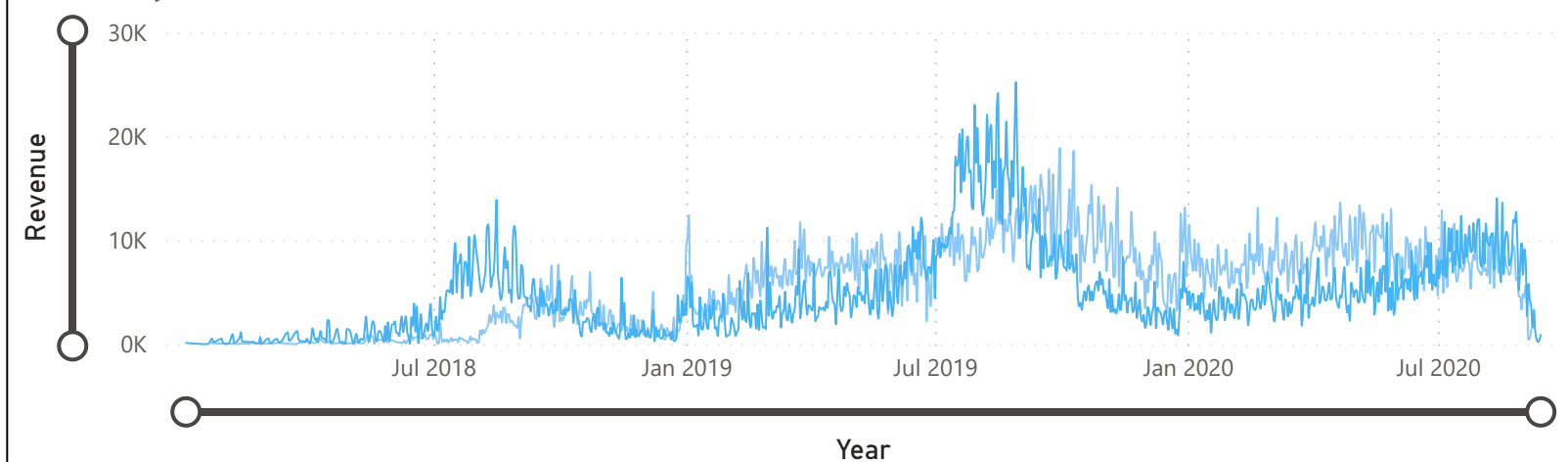
car spaces

## Market Segment Revenue



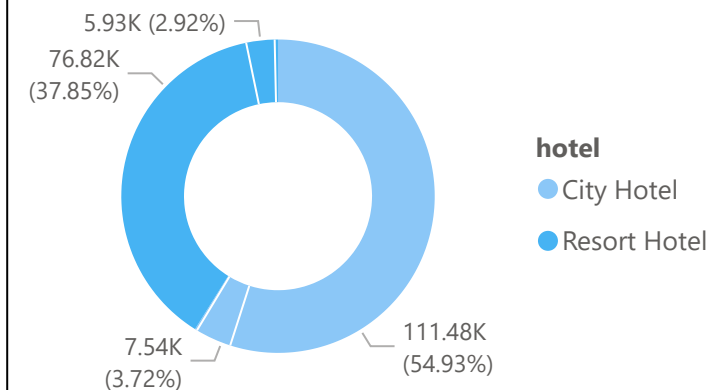
## Hotels Revenue trends over the Years

hotel City Hotel Resort Hotel



Year	Sum of Revenue	Sum of required_car_parking_spaces	parking percentage
2019	5,490,161.46	5,161.00	2.50%
Resort Hotel	2,454,212.44	3,777.00	3.80%
City Hotel	3,035,949.01	1,384.00	1.29%
2020	3,512,222.13	2,248.00	2.05%
Resort Hotel	1,488,463.84	1,716.00	3.51%
City Hotel	2,023,758.28	532.00	0.88%
2018	1,227,653.51	1,283.00	2.49%
Resort Hotel	802,370.46	1,098.00	3.43%
City Hotel	425,283.05	185.00	0.95%
Total	10,230,037.09	8,692.00	2.36%

## Hotel Type for people, children, and babies



## Revenue Breakdown by hotel type

