

E-COMMERCE SALES DASHBOARD

438K

Sum of Amount

37K

Sum of Profit

5615

Sum of Quantity

121K

Sum of AOV

Qtr 1

Qtr 2


Qtr 3

Qtr 4

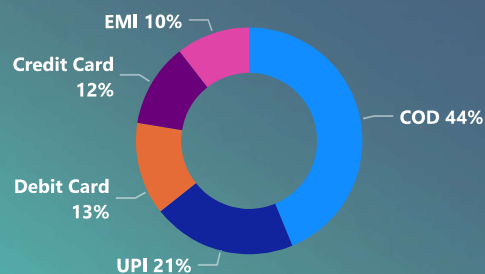
State

All

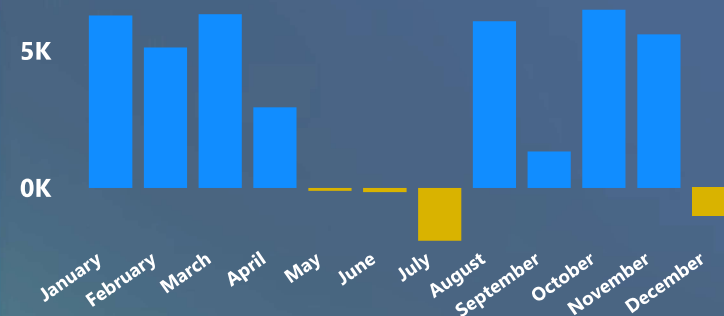
Sum of Amount by State



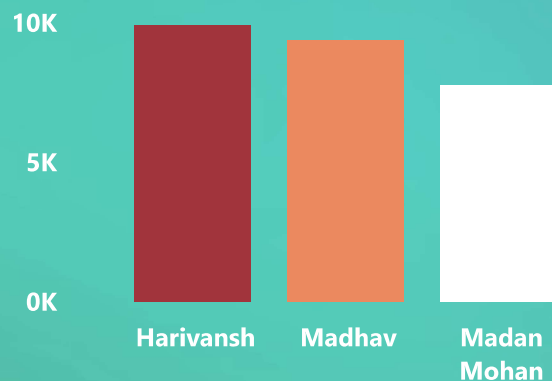
Quantity by Category



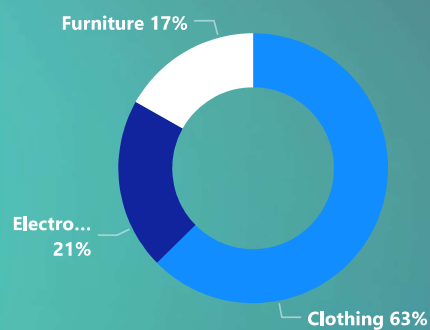
Profit by Month



Sum of Amount by CustomerName



Quantity by Category



Sum of Profit by Sub-Category

