

NUMERIZE GAME



Group Member :

洪家雄 (HTML, CSS, JavaScript)

01057058

許智豪 (HTML, CSS, PPT Design)

01057060



What We Use

001

HTML

002

CSS

003

JavaScript

004

Local Storage

THE PLAYERS

HTML


We use HTML to
make the basic
website

We use the CSS to
make the animation
and the design of
the webpage

CSS

Java Script

JavaScript is used
for making all the
button and
animation works



GAME RULES



Objective

You need to arrange the number on the left side of the page into the box, and choose the correct operator by clicking the white button, so that the result of the number must be equal to the display number.



You can only drag and drop 1 number on each box



When you think that you are done you can press the equal(=) button.



You don't have to fill all the empty boxes.



01

Main Page

Numerize

PRACTICE


CHALLENGE





02

Loading Page





Select the level



SELECT LEVEL

1

2

3

4

5

PRACTICE

CHALLENGE

BACK TO MENU



04

Practice Page

LEVEL 1

3 4



=

12



*

RESTART

BACK TO MAIN MENU



05

Challenge Page

00:08

2 9 3

5



=

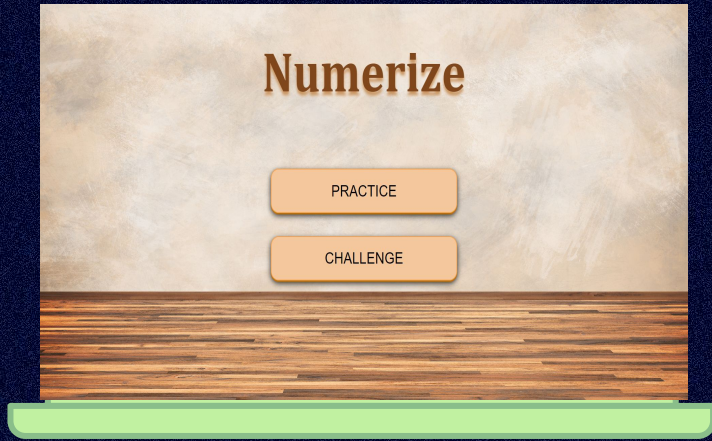
9

Highscore : 00:15

RESTART

BACK TO MAIN MENU

DEMO Time



Now That the presentation has finished we Demo the game to you guys.

Thank←
—You!

