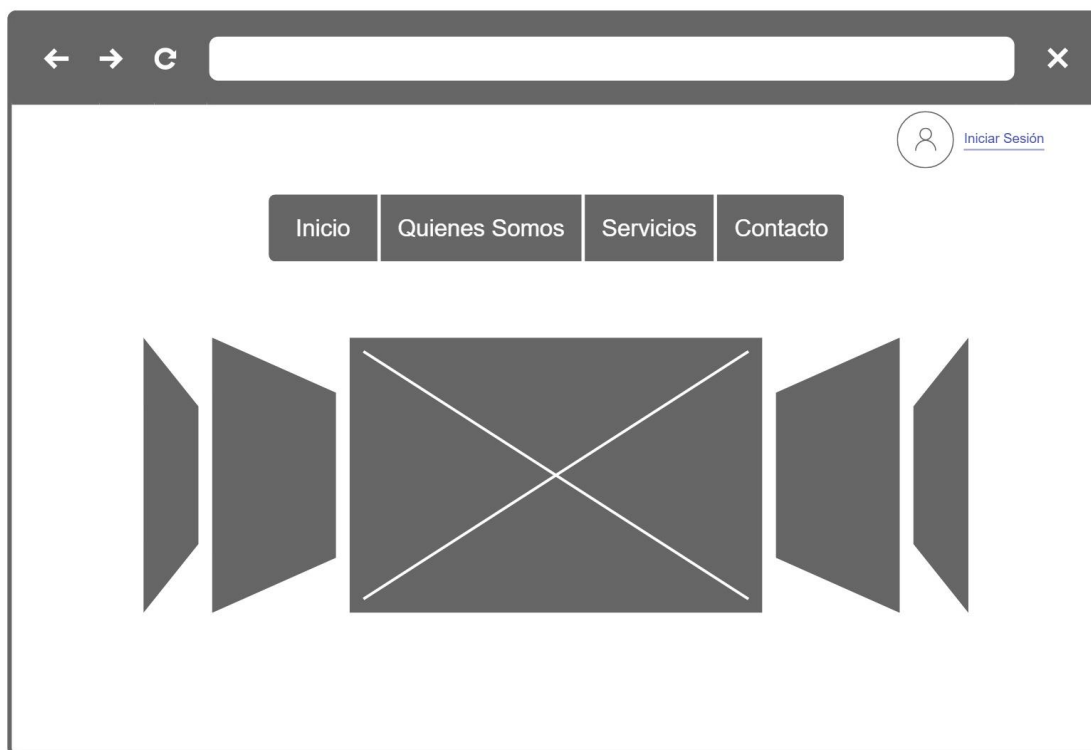
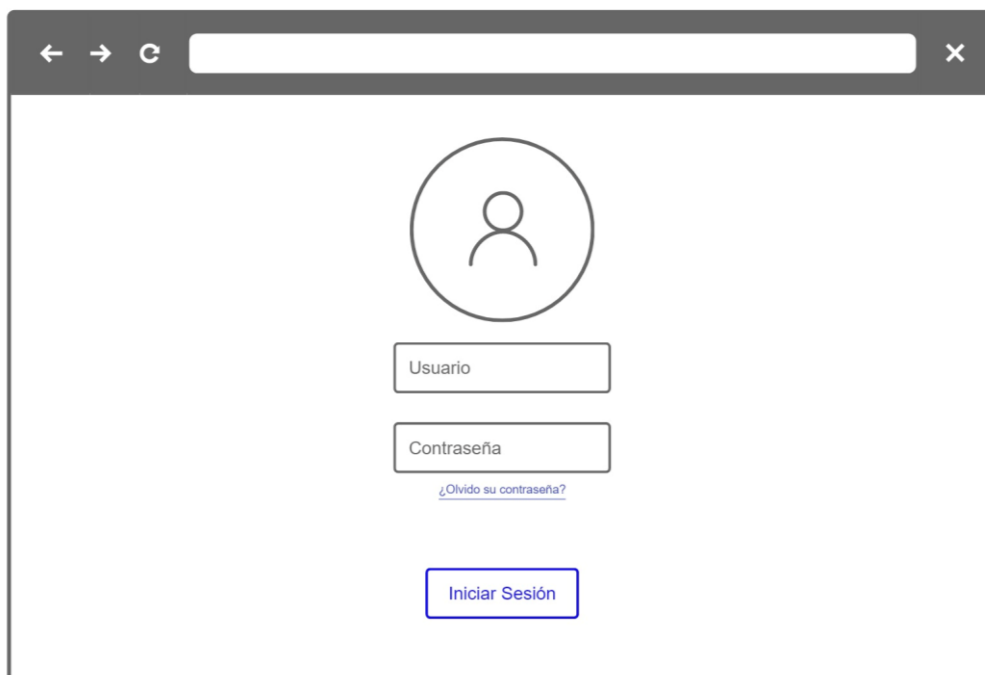


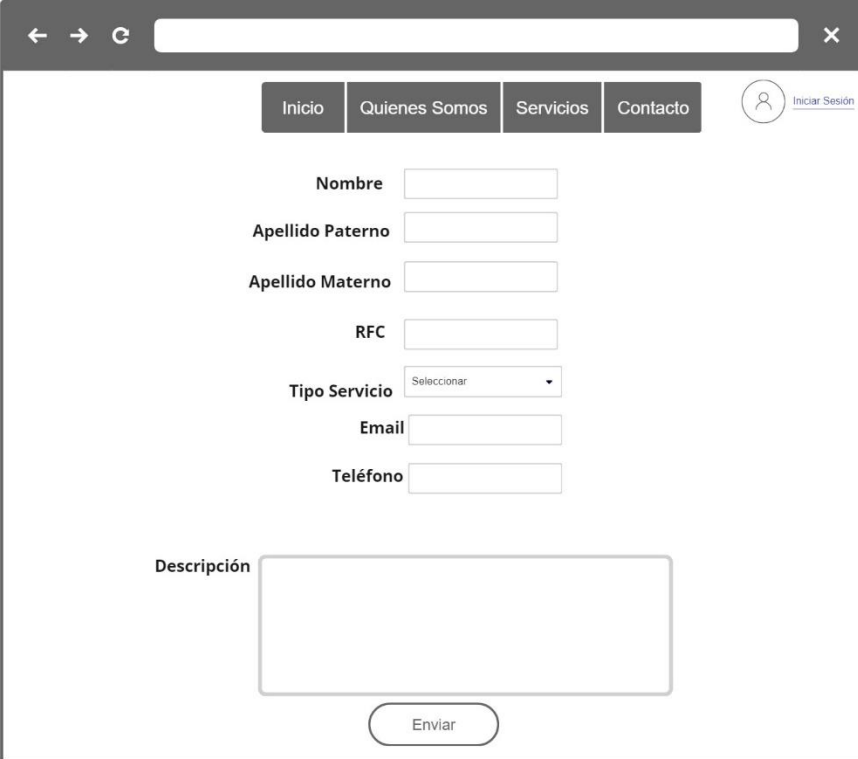
1.- Inicio



2.- Login



3.- Formulario



A screenshot of a web browser displaying a registration form. The browser's address bar is empty. The website has a navigation bar with links: Inicio, Quienes Somos, Servicios, and Contacto. A user icon and the text 'Iniciar Sesión' are on the right. The form fields are: Nombre (text input), Apellido Paterno (text input), Apellido Materno (text input), RFC (text input), Tipo Servicio (dropdown menu with 'Seleccionar' selected), Email (text input), and Teléfono (text input). Below these is a large text area for 'Descripción' and an 'Enviar' button.

← → C [Address Bar]

Inicio Quienes Somos Servicios Contacto Iniciar Sesión

Nombre [Text Input]
Apellido Paterno [Text Input]
Apellido Materno [Text Input]
RFC [Text Input]
Tipo Servicio [Seleccionar]
Email [Text Input]
Teléfono [Text Input]

Descripción [Text Area]

Enviar

miro

4.- Pago



A screenshot of a web browser displaying a payment form titled 'Realizar Pago'. The form has two radio buttons: 'Tarjeta Credito o Debito' (selected) and 'PayPal'. To the right, a box contains fields for: Titular (text input), Tarjeta (text input),Codigo Seguridad (text input), and Fecha Expiracion (text input with 'DD/MM' placeholder). A 'Pagar' button is at the bottom.

← → C [Address Bar]

Realizar Pago

☒ Tarjeta Credito o Debito
☐ PayPal

Titular [Text Input]
Tarjeta [Text Input]
Codigo Seguridad [Text Input]
Fecha Expiracion [DD/MM]

Pagar

miro

5.- Consulta de ingresos



miro