



# SALES DASHBOARD



Week Name

- ☐ Friday
- ☐ Monday
- ☐ Saturday
- ☐ Sunday
- ☐ Thursday
- ☐ Tuesday
- ☐ Wednesday

City

All

Product

All

profit margin

58.83%

Revenue

34,492.04K

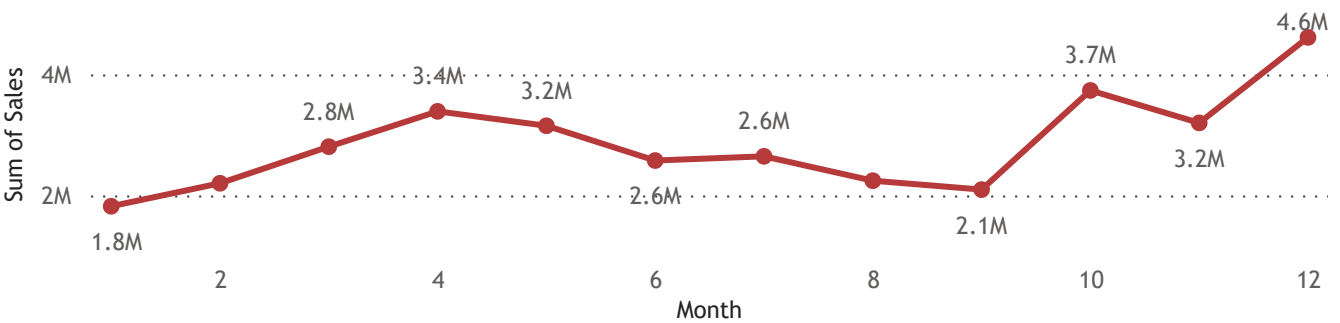
Sales Quantity

209.1K

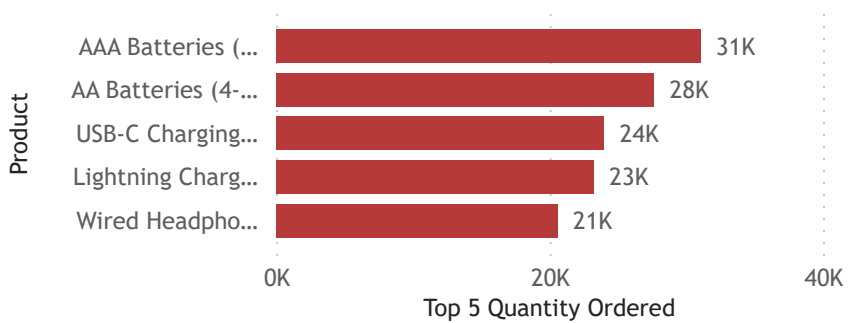
Months Na...

- ☐ September
- ☐ October
- ☐ November
- ☐ May
- ☐ March
- ☐ June
- ☐ July
- ☐ January
- ☐ February
- ☐ December
- ☐ August
- ☐ April

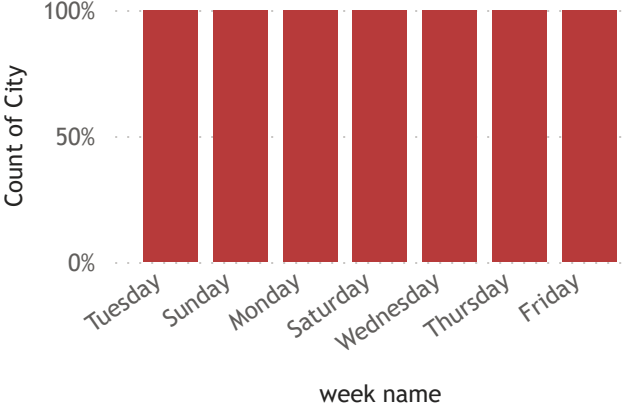
Sum of Sales by Month



Top 5 Quantity Ordered by Product



Count of City by week name



Top 5 of Sales by Product



top 5 Cities by Sales

