

\$29.13M

Revenue

367.94K

Total Nights

25.80%

Average of Discount

2.36%

Parking Percentage

Dates

10/17/2014

9/14/2020



hotel

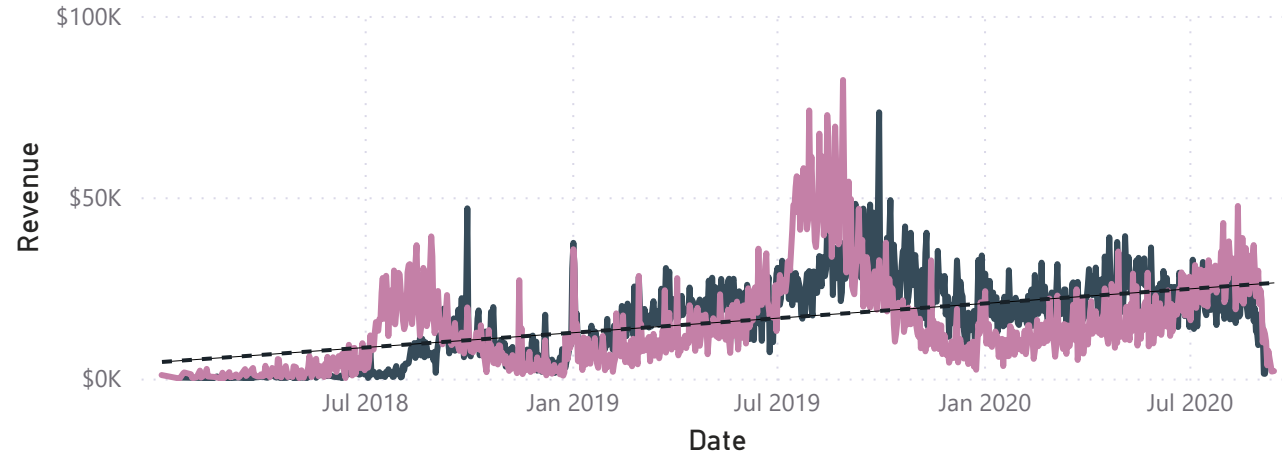
country

All

All

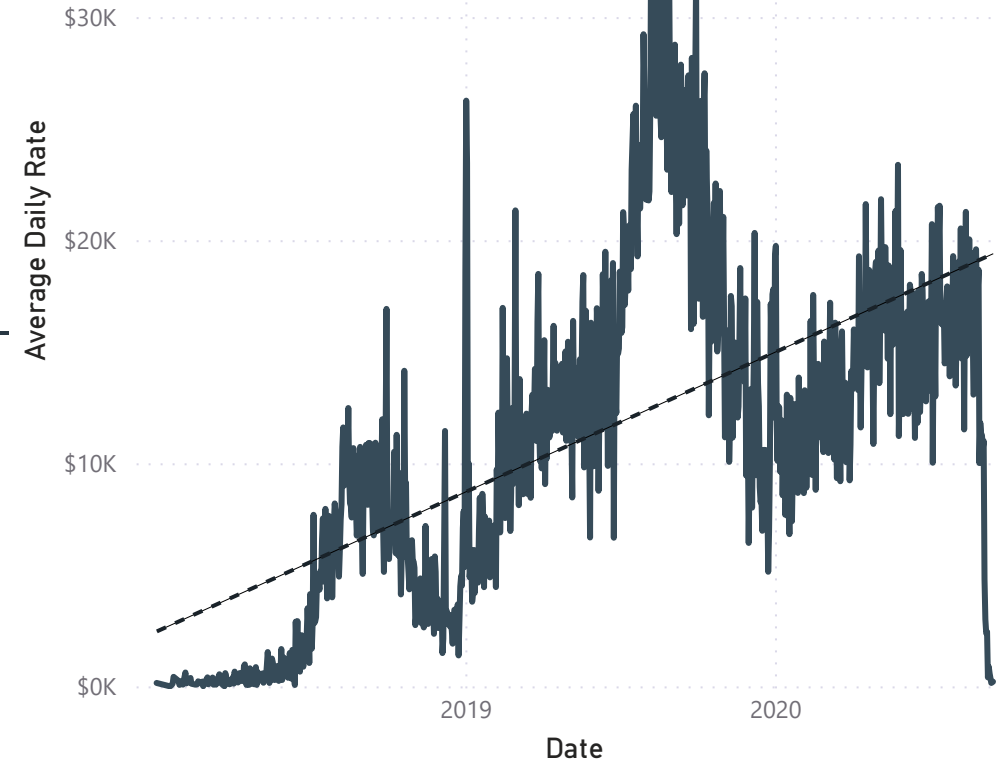
Revenue by Reservations and Hotel Type

hotel ● City Hotel ● Resort Hotel

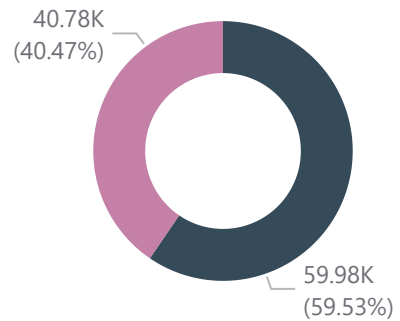


\$104.44

Average Daily Rate



Total Revenue by Hotel Type



hotel

● City Hotel

● Resort Hotel

| Year | Sum of Revenue | Parking Required | Parking Percentage |
|-------|-----------------|------------------|--------------------|
| 2018 | \$3,725,019.55 | 1,283.00 | 2.49% |
| 2019 | \$15,497,129.45 | 5,161.00 | 2.50% |
| 2020 | \$9,896,131.05 | 2,248.00 | 2.05% |
| Total | \$29,118,280.06 | 8,692.00 | 2.36% |