

Add report title

Select date range

ORDERS REPORT

Region

Segment

Home O...

Corporate

Consumer

Category

Technol...

Office S...

Furniture

Ship Mode

Standar...

Second ...


Same Day

First Class

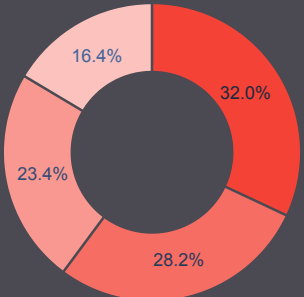
No of Orders
5.0K

No of Customers
793.0

No Of States
49.0

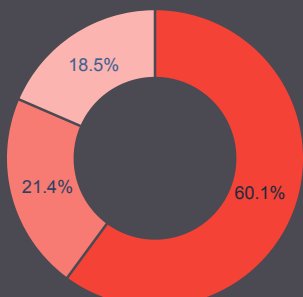
No of Segments
3.0

of Orders By Region



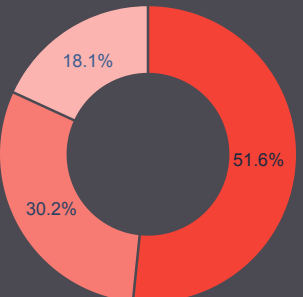
Region	Percentage
Region 1	32.0%
Region 2	28.2%
Region 3	23.4%
Region 4	16.4%

of Orders By Category



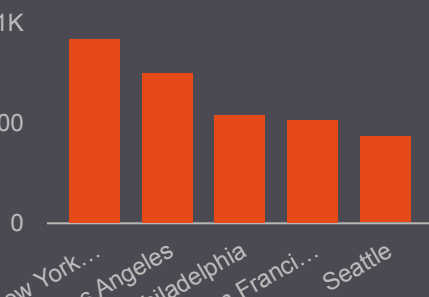
Category	Percentage
Category 1	60.1%
Category 2	21.4%
Category 3	18.5%

of Orders By Segment



Segment	Percentage
Segment 1	51.6%
Segment 2	30.2%
Segment 3	18.1%

of Orders By City



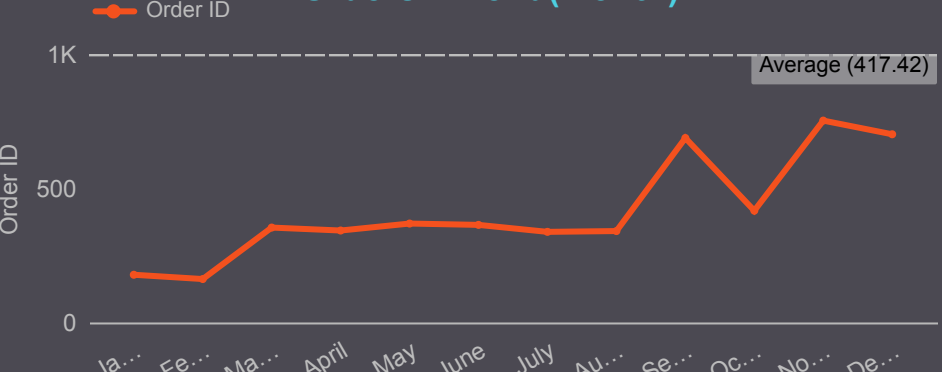
City	Orders
New York	~900
Los Angeles	~700
Philadelphia	~550
San Francisco	~500
Seattle	~450

Orders - Trend(Year)



Year	Quantity
2017	~12500
2016	~10000
2015	~8000
2014	~7500

Orders - Trend(Month)



Month	Order ID
Jan	~200
Feb	~180
Mar	~350
April	~350
May	~380
June	~380
July	~350
Aug	~350
Sept	~650
Oct	~420
Nov	~750
Dec	~700

Order Date	Order ID	Quantity	State	Reg...	Quantity	Customer ID	Quantity
Sep 20, 20...	CA-2017-100111		California	West		JD-15895	
Sep 13, 20...	CA-2016-105732		New York	East		WB-21850	
Dec 8, 2017	CA-2017-117457		Texas	Cen...		JL-15835	
Oct 31, 2014	CA-2014-106439		Pennsylv...	East		PP-18955	
Dec 11, 2016	CA-2016-165330		Washing...	West		SC-20725	

1 - 100 / 5009

1 - 49 / 49

1 - 100 / 793