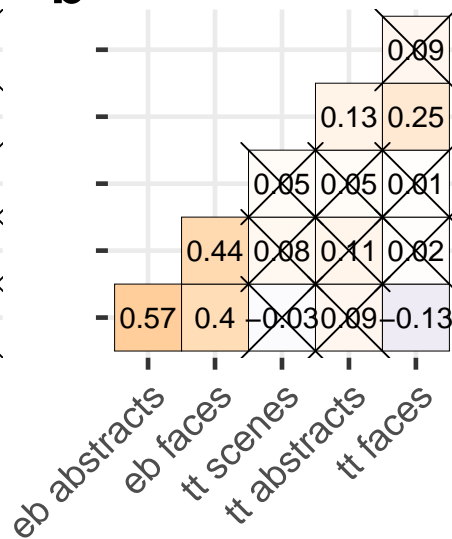
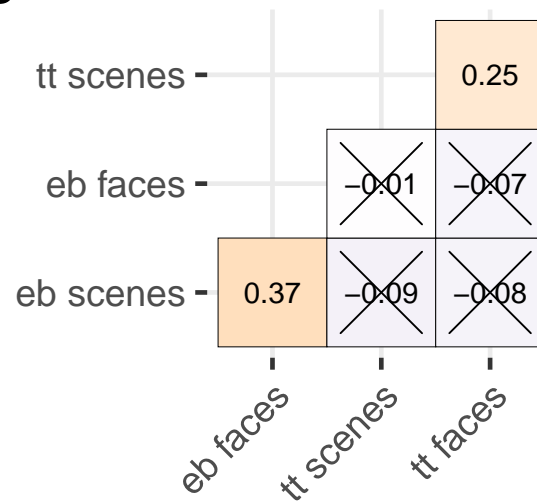
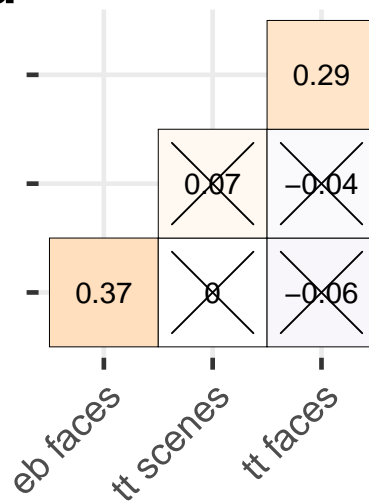


a**b****c****d****sample sizes:** $n_{\min} = 690$ $n_{\text{mode}} = 690$ $n_{\max} = 761$ **correlation:**

Pearson

1.0

0.5

0.0

-0.5

-1.0

significant at $p < 0.05$ (Adjustment: Bonferroni) | not significant at $p < 0.05$ (Adjustment: Bonferroni) | significant at $p < 0.05$ (Adjustment: Bonferroni) | not significant at $p < 0.05$ (Adjustment: Bonferroni)