

USER MANUAL FOR MOVIE RECOMMENDATION WEBSITE



Team members:

Gia Quoc An Nguyen s8065036

Asadur Rahman s4649880

Supervisor: Joseph Lin

NEF 3002 - Applied Project 2

Semester 2 Block 4 - Group 5

Contents

1. System Overview	3
1.1. Introduction	3
2. Installation	3
2.1. Visual Studio Code Installation	3
2.2. XAMPP Installation	4
3. How to Use.....	4
3.1. Open the website	4
3.2 Login	6
3.3 Sign up.....	7
3.3 Movie Trailer	8
3.4 Features.....	9
3.5 Contact	10
3.6 Survey – Recommendation Process	11

1. System Overview

1.1. Introduction

This document will inform users on how to install the needed tools and launch a movie recommendations website.

2. Installation

2.1. Visual Studio Code Installation


Step 1: Open your browser and go to this link:

<https://code.visualstudio.com/download>.

Step 2: Follow the instructions from the Visual Studio website and choose it based on your operation system.

Download Visual Studio Code

Free and built on open source. Integrated Git, debugging and extensions.



↓ Windows

Windows 10, 11


User Installer x64 Arm64

System x64 Arm64

Installer x64 Arm64

.zip x64 Arm64

CLI x64 Arm64



↓ .deb

Debian, Ubuntu


.deb x64 Arm32 Arm64

.rpm x64 Arm32 Arm64

.tar.gz x64 Arm32 Arm64

Snap Snap Store

CLI x64 Arm32 Arm64



↓ Mac

macOS 10.15+

.zip Intel chip Apple silicon Universal

CLI Intel chip Apple silicon


3

NEF 3002 - Applied Project 2

Semester 2 Block 4 - Group 5

Step 3: Wait for the download to finish

Step 4: Run Code.exe

 Code	13/11/2024 4:10 PM	Application	173,214 KB
--	--------------------	-------------	------------

2.2. XAMPP Installation


Step 1: Open your browser and go to this link:

<https://www.apachefriends.org/>

Step 2: Choose the version match with your operation system and follow the instructions.



Step 3: Run xampp-control.exe.

 xampp-control	6/04/2021 9:38 PM	Application	3,290 KB
---	-------------------	-------------	----------

Step 4: Click start at two services Apache and MySQL.

Service	Module	PID(s)	Port(s)	Actions
<input type="checkbox"/>	Apache	27756 7612	80, 443	Stop
<input type="checkbox"/>	MySQL	10220	3306	Stop

Step 5: Make sure your project file save in

3. How to Use

3.1. Open the website

Step 1: Make sure your project file saves in xampp/htdocs folder

NEF 3002 - Applied Project 2

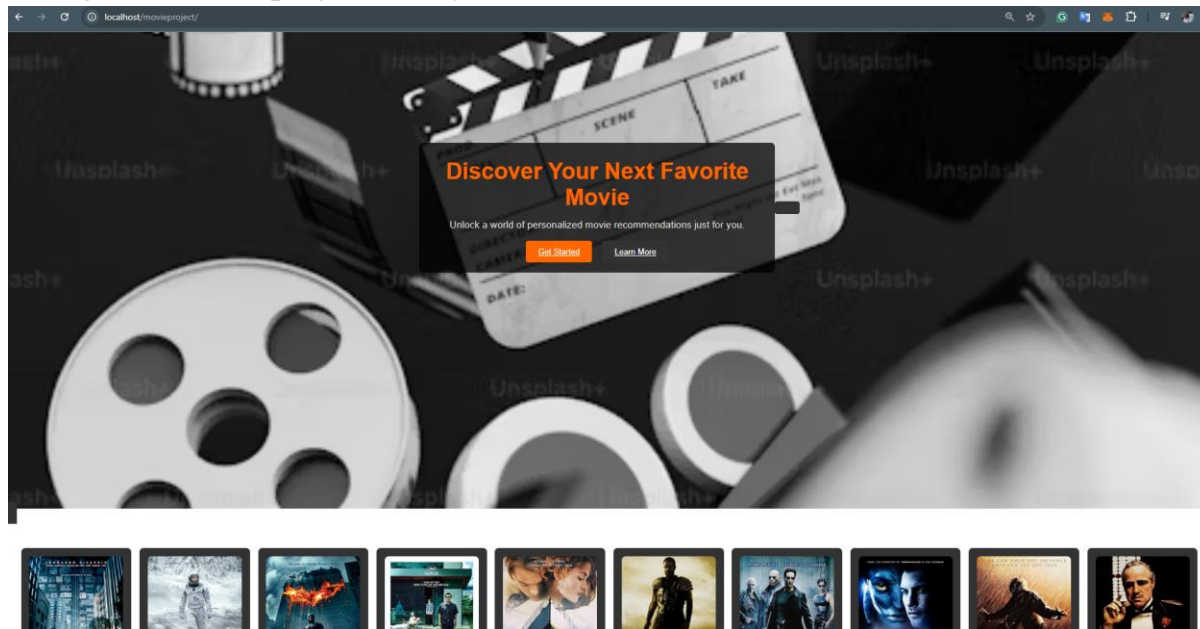
Semester 2 Block 4 - Group 5

Step 2: Click start at two services Apache and MySQL.

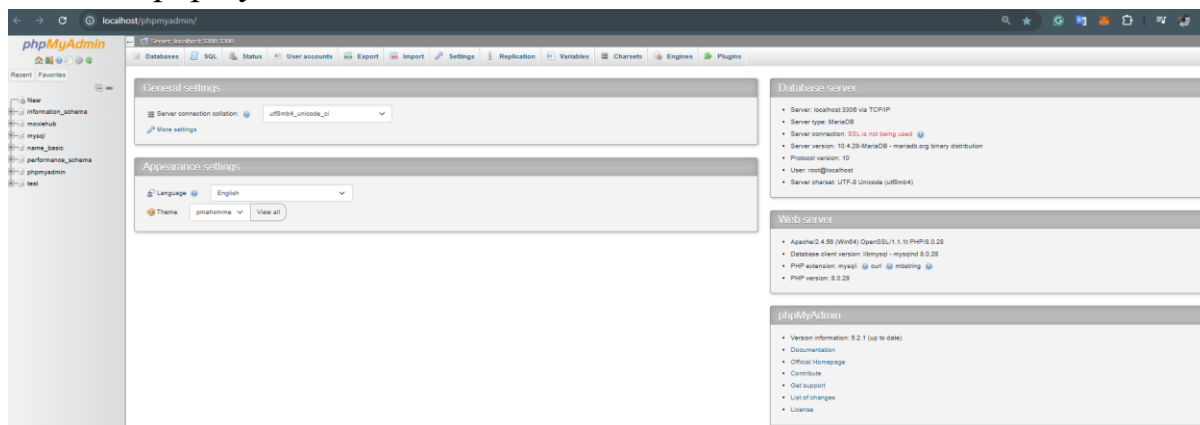
Service	Module	PID(s)	Port(s)	Actions
<input type="checkbox"/>	Apache			<input type="button" value="Start"/>
<input type="checkbox"/>	MySQL			<input type="button" value="Start"/>

Service	Module	PID(s)	Port(s)	Actions
<input type="checkbox"/>	Apache	27756 7612	80, 443	<input type="button" value="Stop"/>
<input type="checkbox"/>	MySQL	10220	3306	<input type="button" value="Stop"/>

Step 3: Open your browser and type localhost/movieproject (can change the movieproject into your folder name)



Step 4: Open a new tab in your browser and type localhost/phpmyadmin to access database

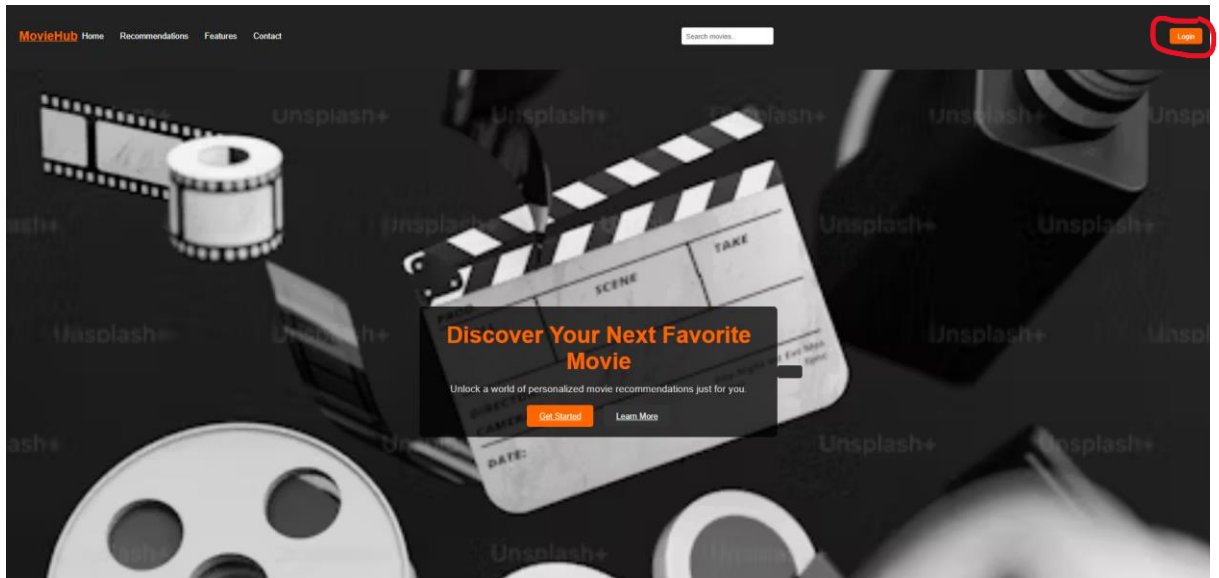


NEF 3002 - Applied Project 2

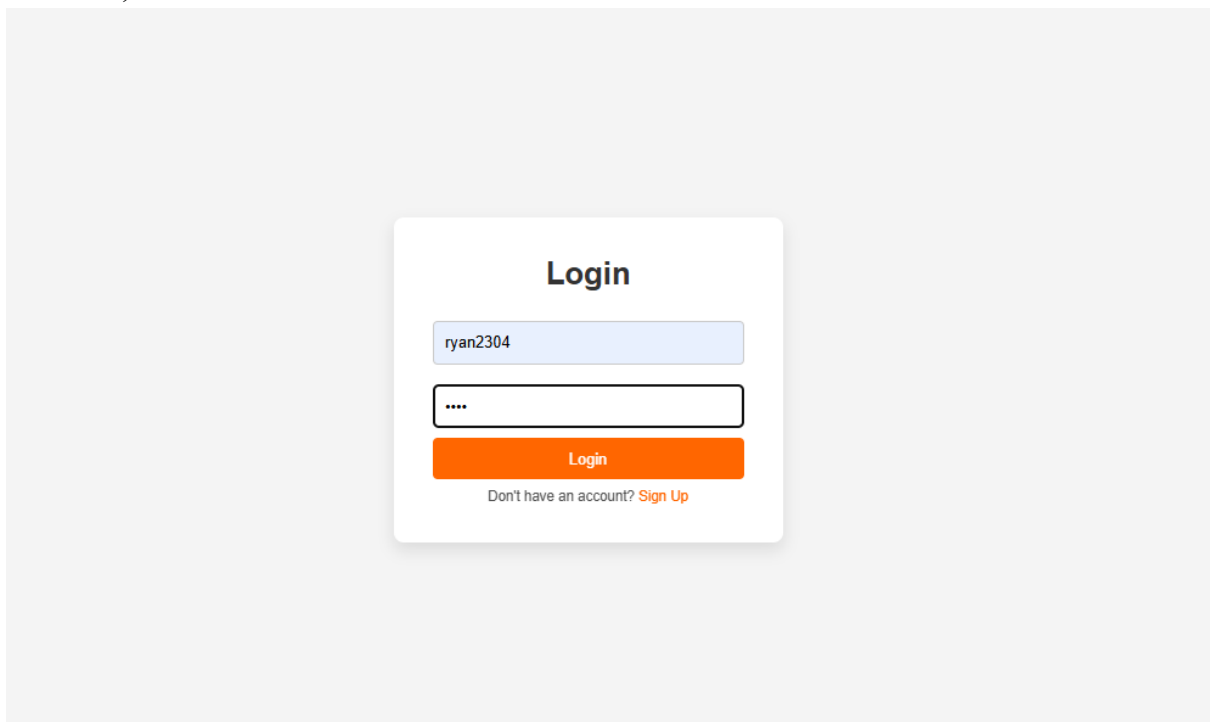
Semester 2 Block 4 - Group 5

3.2 Login

Step 1: press the login Button at the top right of the website.



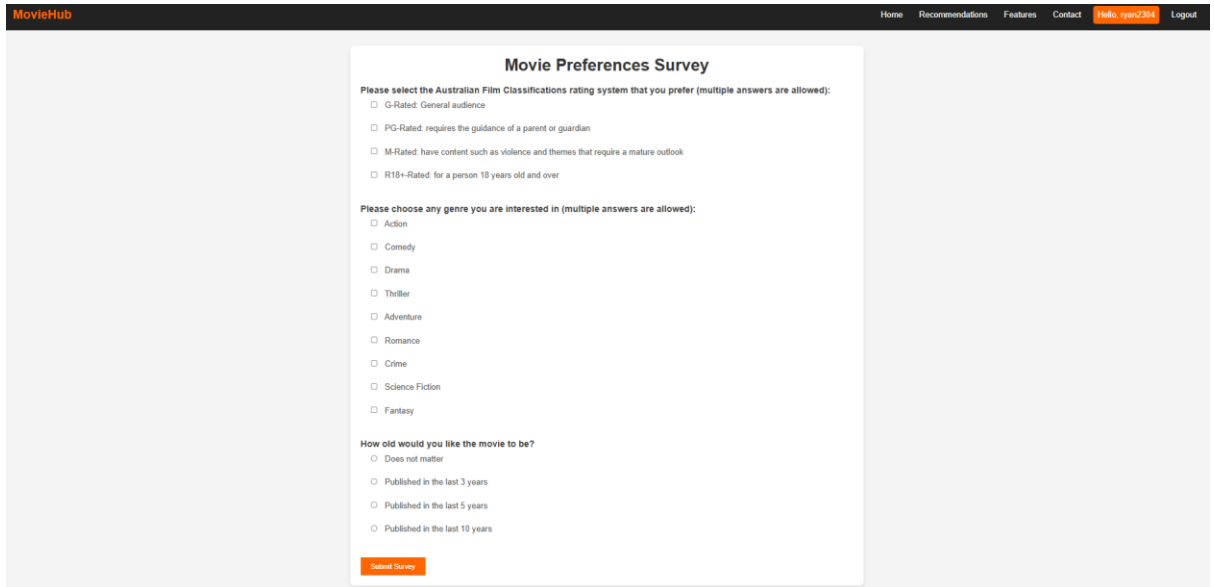
Step 2: Input your username and password (if you already have an account)



Step 3: Click on login after you finish input your username and password. The system will navigate to survey screen where you can do the survey. After login successfully, the website will show a little message on the top right corner of the website: “Hello,your_username”

NEF 3002 - Applied Project 2

Semester 2 Block 4 - Group 5



The screenshot shows the MovieHub website with a dark header containing the logo and navigation links. A central white box displays a 'Movie Preferences Survey' with three sections of radio button options.

Movie Preferences Survey

Please select the Australian Film Classifications rating system that you prefer (multiple answers are allowed):

- ☐ G-Rated: General audience
- ☐ PG-Rated: requires the guidance of a parent or guardian
- ☐ M-Rated: have content such as violence and themes that require a mature outlook
- ☐ R18+ - Rated: for a person 18 years old and over

Please choose any genre you are interested in (multiple answers are allowed):

- ☐ Action
- ☐ Comedy
- ☐ Drama
- ☐ Thriller
- ☐ Adventure
- ☐ Romance
- ☐ Crime
- ☐ Science Fiction
- ☐ Fantasy

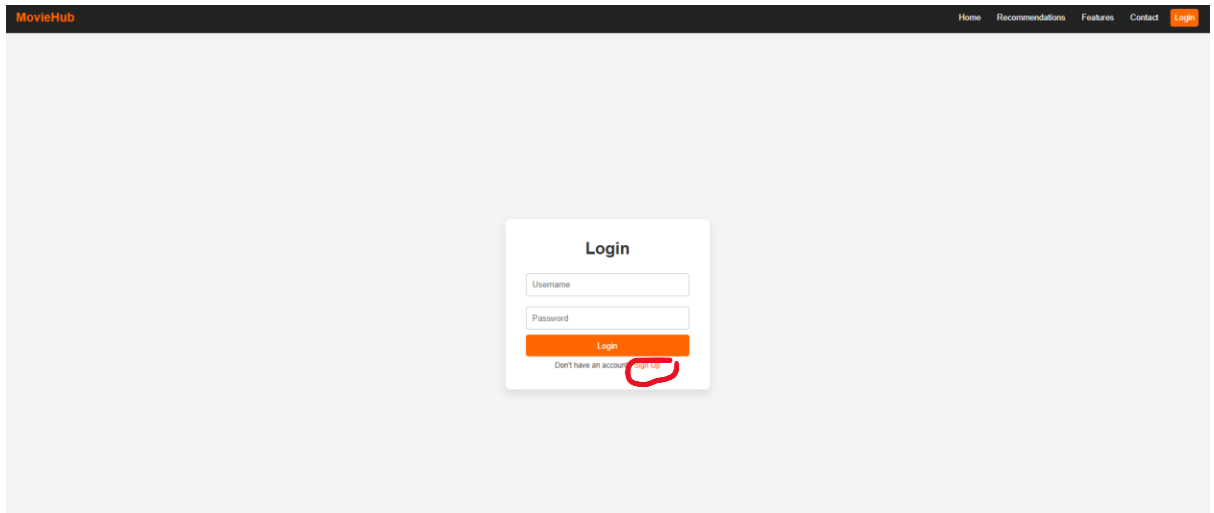
How old would you like the movie to be?

- ☐ Does not matter
- ☐ Published in the last 3 years
- ☐ Published in the last 5 years
- ☐ Published in the last 10 years

[Submit Survey](#)

3.3 Sign up

Step 1: Press sign up bellow the login box



The screenshot shows the MovieHub website with a dark header. A central white box displays a 'Login' form with input fields for 'Username' and 'Password', a 'Login' button, and a link for users who do not have an account.

Login

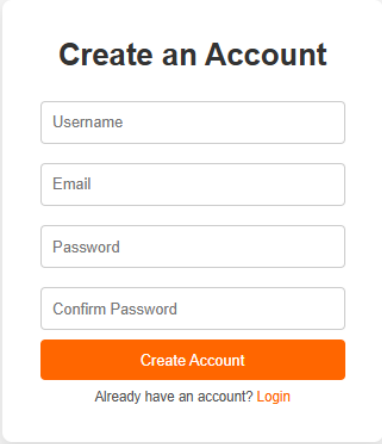
Username

Password

[Login](#)

Don't have an account? [Sign Up](#)

Step 2: input your usersame, password, email address and confirm the password.

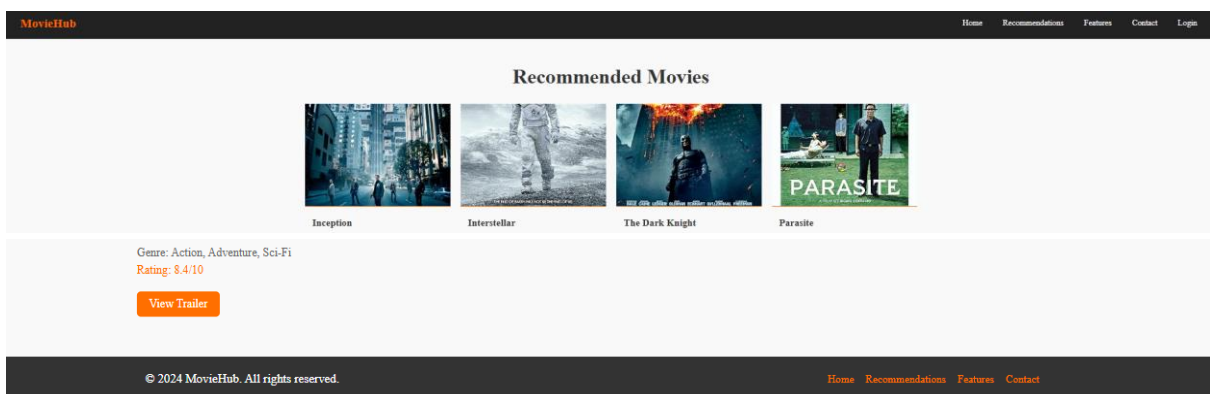


The image shows a 'Create an Account' form centered on a light gray background. The form is a white card with rounded corners. It contains four input fields: 'Username', 'Email', 'Password', and 'Confirm Password'. Below these fields is an orange 'Create Account' button. At the bottom of the card, there is a link that says 'Already have an account? Login'.

Step 3: press Create Account after you finish input your information. The system will redirect you to login screen.

3.3 Movie Trailer

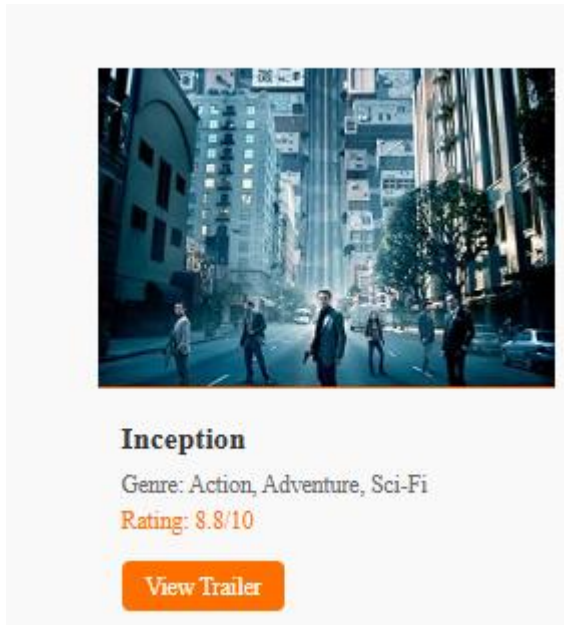
Step 1: Press on the recommendations on the navigation bar or at the footer of the website.



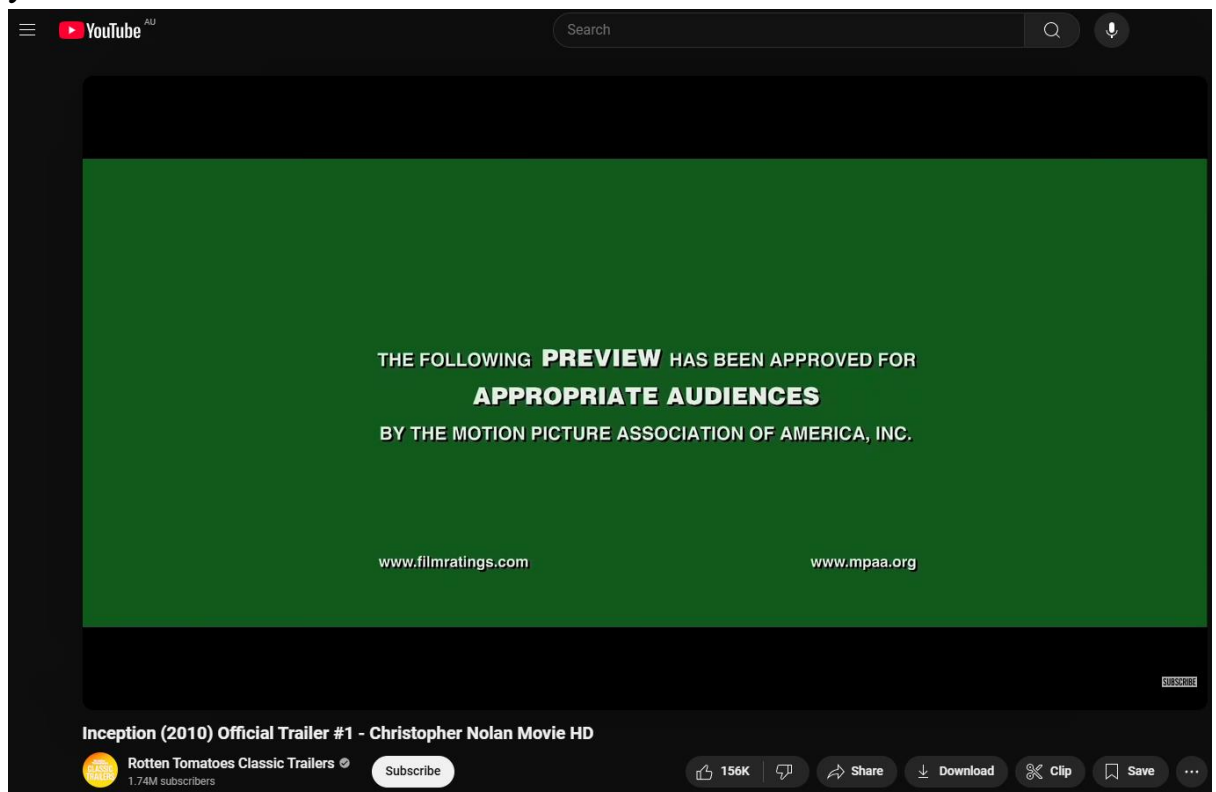
Step 2: Click on View Trailer below the movie you want to see the trailer.

NEF 3002 - Applied Project 2

Semester 2 Block 4 - Group 5



Step 3: The system will move you to youtube.com where you can see your movie trailer.

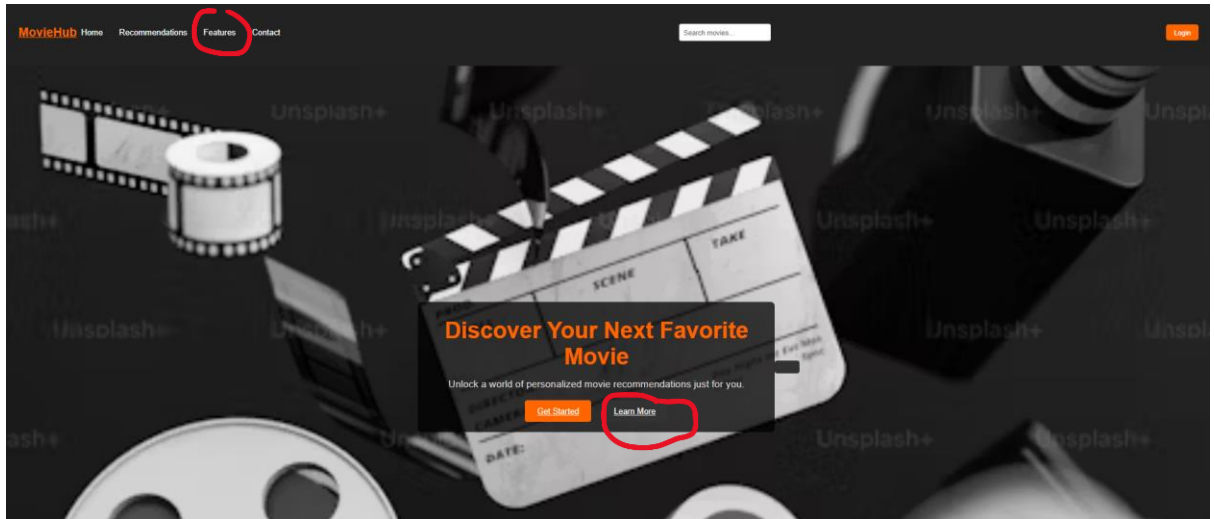


3.4 Features

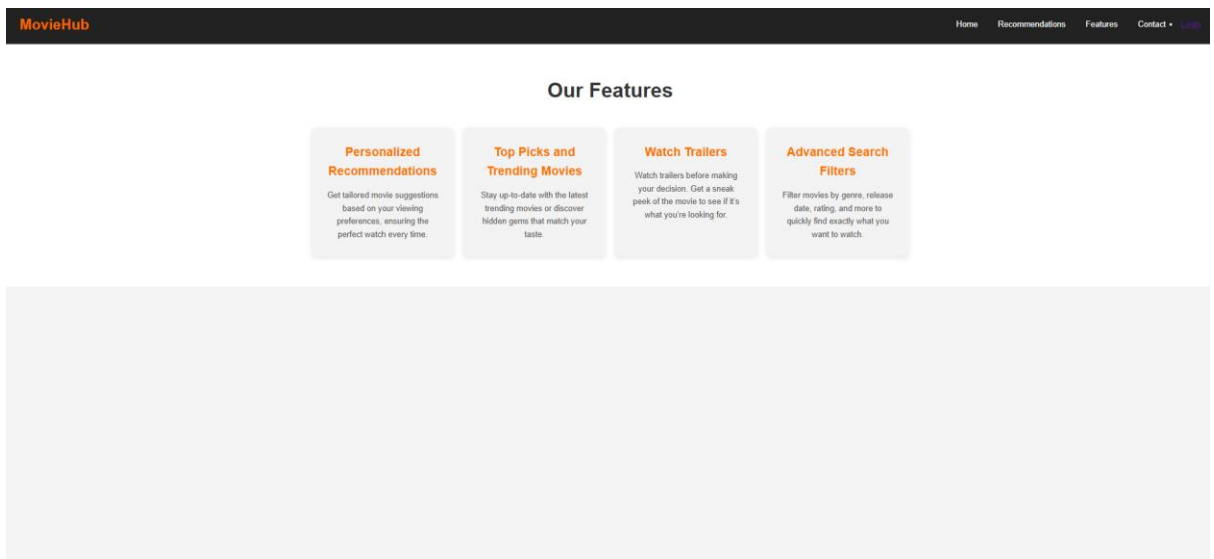
Step 1: press on the button Learn More at Home Screen or press on Features on header and footer of the website.

NEF 3002 - Applied Project 2

Semester 2 Block 4 - Group 5



Step 2: The system will redirect users to Features screen where we describe functions and features in our website.

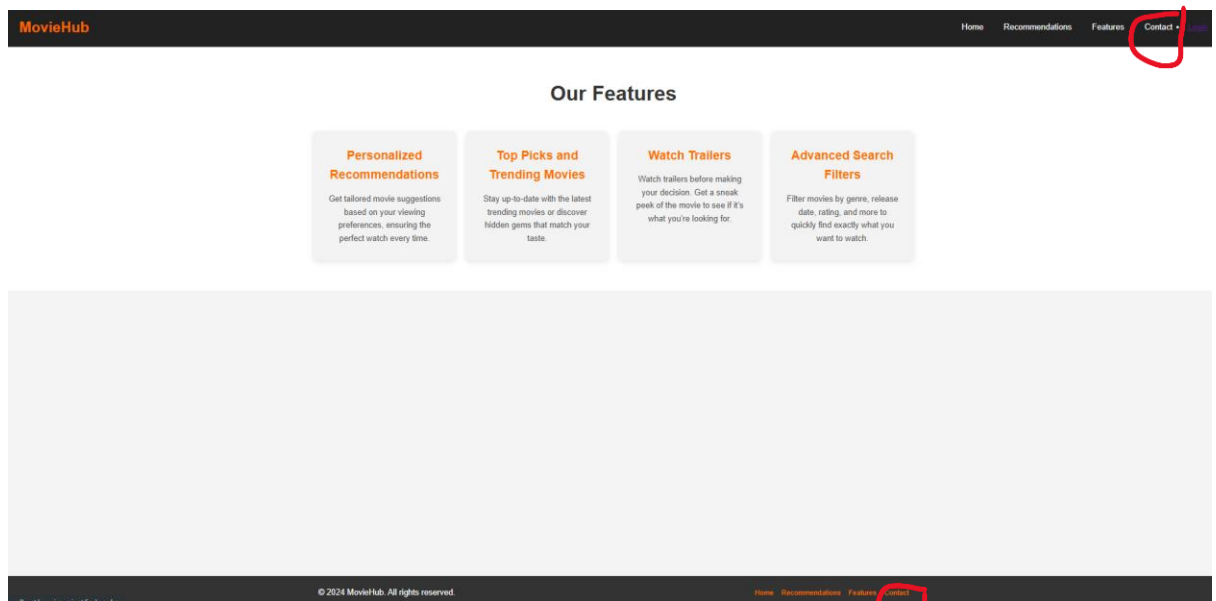


3.5 Contact

Step 1: Click on Contact on header or footer of the website.

NEF 3002 - Applied Project 2

Semester 2 Block 4 - Group 5



Step 2: Input your name, email address and message in the box and click on Send Message

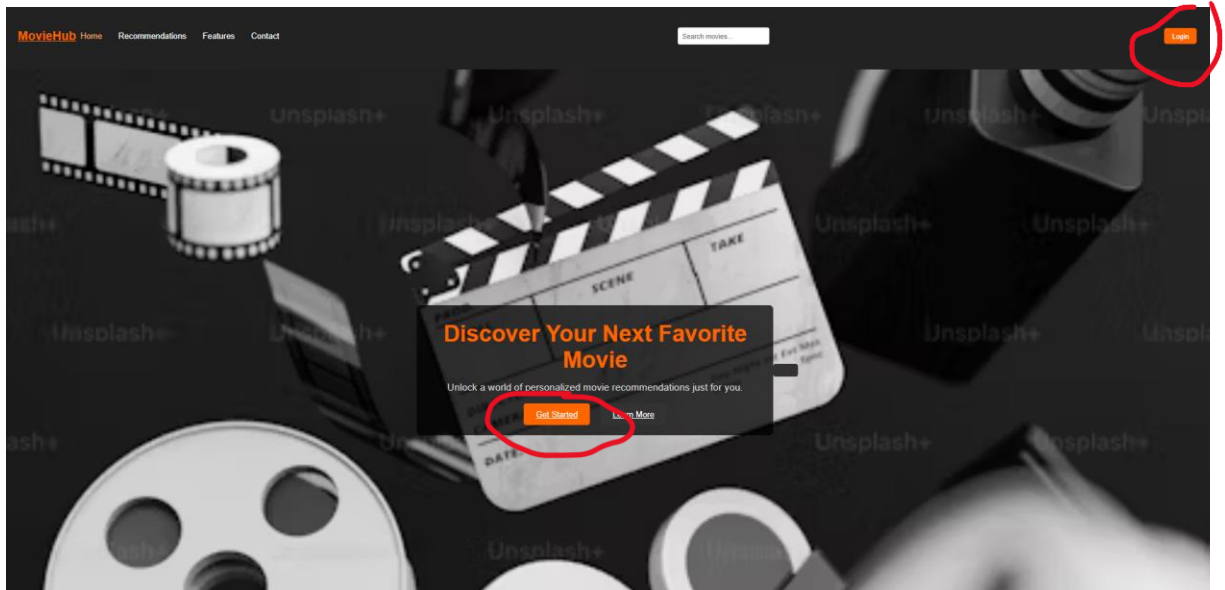
The screenshot shows the 'Contact Us' form on the MovieHub website. The form has a title 'Contact Us' and a subtitle 'Have questions or feedback? Get in touch with us!'. It contains three input fields: 'Name:', 'Email:', and 'Message:'. Below the 'Message:' field is a large orange button labeled 'Send Message', which is circled in red.

3.6 Survey – Recommendation Process

Step 1: There are two ways to access the Survey Screen. You can click on the Get Started button at Home Screen or you can press on the button login (sign in with your account and you will be redirected to the Survey Screen).

NEF 3002 - Applied Project 2

Semester 2 Block 4 - Group 5



Step 2: Click on the the answers that you want to choose in the survey

Movie Preferences Survey

Please select the Australian Film Classifications rating system that you prefer (multiple answers are allowed):

- ☐ G-Rated: General audience
- ☐ PG-Rated: requires the guidance of a parent or guardian
- ☐ M-Rated: have content such as violence and themes that require a mature outlook
- ☐ R18+-Rated: for a person 18 years old and over

Please choose any genre you are interested in (multiple answers are allowed):

- ☐ Action
- ☐ Comedy
- ☐ Drama
- ☐ Thriller
- ☐ Adventure
- ☐ Romance
- ☐ Crime
- ☐ Science Fiction
- ☐ Fantasy

How old would you like the movie to be?

- ☐ Does not matter
- ☐ Published in the last 3 years
- ☐ Published in the last 5 years
- ☐ Published in the last 10 years

Submit Survey

Step 3: click on the Submit survey button after you finish your survey

NEF 3002 - Applied Project 2

Semester 2 Block 4 - Group 5

Movie Preferences Survey

Please select the Australian Film Classifications rating system that you prefer (multiple answers are allowed):

- ☐ G-Rated: General audience
- ☒ PG-Rated: requires the guidance of a parent or guardian
- ☐ M-Rated: have content such as violence and themes that require a mature outlook
- ☐ R18+-Rated: for a person 18 years old and over

Please choose any genre you are interested in (multiple answers are allowed):

- ☒ Action
- ☐ Comedy
- ☐ Drama
- ☐ Thriller
- ☐ Adventure
- ☐ Romance
- ☐ Crime
- ☐ Science Fiction
- ☐ Fantasy

How old would you like the movie to be?

- ☒ Does not matter
- ☐ Published in the last 3 years
- ☐ Published in the last 5 years
- ☐ Published in the last 10 years

Submit Survey

Step 4: The system will recommend for you a movie with name, poster, summary, rating and year release. In case you don't like the movie that we suggest, you can click on the Get Another Suggestion button to receive different result.

NEF 3002 - Applied Project 2

Semester 2 Block 4 - Group 5

Movie Preferences Survey

Please select the Australian Film Classifications rating system that you prefer (multiple answers are allowed):

- ☐ G-Rated: General audience
- ☒ PG-Rated: require parental guidance
- ☐ M-Rated: have parental discretion
- ☐ R18+ - Rated: for 18 and over

Please choose any genres that you like:


- ☒ Action
- ☐ Comedy
- ☐ Drama
- ☐ Thriller
- ☐ Adventure
- ☐ Romance
- ☐ Crime
- ☐ Science Fiction
- ☐ Fantasy

How old would you be?

- ☒ Does not matter
- ☐ Published in the 1980s
- ☐ Published in the 1990s
- ☐ Published in the 2000s

[Submit Survey](#)

Avengers: Infinity War



The Avengers and their allies must be willing to sacrifice all in an attempt to defeat the powerful Thanos before his blitz of devastation and ruin puts an end to the universe.

Rating: 8.4

Year: 2018

[Get Another Suggestion](#)

NEF 3002 - Applied Project 2

Semester 2 Block 4 - Group 5

Movie Preferences Survey

Please select the Australian Film Classifications rating system that you prefer (multiple answers are allowed):

☐ G-Rated: General audience

☒ PG-Rated: requires parental guidance

☐ M-Rated: mature audiences only

☐ R18+-Rated: for restricted audiences only

Please choose any genres you like:

☒ Action

☐ Comedy

☐ Drama

☐ Thriller

☐ Adventure

☐ Romance

☐ Crime

☐ Science Fiction

☐ Fantasy

How old would you be?

☒ Does not matter

☐ Published in the 1950s

☐ Published in the 1960s

☐ Published in the 1970s

☐ Published in the 1980s


☐ Published in the 1990s

☐ Published in the 2000s

☐ Published in the 2010s

☐ Published in the 2020s

The Lord of the Rings: The Return of the King x



Gandalf and Aragorn lead the World of Men against Sauron's army to draw his gaze from Frodo and Sam as they approach Mount Doom with the One Ring.

Rating: 9.0

Year: 2003