

STOCK PREDICTIONS: *AS A CLASSIFICATION PROBLEM*

A deep dive into a trading
system simply known as:

'The Strat'

By: Jason Palumbo





GOAL

Build a classification model that can correctly predict if a stock will hit a predetermined target price based on a series of proprietary engineered features using a trading system known simply as The Strat



BACKGROUND



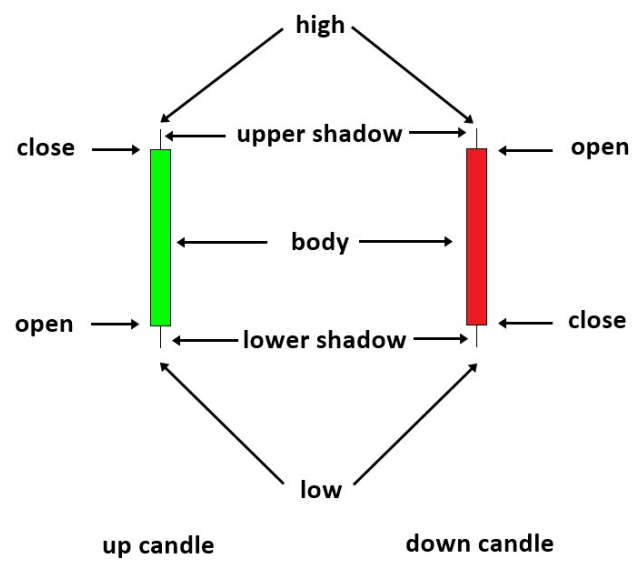
'The Strat'

twitter @RobInTheBlack


YouTube /SmithsInTheBlack



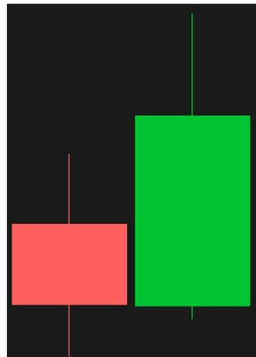
ANATOMY OF A CANDLESTICK



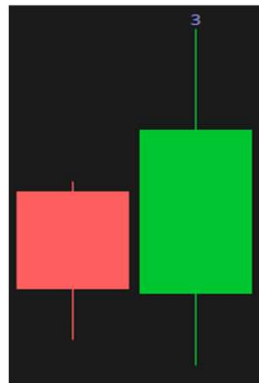
THE SCENARIOS



SCENARIO 1
"INSIDE BAR"



SCENARIO 2



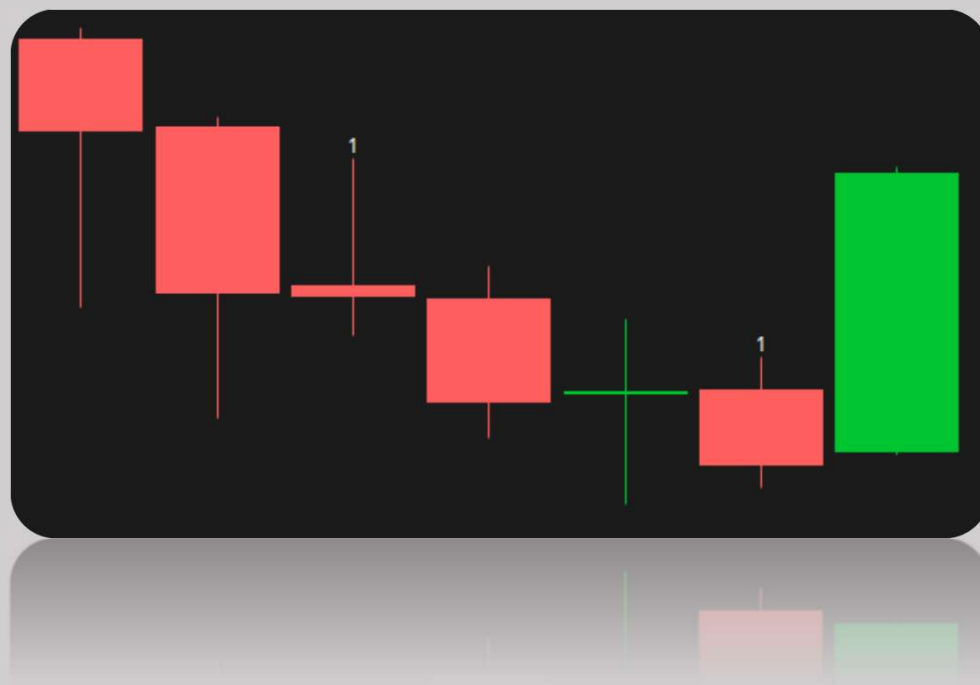
SCENARIO 3
"OUTSIDE BAR"

BROADENING FORMATION






AKA "PMG"



PIPELINE



ONE SQL DATABASE ROW = AN INSTANCE OF SUCCESS OR FAILURE

MODELS TRAINED

XG BOOST

Accuracy: .751 | ROC AUC: .727

RANDOM FOREST

Accuracy: .742 | ROC AUC: .732

SUPPORT VECTOR MACHINE

Accuracy: .738

LOGISTIC REGRESSION

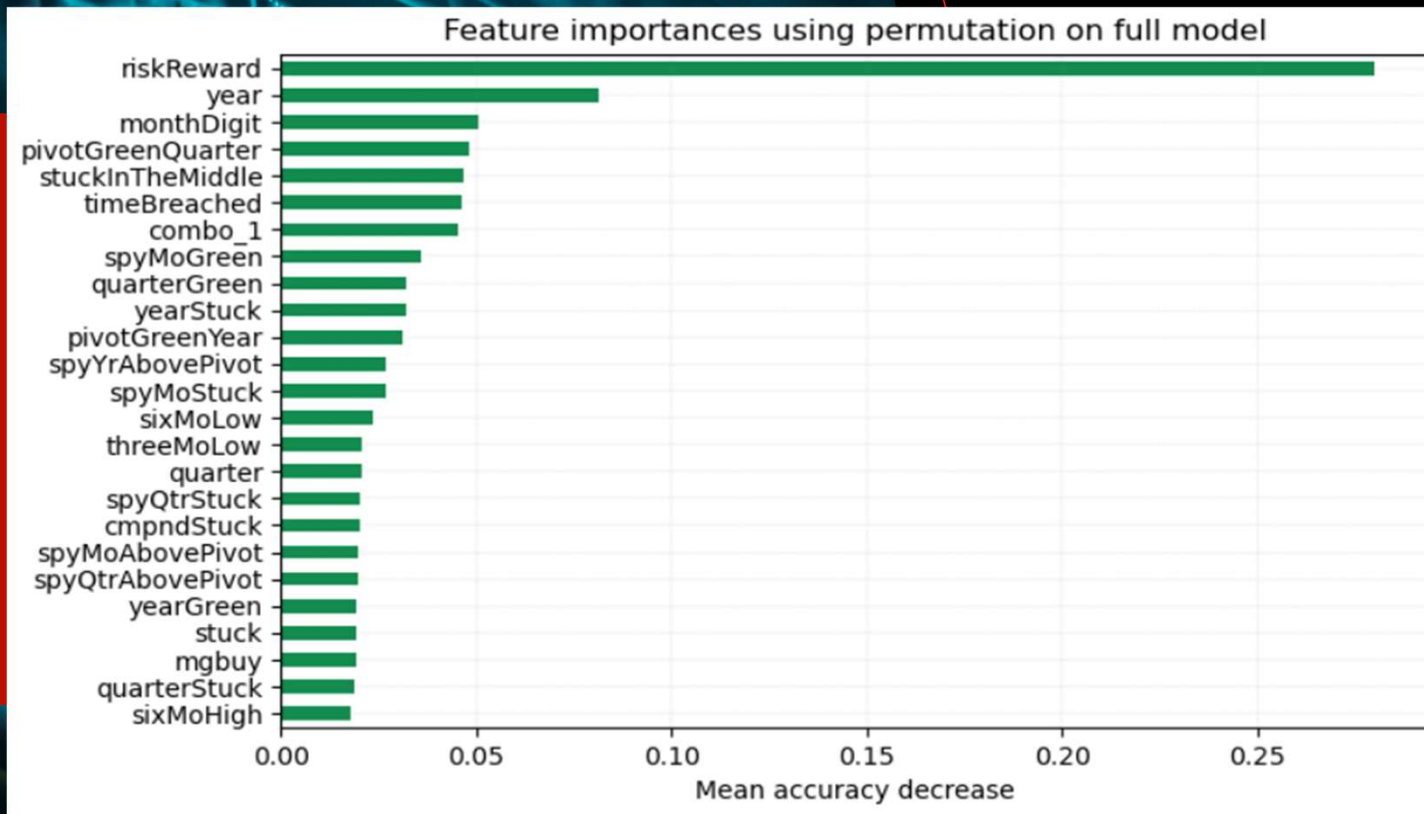
Accuracy: .732

GAUSSIAN NAÏVE BAYES

Accuracy: .629



FEATURE IMPORTANCE



A hand is pointing at a financial table on a desk. The table has columns for Ticker, Combo, Prediction, % Captured, Hit Target, and Money Made. The table is partially covered by a hand and a pen.

RESULTS

	TICKER	COMBO	PREDICTION	% CAPTURED	HIT TARGET	MONEY MADE
1	TGLS	1	.996	5.1%	1	\$255
2	HLIT	1	.996	6.35%	1	\$317.5
3	OCGN	1	.996	6.9%	1	\$345
4	TDUP	1	.994	7%	0	0
5	RUN	1	.994	12.7%	1	\$635

THIS MODEL PRODUCED A .80 ACCURACY ON THE NEW UNSEN DATA!


\$RUN

- INSIDE SETUP
- ONE BAR REV STRAT
- GREEN ON QUARTER



CONCLUSION & IMPACT

- MORE WORK TO BE DONE
 - FEATURE: RISK/REWARD
 - SEEMS COUNTERINTUITIVE
 - COMFORTABLE SELLERS BECOME PANICKED BUYERS
 - GROUDWORK HAS BEEN SET
 - SEEMS VIABLE IN THE WILD
-



FUTURE WORK

- BETTER FEATURE ENGINEERING
- PARALLEL COMPUTING
- RISK CONTROL



JASON PALUMBO
GITHUB: @GIASONEP

