



Blocks: verso il Site Editing e oltre! 🚀



@gigitux



@gigitux



@gigitux

Luigi Teschio

Senior Software Engineer @Automattic



Agenda

- Core Blocks
- Blocco Base
- Site Editor
- Iniziare con lo sviluppo di un blocco



I blocchi sono la base che usiamo per creare pagine sul Web moderno. Sono sezioni rettangolari che contengono una serie di features e funzioni. A volte vengono chiamati anche componenti o widget

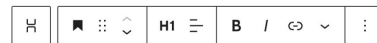
[Block Protocol](#)



Core Blocks

Core Blocks

- Testo
- Immagine



Say Hello to
Gutenberg,
the
WordPress
Editor

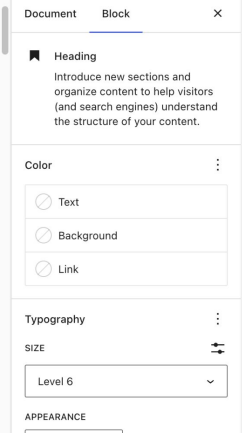
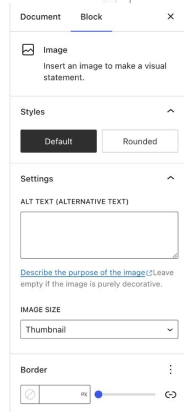


Photo by Jeff King on Unsplash



MOBA: Museum of Block Art



Birds

Made by Ana Segota using the following materials: Group block, Columns block, Image block, Spacer block, Heading block, Paragraph block.



Esempio di blocco base



Blocco base - Editor



Ciao WordCamp Italia!

Hello World, step 1 (from the editor).





Blocco base - Frontend

guttenberg-examples

Sample Page

Ciao WordCamp Italia!

Hello World, step 1 (from the frontend).

October 10, 2022 admin Uncategorized



Blocco base - block.json

```
{  
  "$schema": "https://json.schemastore.org/block.json",  
  "apiVersion": 2,  
  "name": "gutenberg-examples/example-01-basic-esnext",  
  "title": "Example: Basic (ESNext)",  
  "textdomain": "gutenberg-examples",  
  "icon": "universal-access-alt",  
  "category": "layout",  
  "example": {},  
  "editorScript": "file:./index.js"  
}
```



Blocco base - index.php

```
function gutenber_examples_01_esnext_register_block() {  
    register_block_type( __DIR__ );  
}  
add_action( 'init', 'gutenber_examples_01_esnext_register_block' );
```



Blocco base - index.js

```
export const blockStyle = {
  backgroundColor: '#900',
  color: 'fff',
  padding: '20px',
};

registerBlockType(name, {
  edit: () => {
    const blockProps = useBlockProps({ style: blockStyle });
    return (
      <div {...blockProps}>Hello World, step 1 (from the editor)</div>
    );
  },
  save: () => {
    const blockProps = useBlockProps.save({ style: blockStyle });
    return (
      <div {...blockProps}>Hello World, step 1 (from the frontend)</div>
    );
  },
});
```



Blocco base - database

→ T ←		▼ ID	post_author	post_date	post_date_gmt	post_content	post_title	post_excerpt	post_status
<input type="checkbox"/>	Edit Copy Delete	8	1	2022-10-10 20:26:21	2022-10-10 20:26:21	<!-- wp:gutenberg-examples/example-01-basic --><p style="background-color:#900;color:#fff;padding:20px" class="wp-block-gutenberg-examples-example-01-basic">Hello World, step 1 (from the frontend).</p><!-- /wp:gutenberg-examples/example-01-basic -->	Ciao WordCamp Italia!		publish



“WordPress is software designed for everyone, emphasizing accessibility, performance, security, and ease of use.”

- [WordPress motto](#)



70%

delle nuove applicazioni saranno sviluppate con no-code tool nel 2050

[Zapier Report](#)



Site Editor

La modalità di modifica completa del sito (o “SE”) consiste in una raccolta di funzionalità intercorrelate che sblocca la possibilità di modificare l’intero sito usando i blocchi. Questa opzione ti consente di sfruttare l’esperienza familiare e flessibile dell’editor a blocchi in più punti.

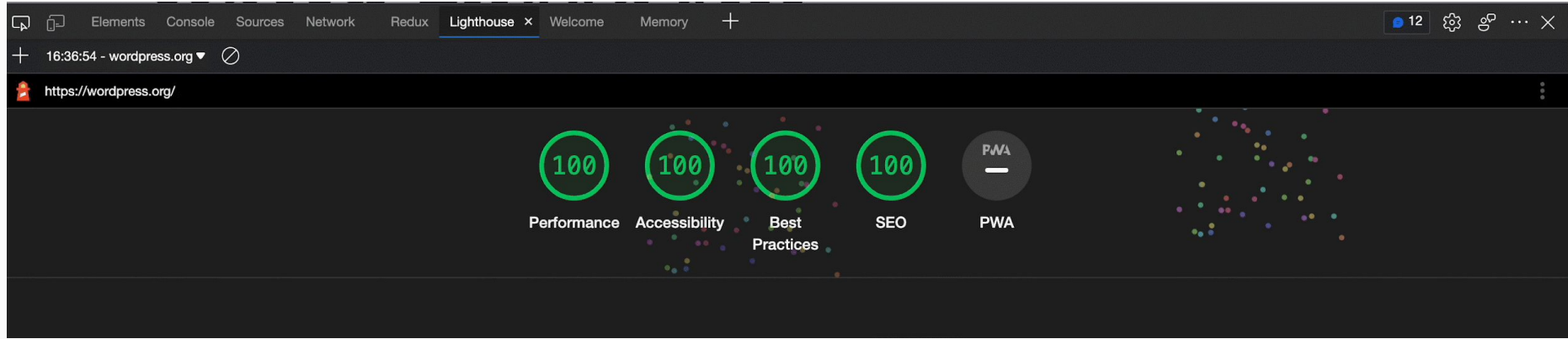


Site Editor

- 🖐️ Page Builder
- ✨ UI/UX coerente
- 💪 Soluzioni custom



















Templates

Add New

Single Post Displays a single post.	 Wabi
404 Displays when no content is found.	 Wabi
Blank	 Wabi
Search Displays search results.	 Wabi
Index Displays posts.	 Wabi
Page Displays a single page.	 Wabi
Archive Displays post categories, tags, and other archives.	 Wabi
Products by Tag Displays products filtered by a tag.	 WooCommerce
Products by Category Displays products filtered by a category.	 WooCommerce
Single Product Displays a single product.	 WooCommerce
Product Search Results Displays search results for your store.	 WooCommerce
Product Catalog Displays your products.	 WooCommerce

WordPress demo

\$0.00 

[Cart](#) [Checkout](#) [My account](#) [Sample Page](#) [Shop](#)



Latest 



WordPress Pennant

\$11.05

SSSSS

Buy on the WordPress
swag store!



Logo Collection

\$18.00 — \$45.00

[View products](#)



Beanie with Logo

~~\$20.00~~ \$18.00

[Add to cart](#)



T-Shirt with Logo

\$18.00

[Add to cart](#)

← 1 2 3 4 5 →

Order by **Most recent** 



WordPress Pennant

SSSSS

admin

| September 21, 2022

This is one of the best product
that I bought

- [Clothing](#) (14)
 - [Accessories](#) (5)
 - [Hoodies](#) (3)
 - [Tshirts](#) (5)
- [Decor](#) (1)
- [Music](#) (2)



Creare un blocco

```
npx @wordpress/create-block —wp-env
```








<https://developer.wordpress.org/plugins/wordpress-org/block-specific-plugin-guidelines/>

<https://wordpress.org/plugins/developers/block-plugin-validator/>

<https://wordpress.org/plugins/developers/add/>





Grazie!

WP Slack: gigitux

GitHub: gigitux

Email: gigitux@gmail.com

Gutenberg Repo: <https://github.com/WordPress/gutenberg>

WordPress Slack: <https://make.wordpress.org/chat/> #fse-outreach-experiment

WooCommerce Slack: <https://woocommerce.com/community-slack/> #developers