
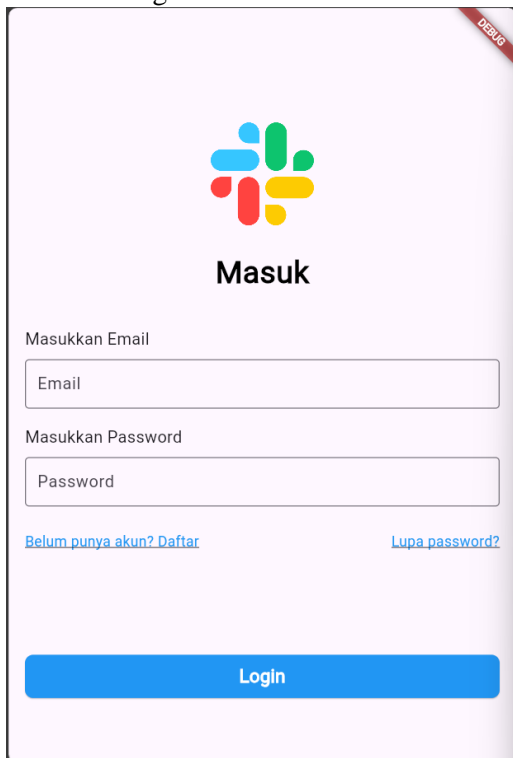


Screenshot saya ambil melalui Edge dikarenakan emulator error dan saat connect devices juga error

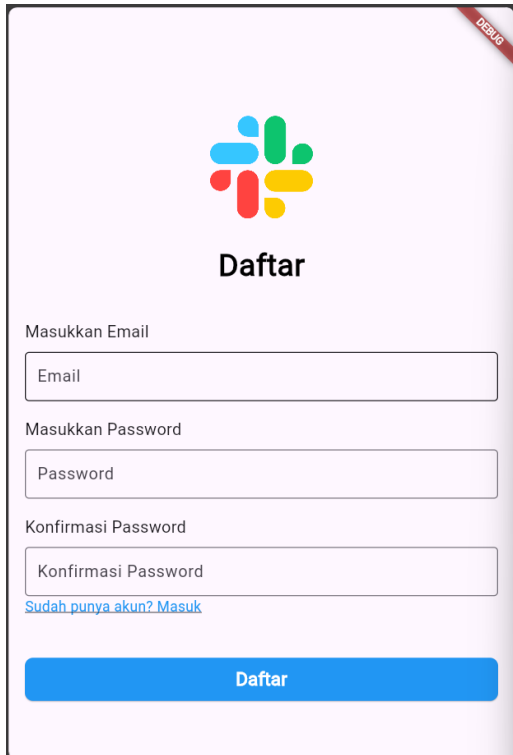
1. Splash Screen



2. Halaman Login

A screenshot of a mobile application's login page. The page has a light pink background. At the top center is the same colorful logo as in the splash screen. Below the logo is the word "Masuk" in bold black text. Underneath "Masuk" are two input fields: "Masukkan Email" and "Masukkan Password". Below these fields are two links: "Belum punya akun? Daftar" and "Lupa password?". At the bottom of the page is a blue button with the text "Login". A small red banner with the word "Debug" is visible in the top right corner.

3. Halaman Register



Daftar

Masukkan Email

Masukkan Password

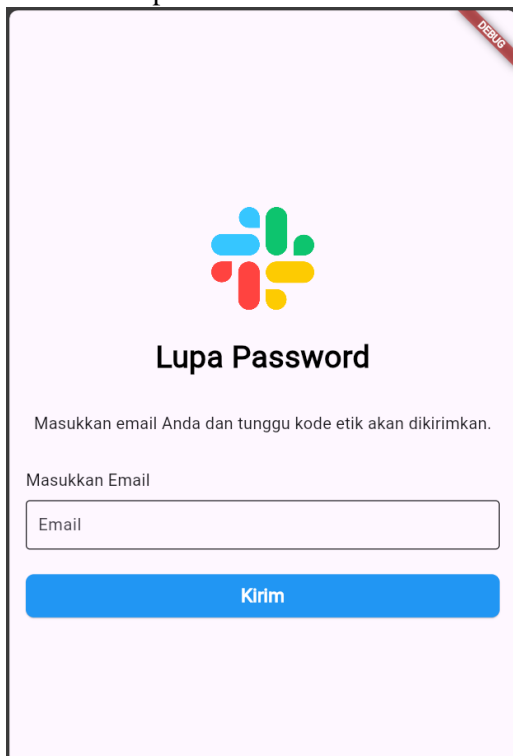
Konfirmasi Password

[Sudah punya akun? Masuk](#)

Daftar

The image shows a registration screen with a light pink background. At the top right, there is a red diagonal banner with the word 'Daftar' in white. In the center, there is a logo consisting of five colored circles (blue, green, red, yellow, and orange) arranged in a cross-like pattern. Below the logo, the word 'Daftar' is written in bold black text. Underneath, there are three input fields: 'Masukkan Email' with a placeholder 'Email', 'Masukkan Password' with a placeholder 'Password', and 'Konfirmasi Password' with a placeholder 'Konfirmasi Password'. Below these fields is a blue link that says 'Sudah punya akun? Masuk'. At the bottom, there is a blue button with the word 'Daftar' in white text.

4. Halaman Lupa sandi



Lupa Password

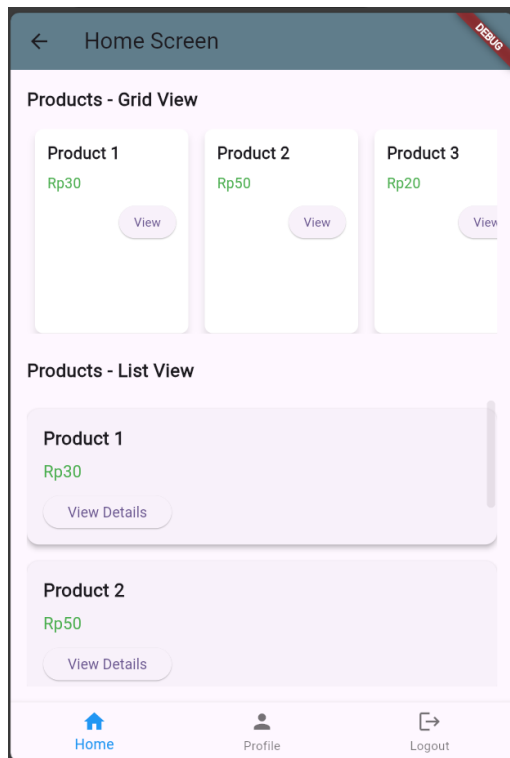
Masukkan email Anda dan tunggu kode etik akan dikirimkan.

Masukkan Email

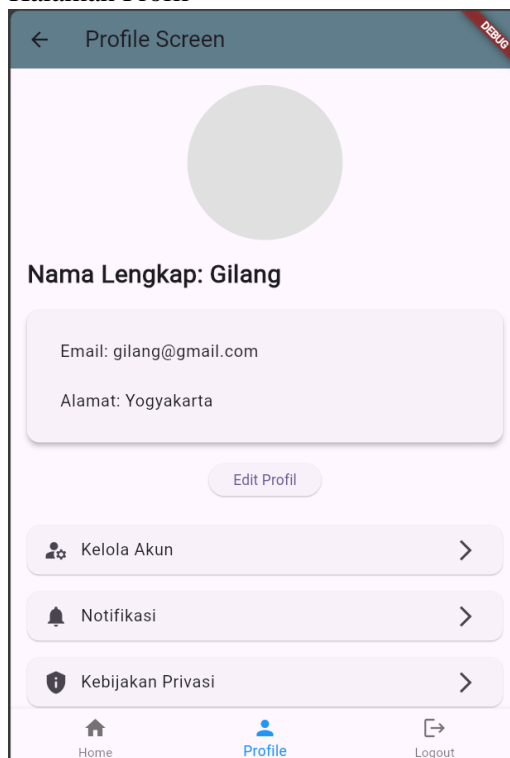
Kirim

The image shows a 'Forgot Password' screen with a light pink background. At the top right, there is a red diagonal banner with the word 'Daftar' in white. In the center, there is a logo consisting of five colored circles (blue, green, red, yellow, and orange) arranged in a cross-like pattern. Below the logo, the words 'Lupa Password' are written in bold black text. Underneath, there is a line of text that says 'Masukkan email Anda dan tunggu kode etik akan dikirimkan.' Below this text is a label 'Masukkan Email' followed by an input field with a placeholder 'Email'. At the bottom, there is a blue button with the word 'Kirim' in white text.

5. Home



6. Halaman Profil



7. Halaman Ubah Profil

←

Kelola Akun

DEBUG

Gilang

Universitas Teknologi Yogyakarta

Email

Nama

No Telp

Alamat

Ubah Profil