



# COVID 19 REPORT

TOTAL TESTS

241M

TOTAL CASES

16M

ACTIVE CASES

6M

RECOVERED

9M

TOTAL DEATHS

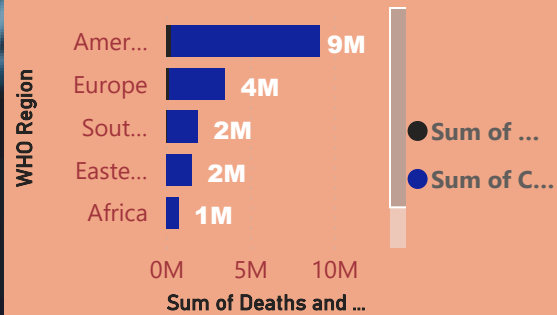
654K

WHO REGION,  
CONTINENT,  
COUNTRY

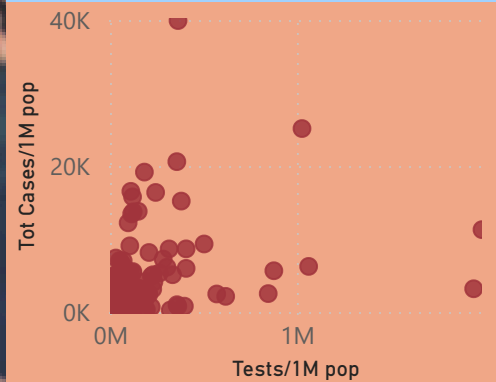
WHO Region, Continent, Countr...

All

## COVID ACROSS WHO REGION



## TESTS VS CASES



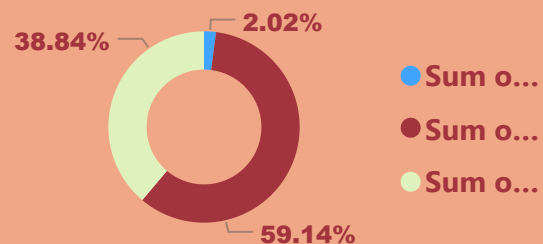
## COVID ACROSS WORLD



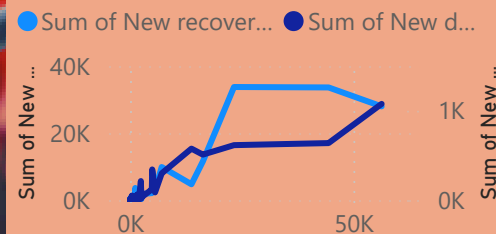
## DATE HIERARCHY

- 2020
- Qtr 1
- Qtr 2
- Qtr 3
- Qtr 4

## DISTRIBUTION OF CASES, RECOVER AND DEATH



## TREND OF NEW CASES, RECOVER AND DEATH



## COVID ACROSS COUNTRY

Country/Region	Population	TotalTests	TotalCases	TotalDeaths
Afghanistan	39009447	90396	36896	654
Albania	2877470	38997	6016	120
Andorra	77278	3750	944	15
Angola	32956300	64747	1483	25
Antigua and Barbuda	98010	1500	92	1
Argentina	45236884	794544	228195	13000
Armenia	2963811	171600	39819	1000
Australia	25528864	4631419	19890	1000



→ NEXT



# COVID 19 REPORT

**MORTALITY  
RATE**

**3.97**

**RECOVERED %**

**34.3**

**DEATH IN 100  
CASES**

**4.86**

**DEATH IN 100  
RECOVERED**

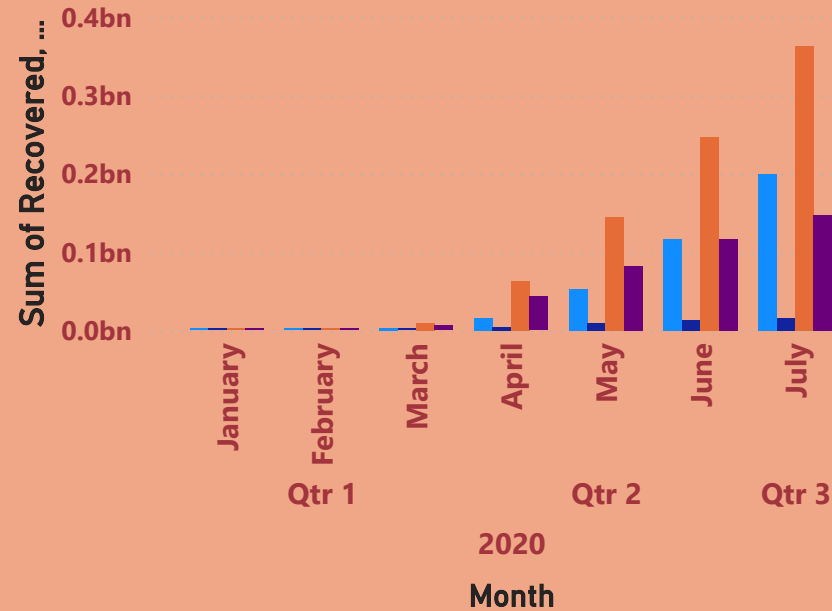
**22.1**

**CASE RATE IN %**

**0.3129**

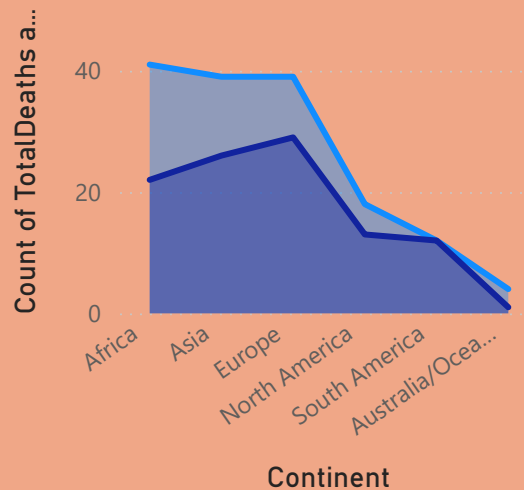
## CASE GROWTH OVER MONTH

● Sum of Recover... ● Sum of Deaths ● Sum of Conf... ● Sum of Acti...



## CRITICAL VS DEATH CASES OVER CONTINENT

● Count of TotalDeaths ● Count of Seriou...



## WHO REGION, CONTINENT, COUNTRY

- ⊕ (Blank)
- ⊕ Africa
- ⊕ Americas
- ⊕ EasternMediterranean
- ⊕ Europe
- ⊕ South-EastAsia
- ⊕ WesternPacific

## DATE HIERARCHY

- ^ 2020
- ∨ Qtr 1
- ^ Qtr 2
- ∨ April
- ∨ May
- ∨ June
- ∨ Qtr 3
- ∨ Qtr 4

← **BACK**