

Sales Report

Selecione a data:

01/09/2013

01/12/2014

Limpar

118,73 Mi

Soma de Sales

1,13 Mi

Soma de Units Sold

9,21 Mi

Soma de Discounts

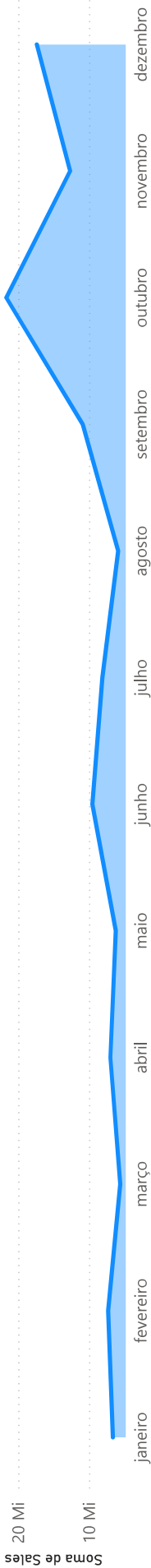
16,89 Mi

Soma de Profit

101,83 Mi

Soma de COGS

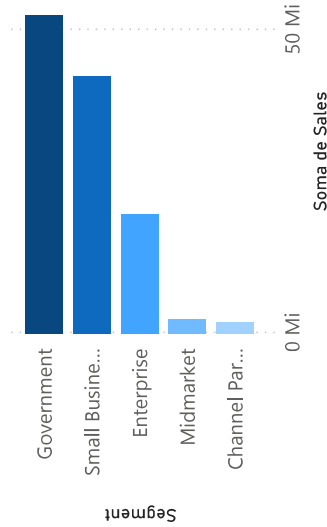
Soma de Sales por Mês



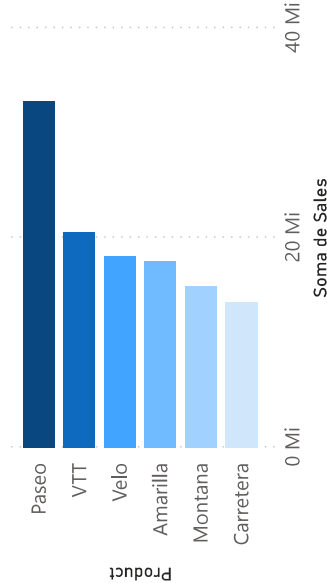
Soma de Sales por Segment 1

Rosca

Barra




Soma de Sales por Product



Soma de Sales por Country 2

Map

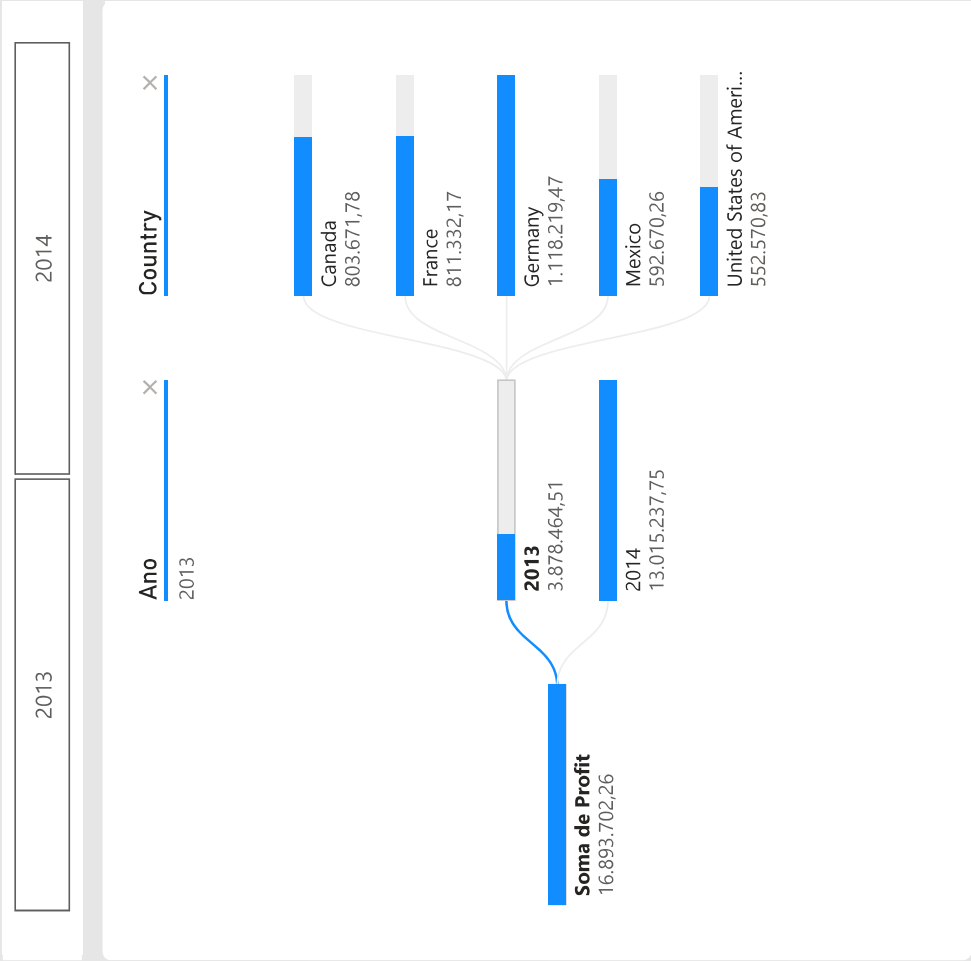
TreeM...



Formação Power BI Analyst

Desafio de Projeto da Dio

Report de lucro Detalhado



Soma de Profit

4 Mi

2 Mi

0 Mi

Product

Soma de Profit por Trimestre

20 Mi

15 Mi

10 Mi

5 Mi

0 Mi

Date Trimestre

Soma de Profit por Segment

Government

Small Business

