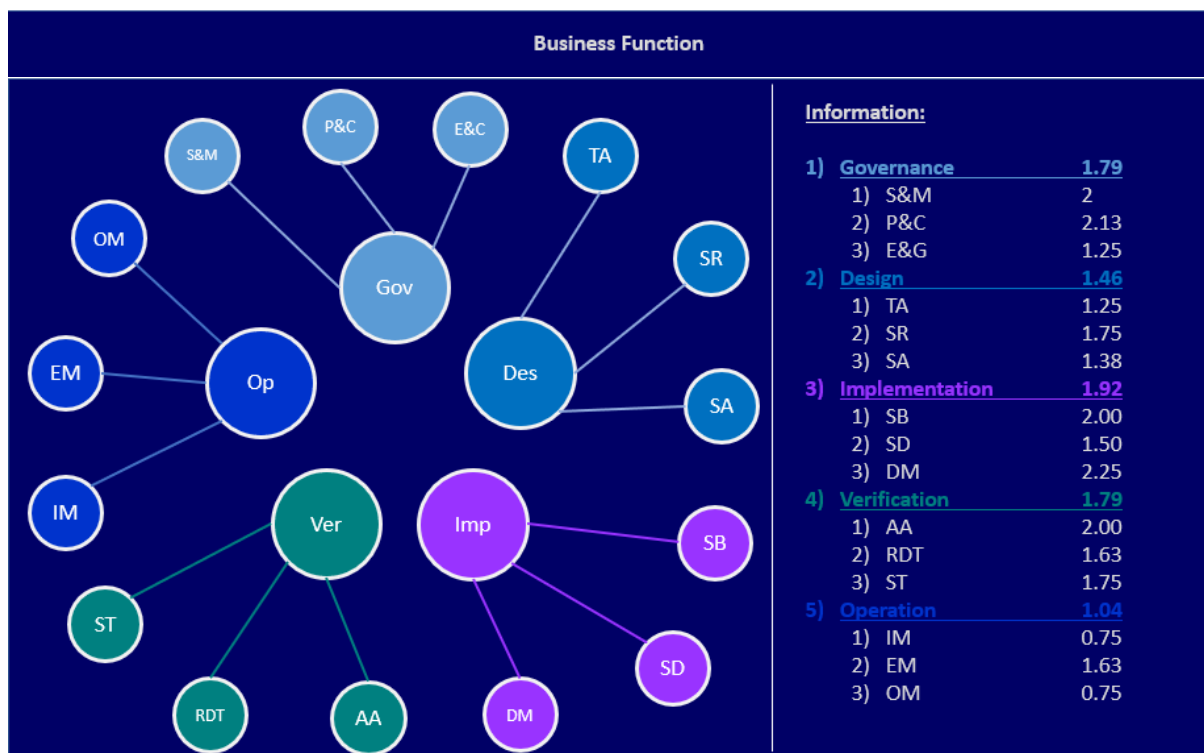


1st Chart – Business Function

Chart Type -Force Directed Tree

Business Functions:

- 1) Governance,
- 2) Design,
- 3) Implementation,
- 4) Verification
- 5) Operations



Calculation for GOVERNANCE:

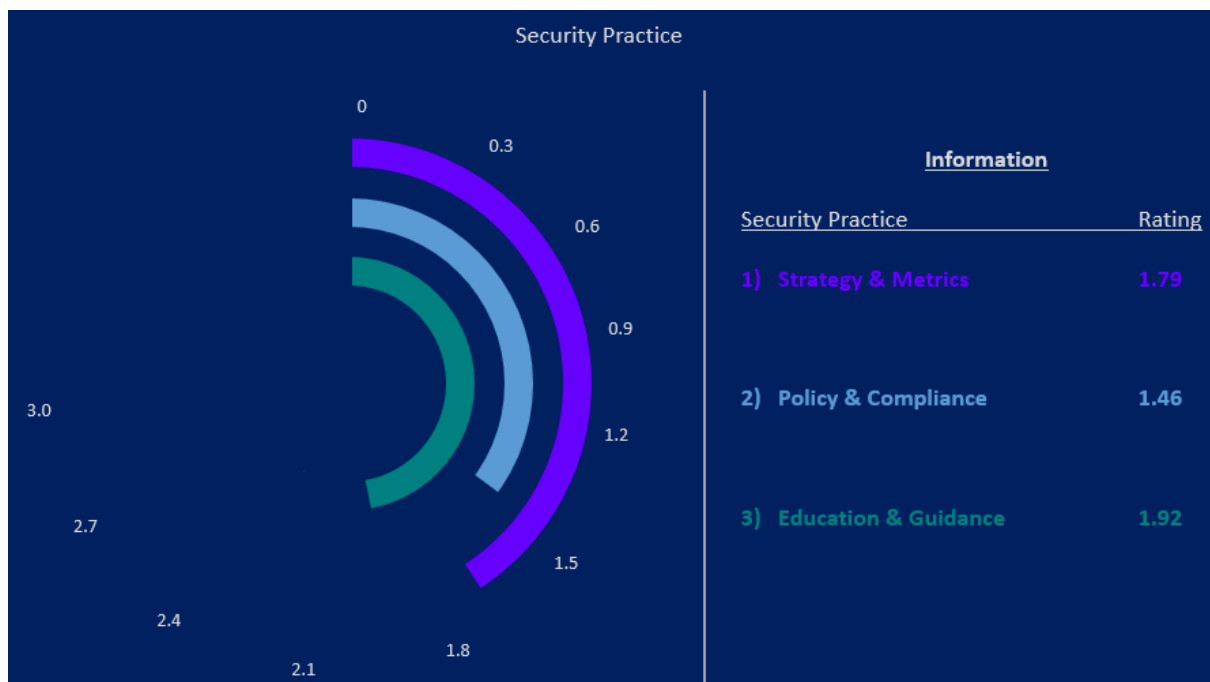
Security Practice		Score
Strategy & Metrics	-	2
Policy & Compliance	-	2.13
Education & Guidance	-	1.25
TOTAL		5.38
Average	-	5.38/ 3 = 1.79
Governance	-	1.7933 = 1.79 (Round off to 2 decimal point)

2nd Chart – Security Practice

Chart Type – Solid Gauge

Security Practice:

- 1) Strategy & Metrics,
- 2) Policy & Compliance
- 3) Education & Guidance

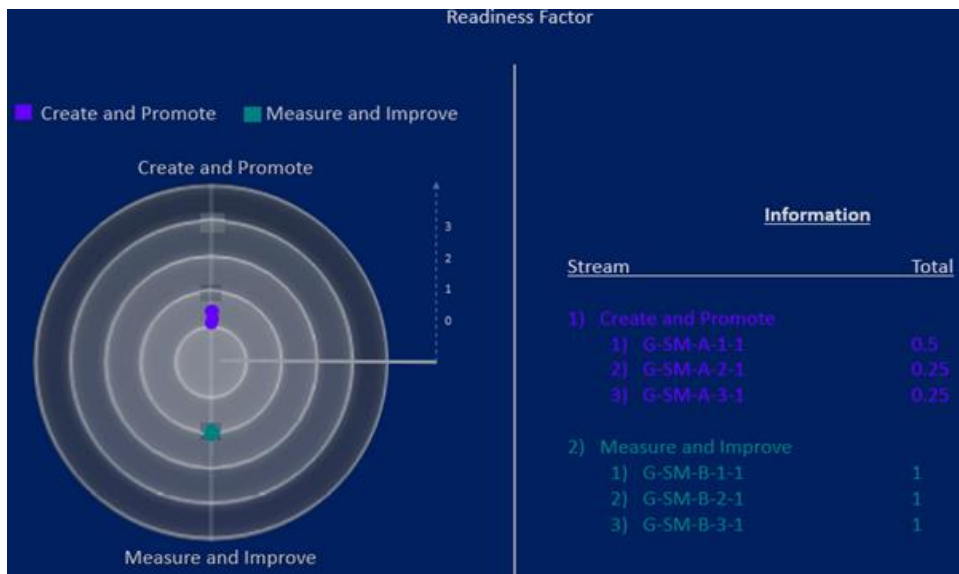


3rd Chart – Readiness Factor

Chart Type – Radial Line Graph

Legends:

- 1) Create and Promote
- 2) Measure and Improve



4th Chart – Maturity Level

Chart Type – Duration on value axis chart



x axis – Month (Last three month)

y axis – Maturity Score (0, 0.25, 0.5, 1, 1.25, 1.5, 2, 2.25, 2.5, 3)rating