

keep track of how projects are doing to measure current perf..

Showing the performance of the projects over time

For external stakeholders, show projects details.



Monitoring Projects System -- (Project History for 2017-2018)

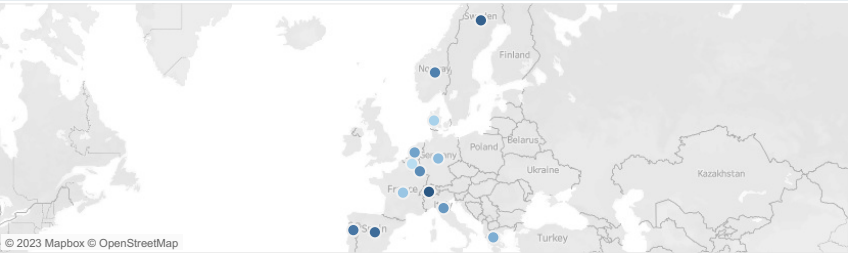
Total # of Countries

13

Total # of Projects

26

Identification



© 2023 Mapbox © OpenStreetMap

Projects

Region	Country	Type	Project Type	Phase	Year of Start Date	Planned Cost	Actual Cost
Western Europe	Belgium	Affiliate	IT - CRM Implementation	Deployment	2017	£0.00	£
				Development	2017	£21,000.00	£22,47
				Initiation	2017	£700.00	£74
				Post-deployment	2017	£2,800.00	£2,99
				Preparation	2017	£16,100.00	£17,22
				Testing	2017	£5,600.00	£5,99
				Marketing - Phase 1 - Planning	2017	£100,000.00	£119,00
				Launch of new product Phase 2 - Initiation	2017	£200,000.00	£238,00
				Phase 3 - Implementation	2017	£300,000.00	£357,00
				Phase 4 - Manufacturing	2017	£900,000.00	£1,071,00

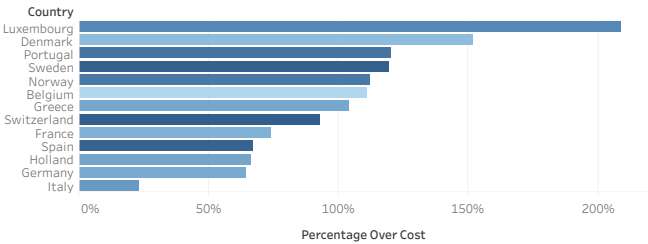
Region

- ☐ Asia Pacific
- ☐ Central/Eastern Eur...
- ☐ North and Latin Ame...
- ☒ Western Europe

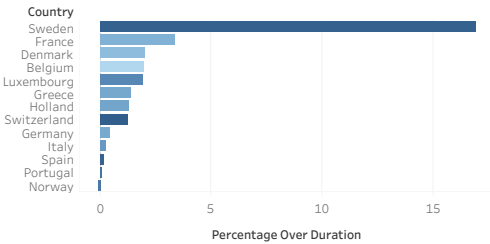
Country

- ☒ Albania
- ☒ Belarus
- ☒ Belgium
- ☒ Benin
- ☒ Brazil
- ☒ Burkina Faso
- ☒ Canada
- ☒ China
- ☒ Colombia
- ☒ Cote d'Ivoire

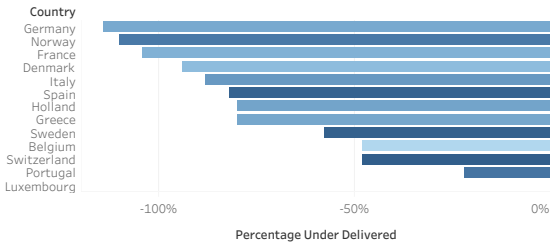
Countries Over Cost



Countries Over Duration



Countries Under Delivering



% Over Cost  
From 0

% Over Duration  
From -0.010033833

% Under Delivered  
To 0

keep track of how projects are doing to measure current perf..

Showing the performance of the projects over time

For external stakeholders, show projects details.

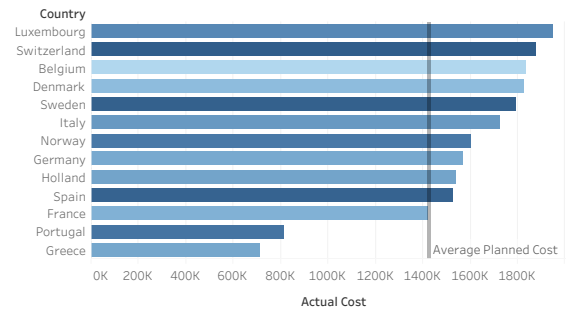
## Percentage Over Cost by Time



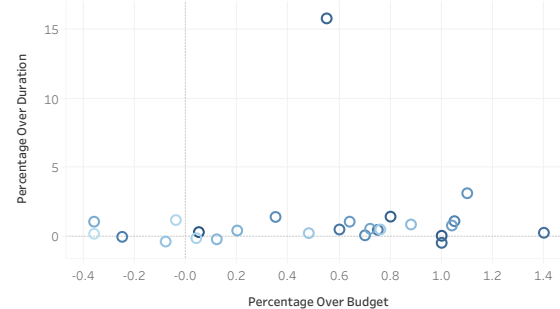
Region	
<input type="checkbox"/>	Asia Pacific
<input type="checkbox"/>	Central/Eastern Eur..
<input type="checkbox"/>	North and Latin Ame..
<input checked="" type="checkbox"/>	Western Europe

Country (CountryProfile)	
<input checked="" type="checkbox"/>	Albania
<input checked="" type="checkbox"/>	Belarus
<input checked="" type="checkbox"/>	Belgium
<input checked="" type="checkbox"/>	Benin
<input checked="" type="checkbox"/>	Brazil
<input checked="" type="checkbox"/>	Burkina Faso
<input checked="" type="checkbox"/>	Canada
<input checked="" type="checkbox"/>	China
<input checked="" type="checkbox"/>	Colombia
<input checked="" type="checkbox"/>	Cote d'Ivoire
<input checked="" type="checkbox"/>	Croatia
<input checked="" type="checkbox"/>	Czech Republic
<input checked="" type="checkbox"/>	Denmark
<input checked="" type="checkbox"/>	Ecuador
<input checked="" type="checkbox"/>	Egypt
<input checked="" type="checkbox"/>	Estonia
<input checked="" type="checkbox"/>	France
<input checked="" type="checkbox"/>	Gabon
<input checked="" type="checkbox"/>	Gambia
<input checked="" type="checkbox"/>	Germany
<input checked="" type="checkbox"/>	Greece
<input checked="" type="checkbox"/>	Holland
<input checked="" type="checkbox"/>	Hungary
<input checked="" type="checkbox"/>	Indonesia
<input checked="" type="checkbox"/>	Israel
<input checked="" type="checkbox"/>	Italy
<input checked="" type="checkbox"/>	Japan
<input checked="" type="checkbox"/>	Jordan
<input checked="" type="checkbox"/>	La Reunion
<input checked="" type="checkbox"/>	Lebanon

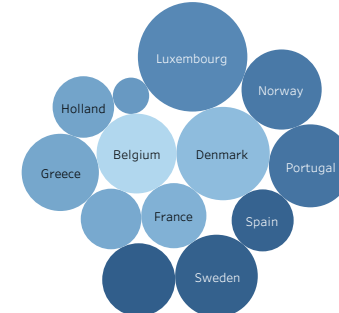
## Planned vs Actual Cost



## Cost vs Duration Overrun by Project



## Cost vs Duration Overrun by Countries



keep track of how projects are doing to measure current perf..

Showing the performance of the projects over time

For external stakeholders, show projects details.

