

Filter by City

city

All

May 22

Jun 22

Jul 22

Week Number

W 19

W 20

W 21

W 22

W 23

W 24

W 25

W 26

W 27

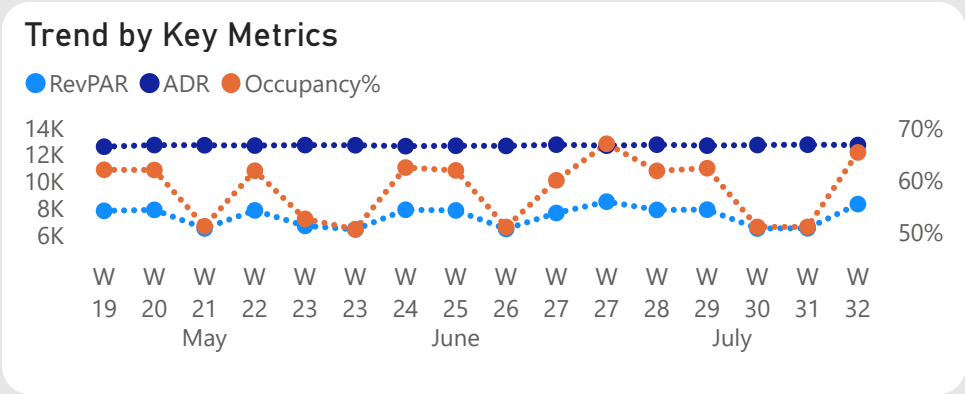
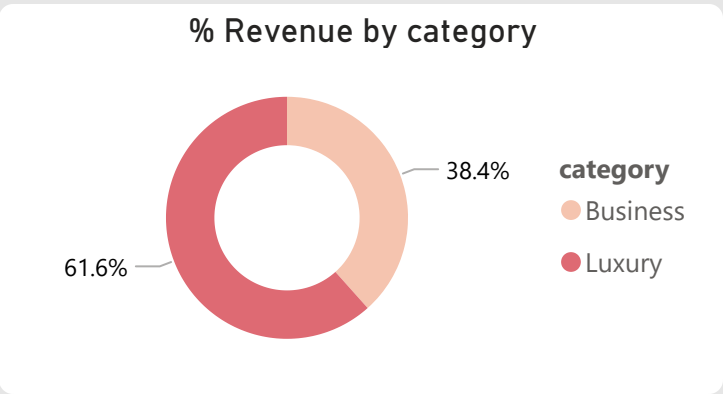
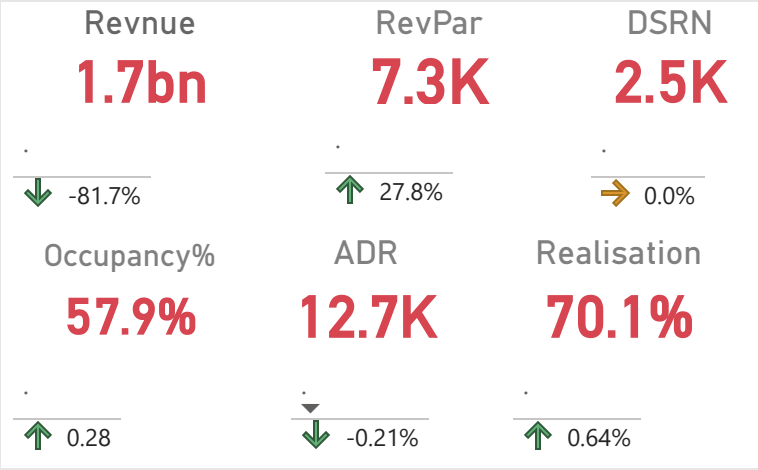
W 28

W 29

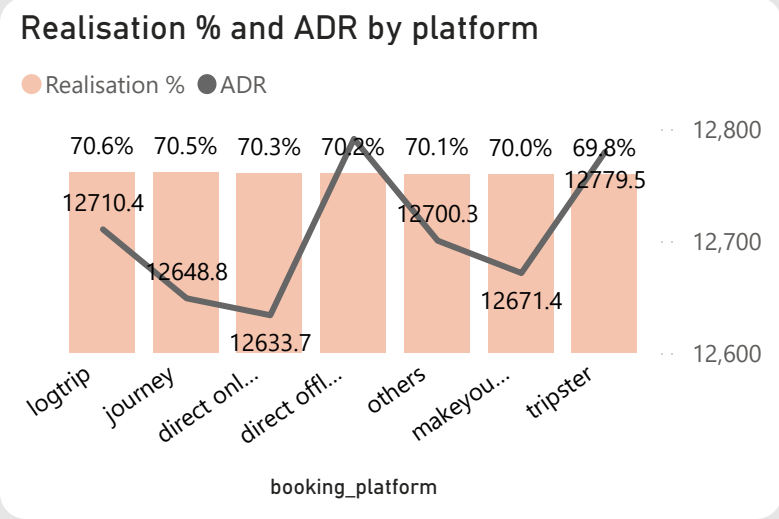
W 30

W 31

W 32

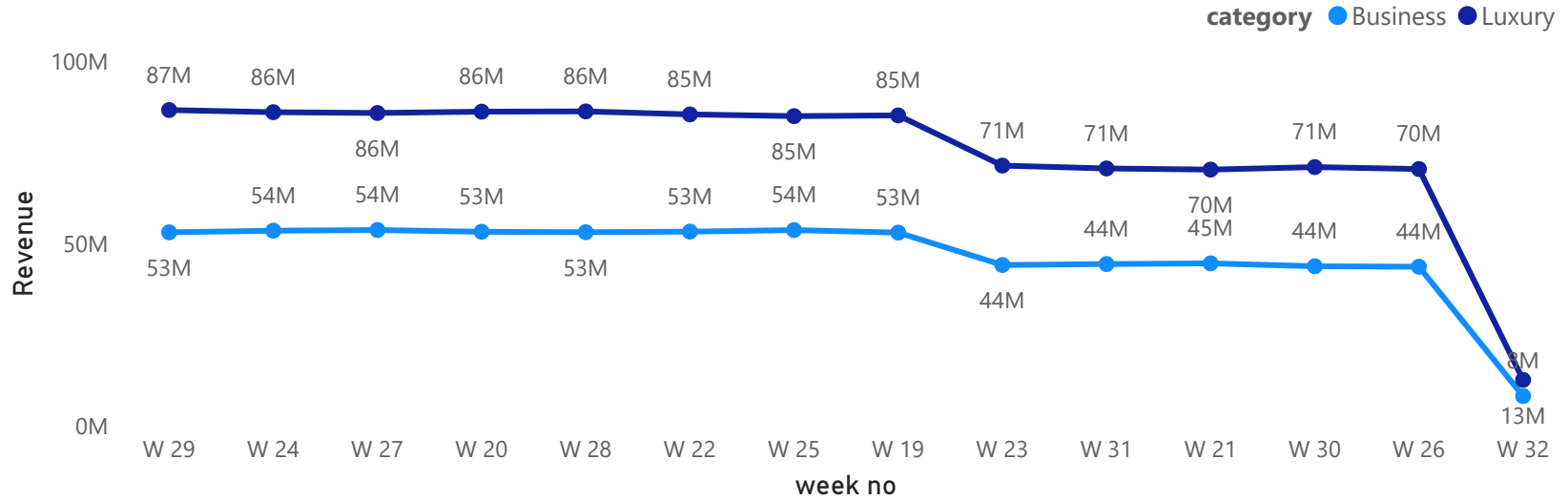


date_type	RevPAR	Occupancy%	ADR	Realisation %
Weekday	7,101.15	55.99%	12,683.18	69.95%
Weekend	7,971.63	62.64%	12,725.49	70.59%
Total	7,347.15	57.87%	12,696.12	70.15%



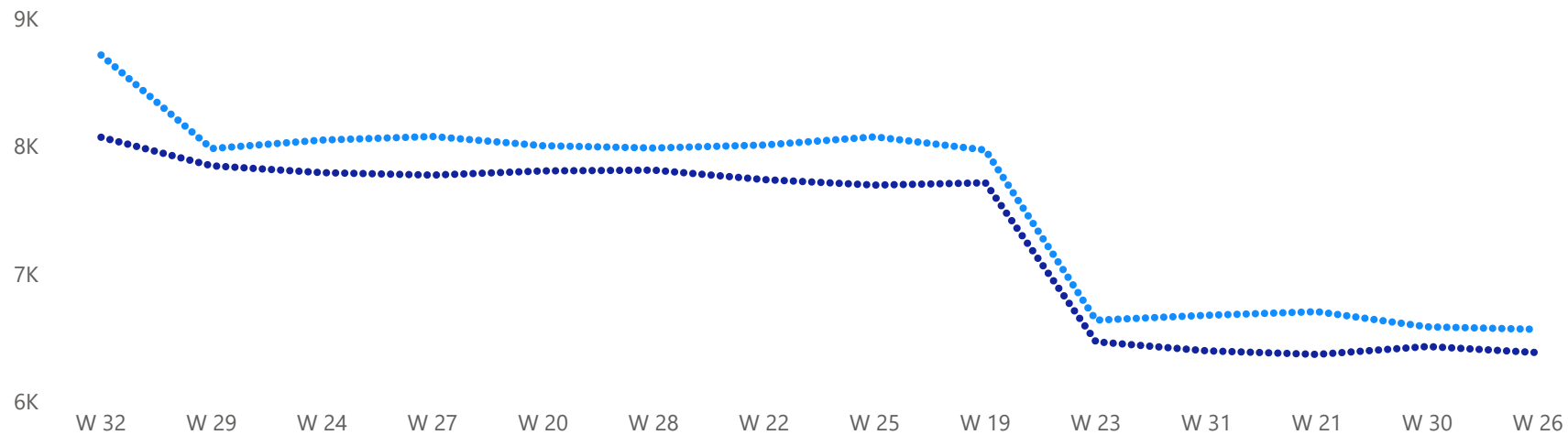
property_id	property_name	city	Revenue	RevPAR	Occupancy%	ADR	DSRN	DBRN	DURN	Realisation %	Cancellation %	Ave
19558	Atliq Grands	Bangalore	54M	5,536	44.4%	12,467	107	48	33	70.0%	24.5%	
19559	Atliq Exotica	Bangalore	60M	6,868	53.8%	12,757	95	51	36	70.8%	24.5%	
19560	Atliq City	Bangalore	82M	8,989	65.6%	13,694	99	65	45	69.1%	26.4%	
19561	Atliq Blu	Bangalore	73M	6,778	53.3%	12,720	117	62	44	69.8%	24.7%	
19562	Atliq Bay	Bangalore	82M	9,335	65.8%	14,185	96	63	45	70.5%	24.3%	
19563	Atliq Palace	Bangalore	69M	6,778	53.5%	12,672	110	59	41	69.5%	25.3%	
16558	Atliq Grands	Delhi	36M	7,538	65.9%	11,437	52	34	24	70.0%	25.1%	
16560	Atliq City	Delhi	55M	6,285	53.7%	11,705	95	51	36	71.1%	24.1%	
16561	Atliq Blu	Delhi	58M	8,626	65.8%	13,113	73	48	34	69.9%	25.5%	
16562	Atliq Bay	Delhi	56M	6,260	53.5%	11,709	98	52	36	69.3%	25.3%	
16563	Atliq Palace	Delhi	89M	8,281	66.4%	12,472	117	78	54	70.0%	25.3%	
18558	Atliq Grands	Hyderabad	46M	5,524	53.5%	10,334	91	49	34	69.8%	25.0%	
18559	Atliq Exotica	Hyderabad	48M	4,063	44.6%	9,103	128	57	40	70.6%	24.4%	
18560	Atliq City	Hyderabad	61M	6,084	66.2%	9,191	109	72	51	71.0%	24.0%	
18561	Atliq Blu	Hyderabad	56M	5,693	65.6%	8,678	107	70	49	70.5%	24.2%	
18562	Atliq Bay	Hyderabad	69M	6,221	65.9%	9,444	121	80	56	70.2%	24.7%	
18563	Atliq Palace	Hyderabad	45M	5,025	53.0%	9,484	97	51	36	69.6%	26.0%	
16559	Atliq Exotica	Mumbai	118M	10,640	65.9%	16,142	121	80	56	70.4%	24.6%	
17558	Atliq Grands	Mumbai	75M	7,964	53.7%	14,839	102	55	38	69.9%	25.7%	
17559	Atliq Exotica	Mumbai	94M	10,116	66.1%	15,304	101	67	47	70.8%	24.0%	
17560	Atliq City	Mumbai	80M	7,776	53.1%	14,634	122	65	45	69.5%	25.1%	
Total			1709M	7,347	57.9%	12,696	2,528	1,463	1,026	70.1%	24.8%	

Revenue by week and category

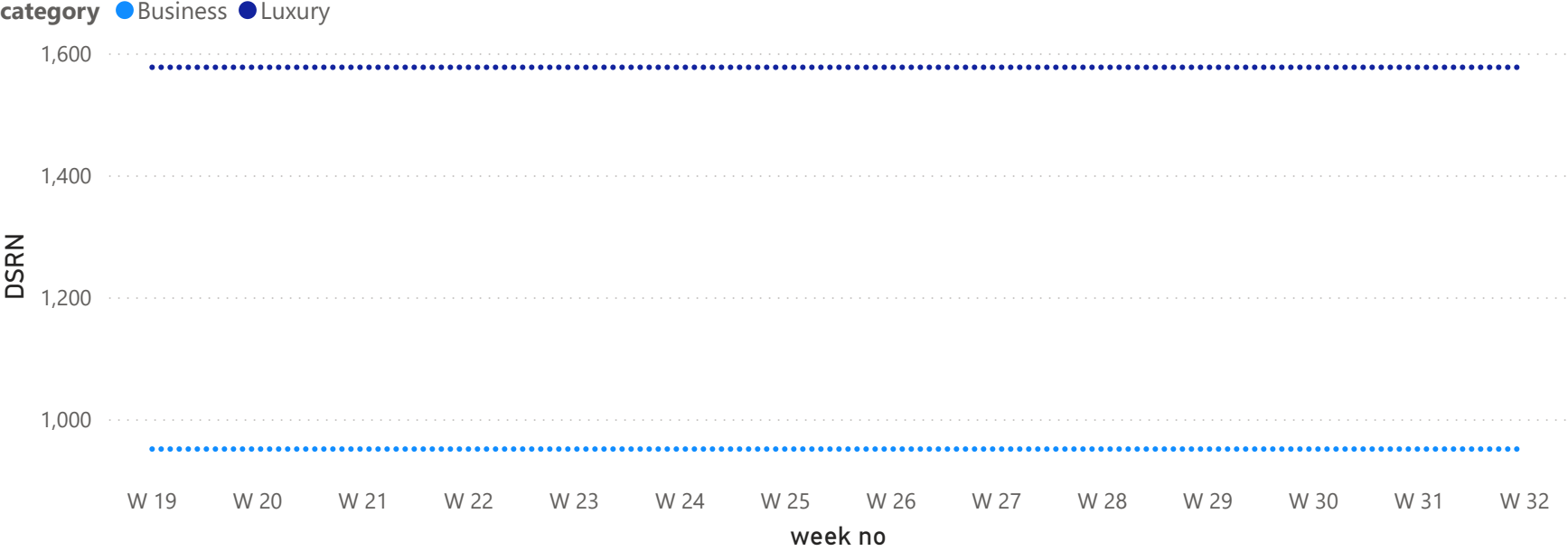


RevPAR by week and category

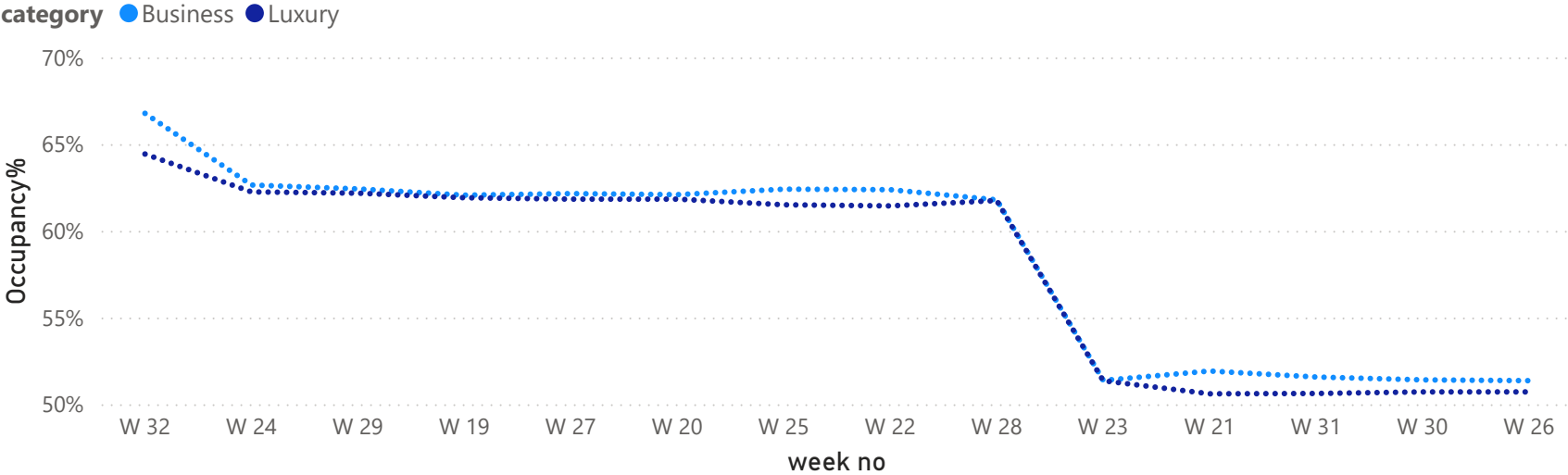
category ● Business ● Luxury



DSRN by week and category

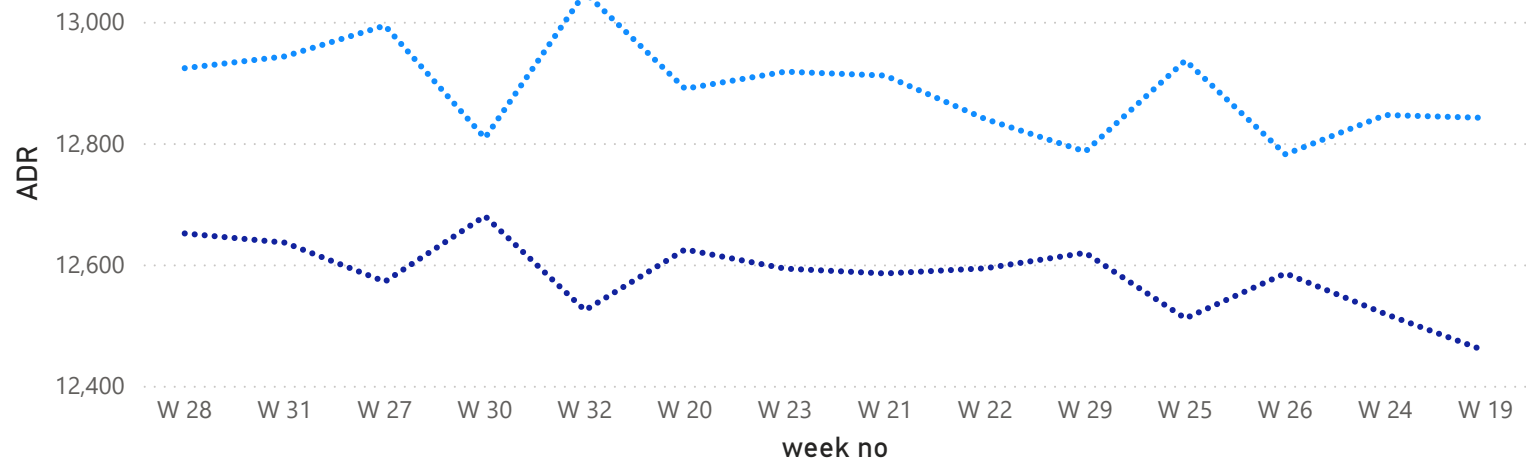


Occupancy% by week and category



ADR by week and category

category ● Business ● Luxury



Realisation % by week and category

category ● Business ● Luxury

