

Data | Analytics | Pages | Columns | Rows

supermarket_sales - She...

Search

Tables

- Branch
- City
- Customer type
- Date
- Gender
- Invoice ID
- Payment
- Product line
- Time
- Measure Names
- Cogs
- Gross Income
- Gross Margin Percentage
- Quantity
- Rating
- Tax 5%
- Total
- Unit price
- Latitude (general)
- Longitude (general)
- supermarket_sales
- Measure Values

Filters

Marks

All

Pie

Colour Size Label

Angle Detail Tooltip

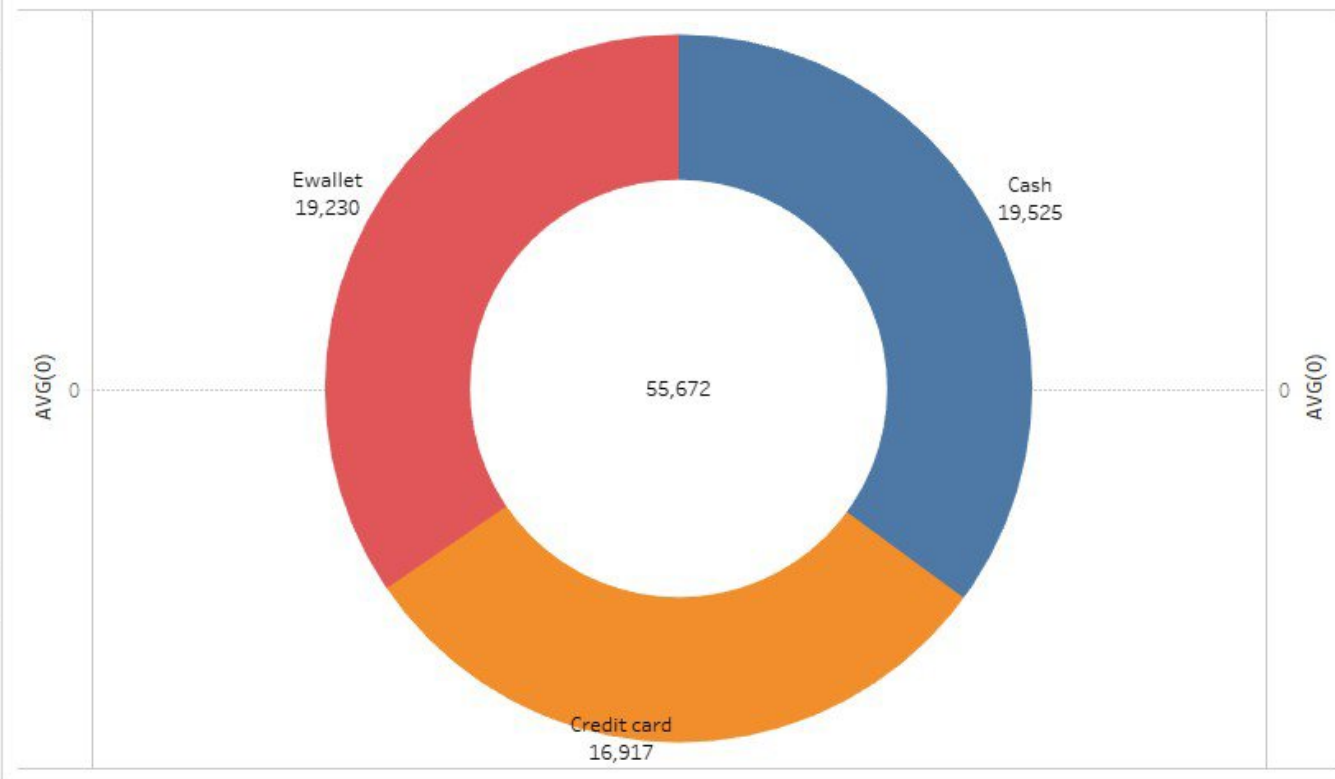
SUM(Unit price)

SUM(Unit price)

Columns: AGG(AVG(O)) AGG(AVG(O))

Rows:

DONUT CHART

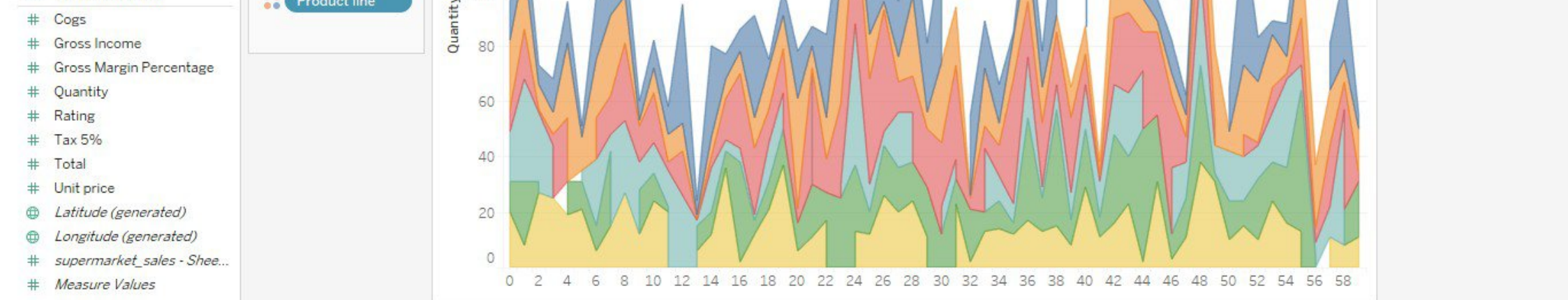


Payment

- Cash
- Credit card
- Ewallet

SUM(Unit price)

55,672



ABC	Branch
🌐	City
ABC	Customer type
📅	Date
ABC	Gender
ABC	Invoice ID
ABC	Payment
ABC	Product line
🕒	Time
ABC	<i>Measure Names</i>
#	Cogs
#	Gross Income
#	Gross Margin Percentage
#	Quantity
#	Rating
#	Tax 5%
#	Total
#	Unit price
🌐	<i>Latitude (generated)</i>
🌐	<i>Longitude (generated)</i>
#	<i>supermarket_sales - Shee...</i>
#	<i>Measure Values</i>

Filters

Mars

Automatic

Colour Size Text

Detail
Tooltip

T SUM(Unit pric..

100

TEXT TABLE

Month of D..	City	Gender	Time										
			10	11	12	13	14	15	16	17	18	19	20
January	Mandalay	Female	318.2	448.8	286.4	431.4	71.2	209.7	184.5	226.0	322.9	529.3	279.0
		Male	184.9	200.4	177.9	339.1	311.4	488.8	119.1	192.4	189.2	639.2	394.8
	Naypyitaw	Female	547.2	221.0	367.8	643.6	362.8	277.3	160.4	110.1	302.0	396.0	333.1
		Male	396.4	328.1	356.7	226.4	152.4	366.8	530.4	133.6	119.1	187.6	341.3
	Yangon	Female	258.3	309.9	167.4	429.5	249.8	221.5	196.4	305.2	274.7	156.5	130.9
		Male	555.4	700.2	227.4	230.5	431.8	283.3	267.2	331.8	351.6	69.8	200.6
February	Mandalay	Female	476.0	501.6	166.2	377.5	159.7	156.5	129.3	159.0	116.5	347.0	375.2
		Male	46.5	234.8	269.4	165.9	278.8	472.1	148.8	325.0	528.4	255.3	230.2
	Naypyitaw	Female	628.6	355.2	371.6	412.0	386.8	298.6	197.0	181.9	199.2	358.5	181.9
		Male	289.1	202.3		79.9	69.1	190.4	166.8	368.5	407.6	239.7	224.3
	Yangon	Female	449.0	171.9	147.8	125.8	311.6	302.3	526.2	331.4	267.3	77.7	73.4
		Male	137.0	292.3	292.4	129.4	142.1	519.0	280.4	161.1	175.0	372.0	145.8
March	Mandalay	Female	97.9	170.9	187.7	230.8	157.2	137.0	53.2	190.7	510.1	713.4	54.5
		Male	316.6	198.7	210.6	521.4	630.8	192.4	361.6	267.8	150.1	579.5	82.1
	Naypyitaw	Female	65.6	236.7	116.2	219.8	126.1	437.7	326.1	451.4	128.2	306.0	175.7
		Male	294.0	59.6	276.6	330.0	405.4	304.9	327.2	134.3	347.3	462.2	368.0
	Yangon	Female	528.9	140.9	533.2	539.3	337.8	175.9	486.0	197.5	157.5	328.7	119.9
		Male	230.8	339.5	320.8	166.9	181.1	447.5	186.3	136.8	276.8	589.0	424.3

  Show Me

Data

Analytics

Pages

iii Columns

Branch

≡ Rows

SUM(Cogs)

Filters

Marks

Gantt Bar

Colour

Size

Label

Detail

Tooltip



T 

HIGHLIGHTED TEXT

Branch

101,143

101,141

105,304

Branch

A

B

C

 Data Source

DONUT CHART

AREA CHART

TEXT TABLE

HIGHLIGHTED TEXT

WORD CLOUD

FUNNEL CHART

WATERFALL CHART

3 marks 1 row by 3 columns SUM(Cogs): 307,587

 Type here to search

 29°C Mostly sunny

ENG

11:25
24-02-2024

- Abc Branch
- City
- Abc Customer type
- Date
- Abc Gender
- Abc Invoice ID
- Abc Payment
- Abc Product line
- Time
- Abc Measure Names
- # Cogs
- # Gross Income
- # Gross Margin Percentage
- # Quantity
- # Rating
- # Tax 5%
- # Total
- # Unit price
- Latitude (generated)
- Longitude (generated)
- supermarket_sales - Shee...
- Measure Values

Text
 Colour
 Size
 Text
 Detail
 Tooltip

Product line
 MAX(Product l..)
 MIN(Product li..)
 SUM(Unit pric..)



Data Analytics

Columns Product line

Rows SUM(Gross Margin P..

Search

Tables

Branch

City

Customer type

Date

Gender

Invoice ID

Payment

Product line

Time

Measure Names

Cogs

Gross Income

Gross Margin Percentage

Quantity

Rating

Tax 5%

Total

Unit price

Latitude (generated)

Longitude (generated)

supermarket_sales - Shee...

Measure Values

Pages

Filters

Marks

Automatic

Colour

Size

Label

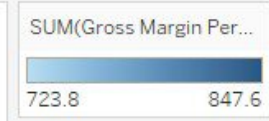
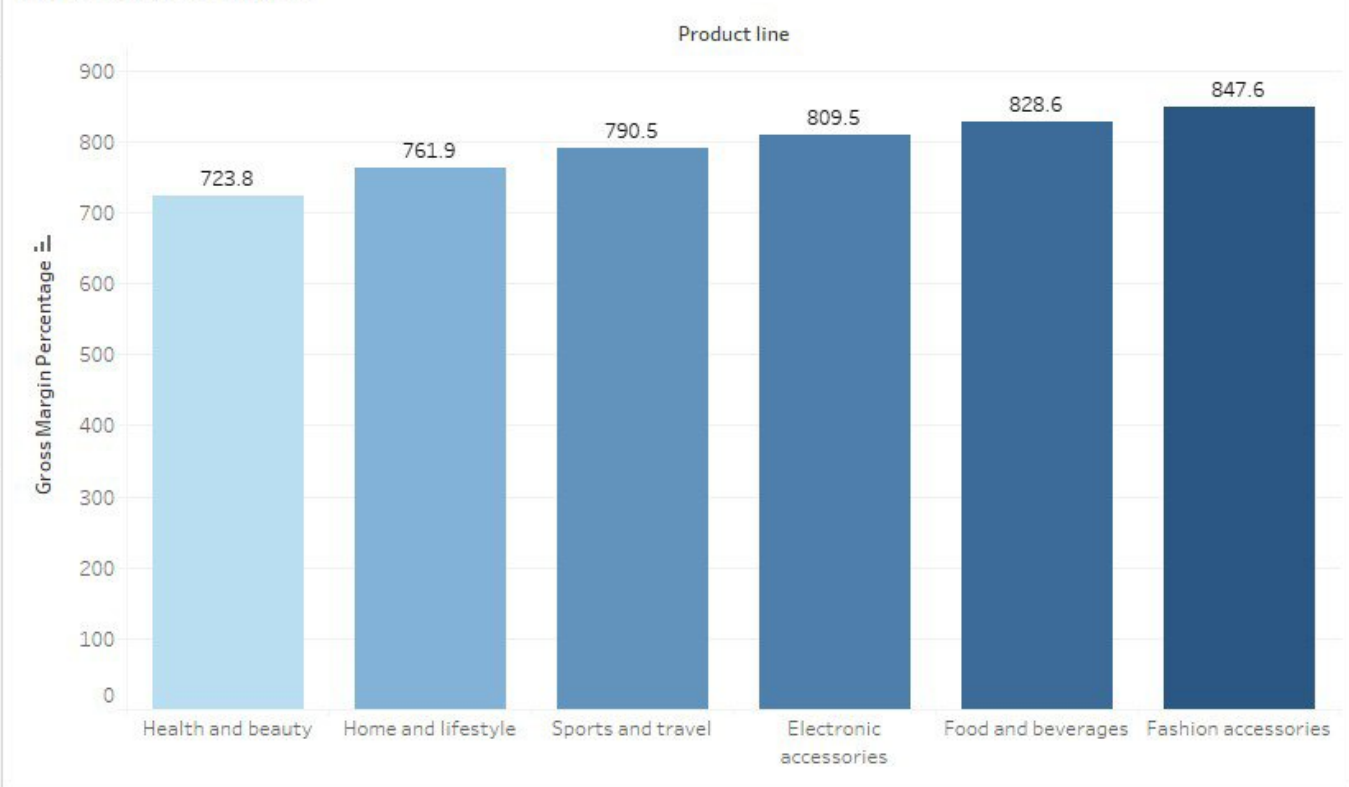
Detail

Tooltip

SUM(Gross M..

SUM(Gross P..

WATERFALL CHART



Data Source DONUT CHART AREA CHART TEXT TABLE HIGHLIGHTED TEXT WORD CLOUD FUNNEL CHART WATERFALL CHART

6 marks 1 row by 6 columns SUM(Gross Margin Percentage): 4.761.9