

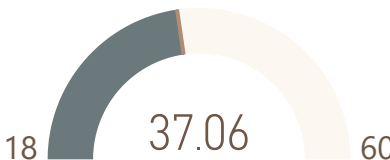
Jaya Jaya Maju HR Analytics

Demographic and Job Role

1058

Total Employee

Age Range



16.9%

Attrition Percentage

Gender



Age

18 60



JobLevel

1 5



Department

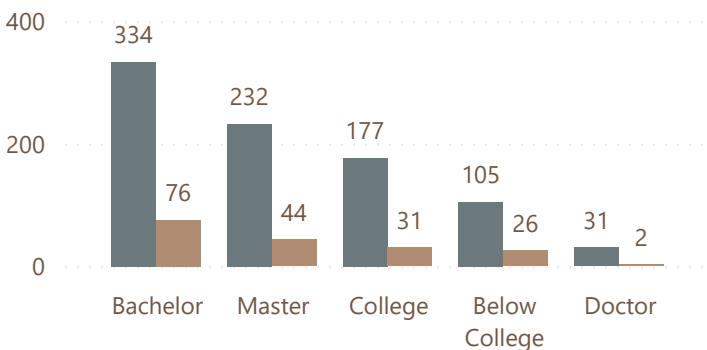
- ☐ Human Resources
- ☐ Research & Develop...

JobRole

- ☐ Healthcare Represent...
- ☐ Human Resources

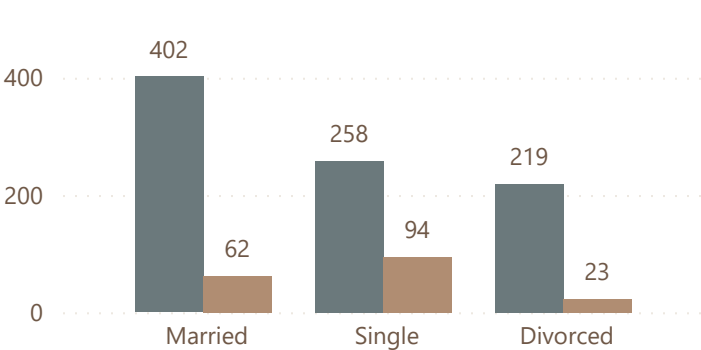
Attrition by Education

Attrition ● No ● Yes



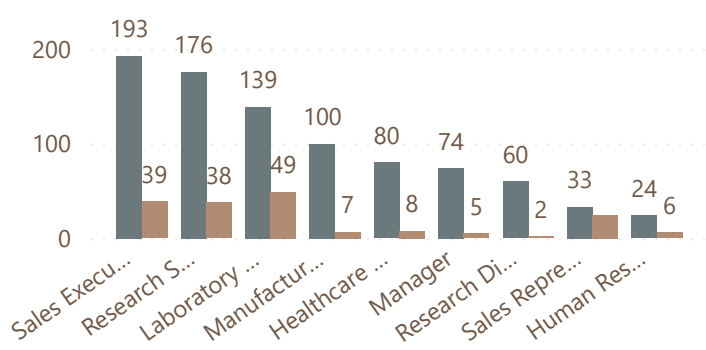
Attrition by Marital Status

Attrition ● No ● Yes



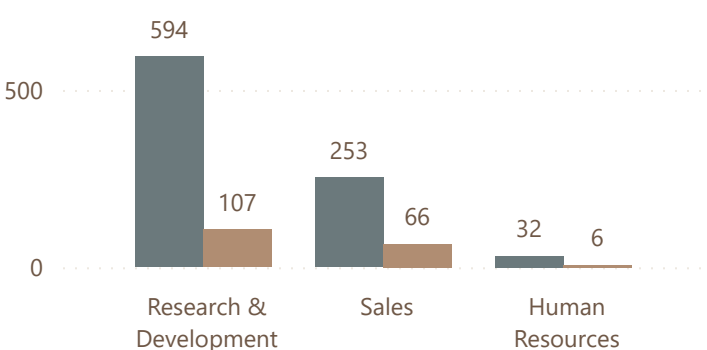
Attrition by Job Role

Attrition ● No ● Yes



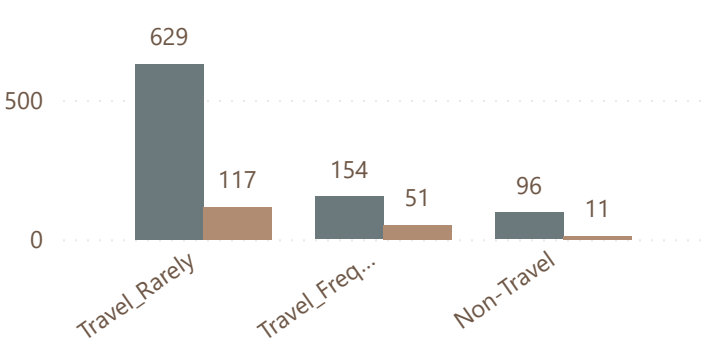
Attrition by Department

Attrition ● No ● Yes



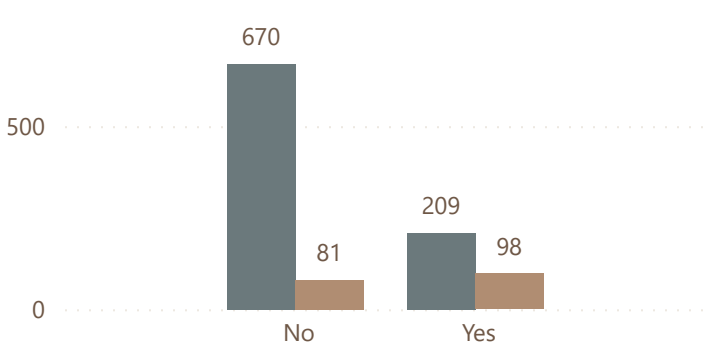
Attrition by Business Travel

Attrition ● No ● Yes



Attrition by Overtime

Attrition ● No ● Yes



Jaya Jaya Maju HR Analytics

Experience

2.77

Average Training Times Last Year

16.9%

Attrition Percentage

Gender

Female

Male

Age

18

60

JobLevel

1

5

Department

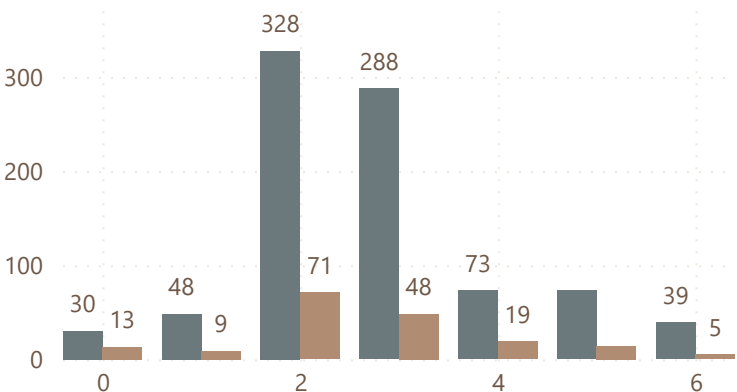
- ☐ Human Resources
- ☐ Research & Develop...

JobRole

- ☐ Healthcare Represent...
- ☐ Human Resources

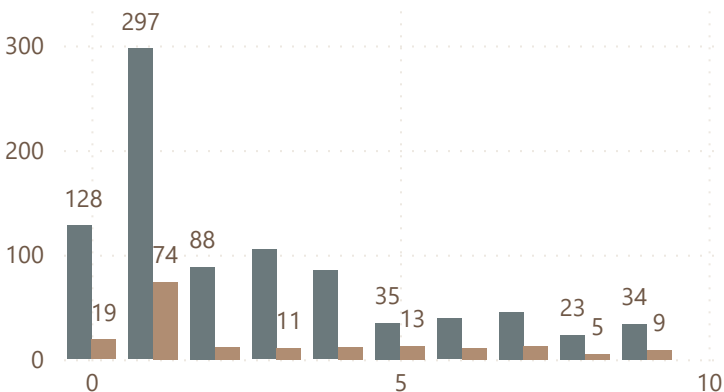
Attrition by TrainingTimesLastYear

Attrition ● No ● Yes



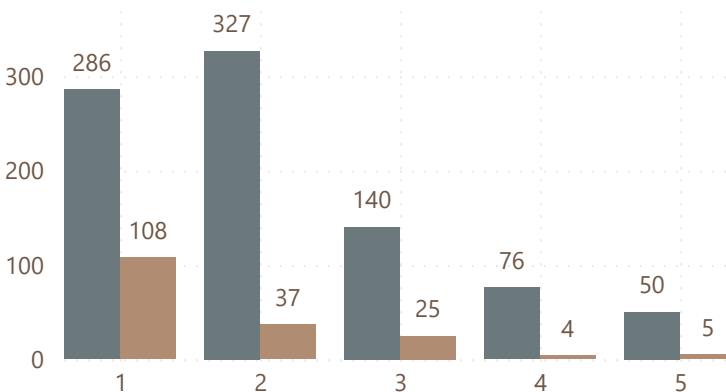
Attrition by Number of Companies Worked

Attrition ● No ● Yes



Attrition by Job Level

Attrition ● No ● Yes



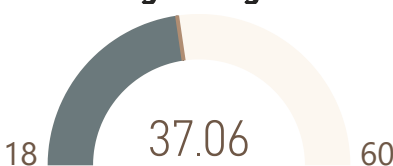
Jaya Jaya Maju HR Analytics

Ratings and Performance

1058

Total Employee

Age Range



16.9%

Attrition Percentage

Gender

Female Male

Age

18 60

JobLevel

1 5

Department

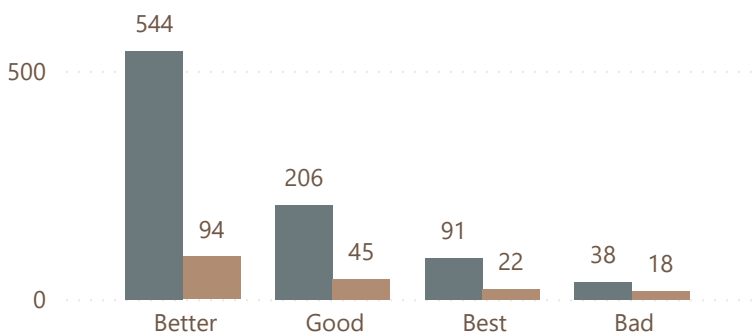
- ☐ Human Resources
☐ Research & Develop...

JobRole

- ☐ Healthcare Represent...
☐ Human Resources

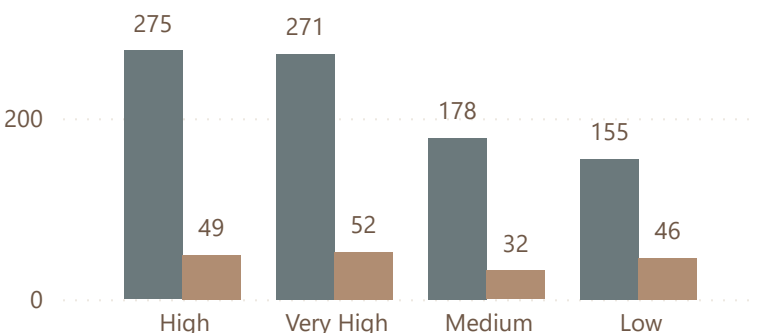
Attrition by Work Life Balance

Attrition ● No ● Yes



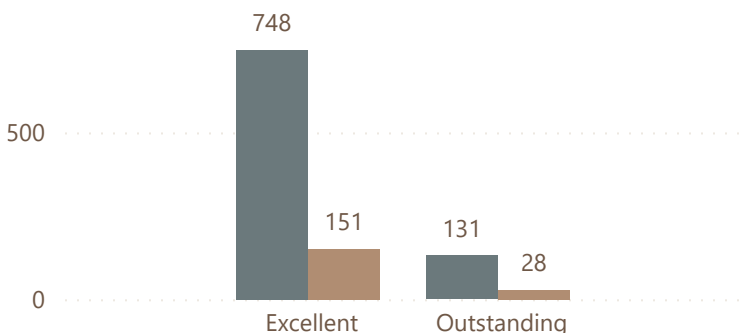
Attrition by Relationship Satisfaction

Attrition ● No ● Yes



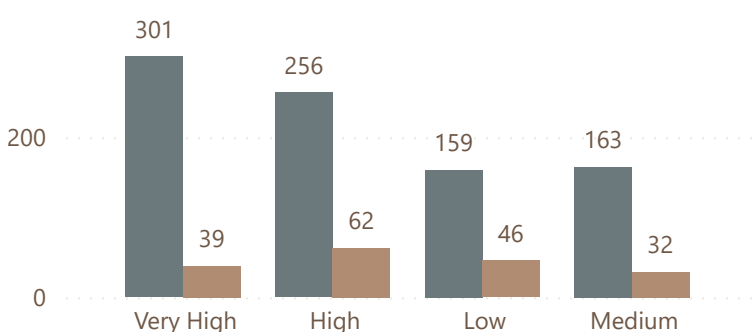
Attrition by Performance Rating

Attrition ● No ● Yes



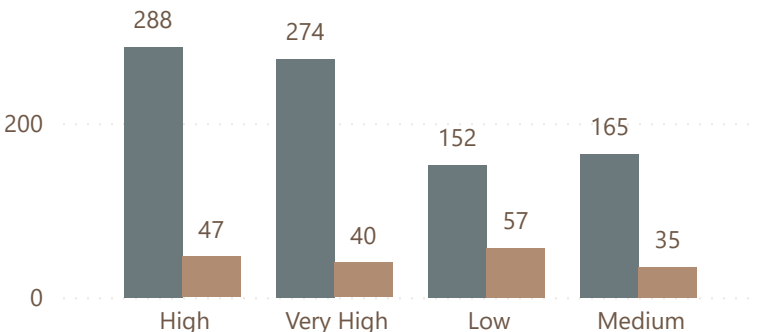
Attrition by Job Satisfaction

Attrition ● No ● Yes



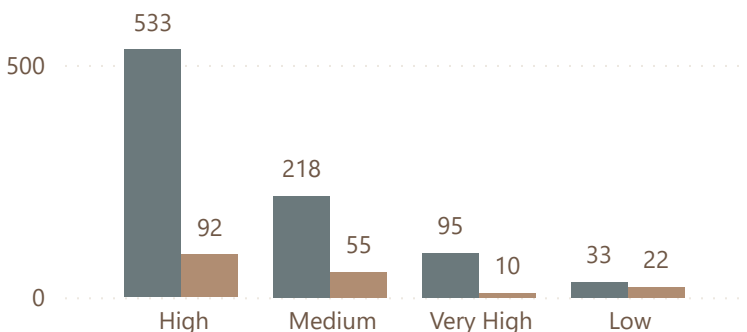
Attrition by Environment Satisfaction

Attrition ● No ● Yes



Attrition by Job Involvement

Attrition ● No ● Yes




Jaya Jaya Maju HR Analytics

Distance, Salary and Years at Company

14.27K

Average Monthly Rate

Years at Company Range



16.9%

Attrition Percentage

Gender

Female Male

Age

18 60

JobLevel

1 5

Department

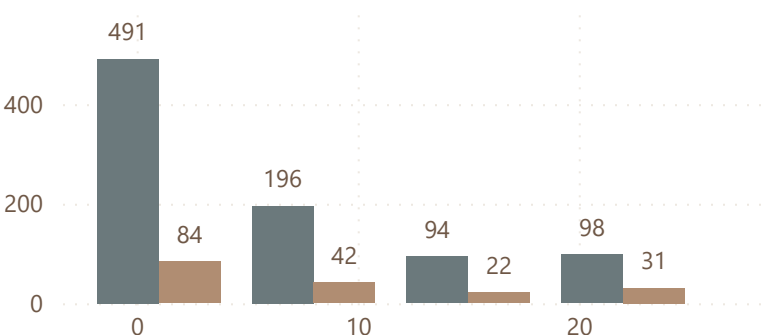
- ☐ Human Resources
☐ Research & Develop...

JobRole

- ☐ Healthcare Represent...
☐ Human Resources

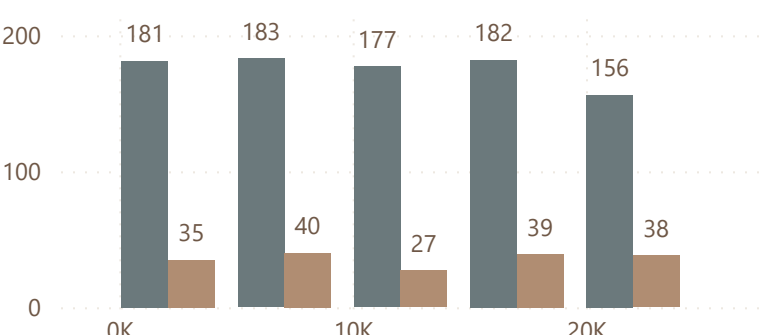
Attrition by Distance from Home Ranges

Attrition ● No ● Yes



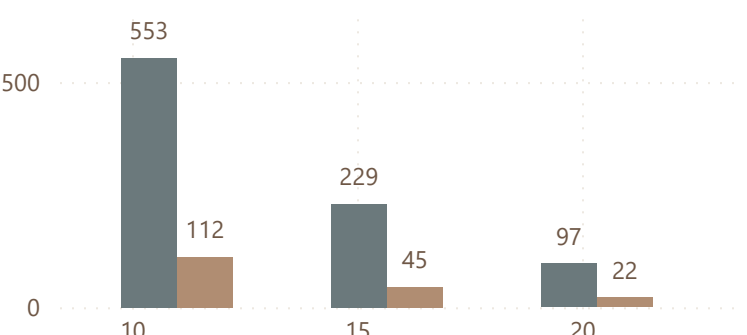
Attrition by Monthly Rate Ranges

Attrition ● No ● Yes



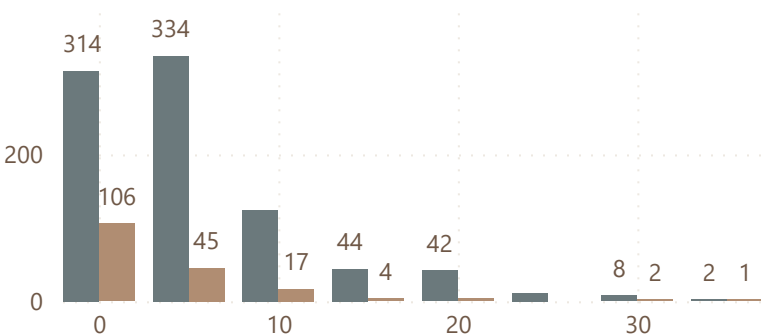
Attrition by Salary Hike (%) Ranges

Attrition ● No ● Yes



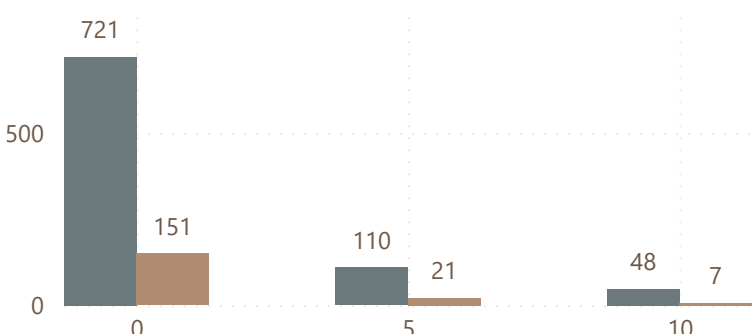
Attrition by Years at Company Ranges

Attrition ● No ● Yes



Attrition by Years Since Last Promotion Ranges

Attrition ● No ● Yes



Attrition by Years in Current Role Ranges

Attrition ● No ● Yes

