

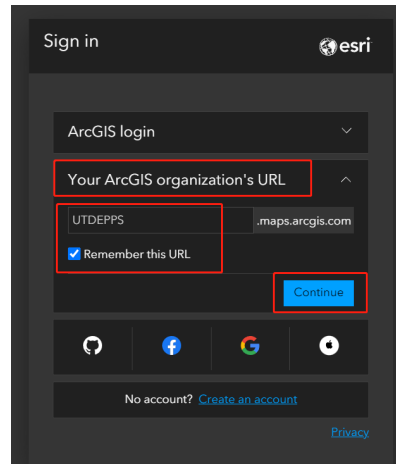
## Table of Contents

ArcGIS Pro License .....	2
ArcGIS Online Access .....	2
UTD Power BI Access .....	2
Tableau Desktop & Tableau Prep Student License .....	3

## ArcGIS Pro License

### Steps

1. Open ArcGIS Pro, choose Organization URL

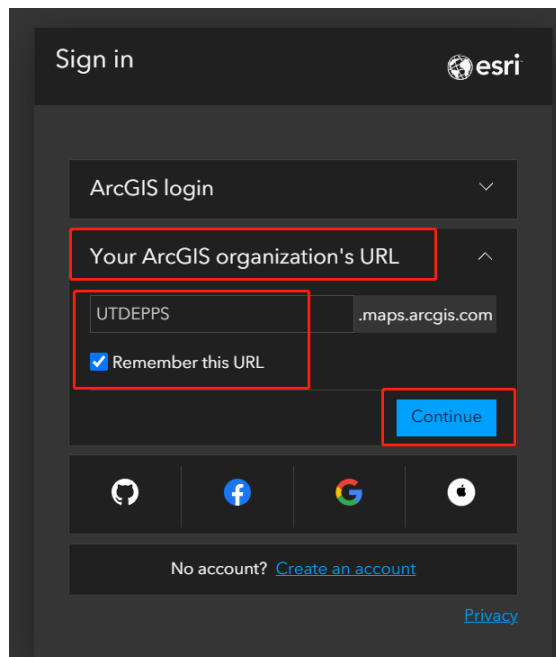


2. Sign in with your UTD Credential

## ArcGIS Online Access

### Steps

1. Go to ArcGIS Online portal: <https://www.arcgis.com/index.html>
2. Choose Organization URL

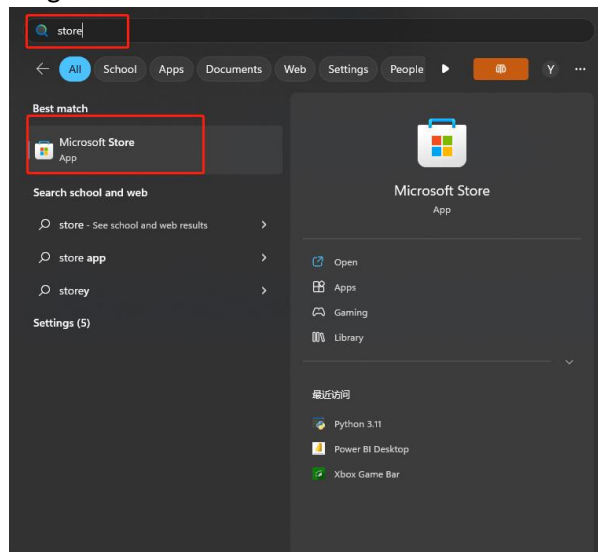


3. Sign in with UTD Credential

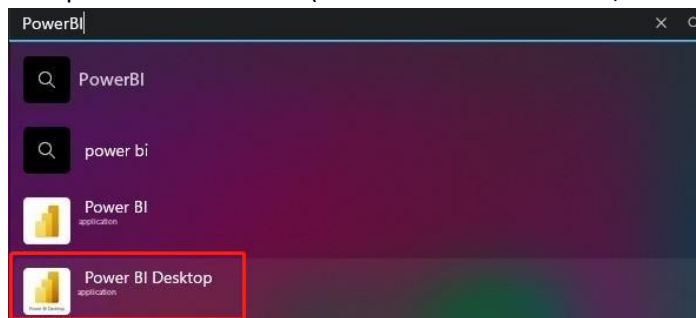
## UTD Power BI Access

### Steps

1. Open Microsoft Store using the OS build-in Search Tool



2. Search Power BI Desktop in Microsoft Store (Do not install "Power BI", install Desktop Version!)

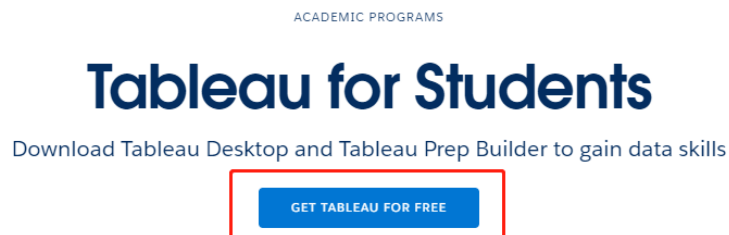


3. Install it.

## Tableau Desktop & Tableau Prep Student License

### Steps

1. Go to the [Tableau Student page](#) to apply for a free License.



2. Complete the form with your credentials (use school email)

**Contact Information**

Legal First Name\*  
Yalin

Legal Last Name\*  
Yang

School Issued Email\*  
yxy180050@utdallas.edu

Confirm School Issued Email\*  
yxy180050@utdallas.edu

Date of birth\*  
[Date Picker]

Preferred Language\*  
English

Country/Region of Residence\*  
United States of America

**School Information**

Country/Region of School\*  
United States

School Name\*  
The University of Texas at Dallas (Richardson, TX)

Anticipated Graduation Year\*  
[Year Picker]

How will you be using your Tableau license\*  
Learning as a part of a course

3. Download Tableau Desktop and Prep using the link within the confirm email.



Hi Yalin,

Please retain this email for your records. You will need the product key and instructions enclosed.

Welcome to Tableau for Students! Your academic license now includes Tableau Desktop, Tableau Prep, and eLearning for free.

The product key below can be used to activate both **Tableau Desktop** and **Tableau Prep** on two separate computers, Windows or Mac. This key will expire in one year.

- [Download Tableau Desktop](#)
- [Download Tableau Prep](#)
- Activate with your product key: [Redacted]
- If you're receiving the error "product key is invalid" visit the [knowledge base page](#) to resolve your issue.

Get started with free eLearning online self-paced courses:

1. Go to <https://elearning.tableau.com>
2. Create (or login to) your TableauID account, and confirm email address via the TableauID confirmation email
3. Go to <https://elearning.tableau.com> and log on using your TableauID
4. Register at the Tableau Learning Center with this Access Key: [Redacted]

These keys are for your personal use only. Please do not share them. Need additional help? check out the [FAQ's](#) or [submit a case](#) for installation support.

Best,

**Tableau Academic Team**  
Tableau Software

e: [tft@tableau.com](mailto:tft@tableau.com)

4. Activate software with attached product keys