

# Store Sales Dashboard

by Gitesh Deshmukh

Region

Central

East

South

West

## Sales by Category

Office Supplies

150K

Furniture

106K

Technology

85K

## Sales by Ship Mode

Standard Class

78K

Second Class

32K

First Class

1...

Same Day

## Profits

27.5K

## Sum of Sales

341K

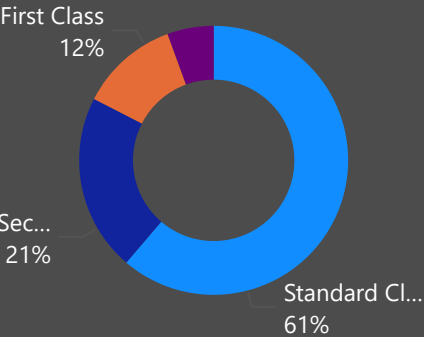
## Quantity

5239

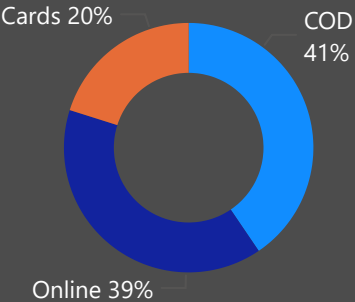
## Map of Sum and Profit by StateSales



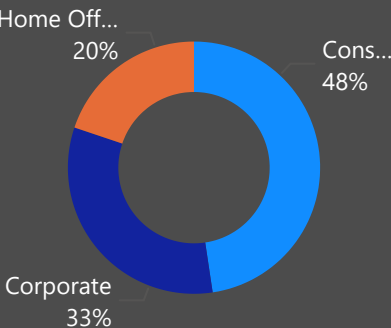
## Sum of Sales by Ship Mode



## Sum of Sales by Payment Mode



## Sum of Sales by Segment



## Sales by Sub Category

Chairs

46K

Binders

43K

Phones

43K

## Monthly and Yearly Sales

Year ● 2019 ● 2020

50K

0K

January

February

March

April