

- **INTRODUCTION**

- **OVERVIEW:**

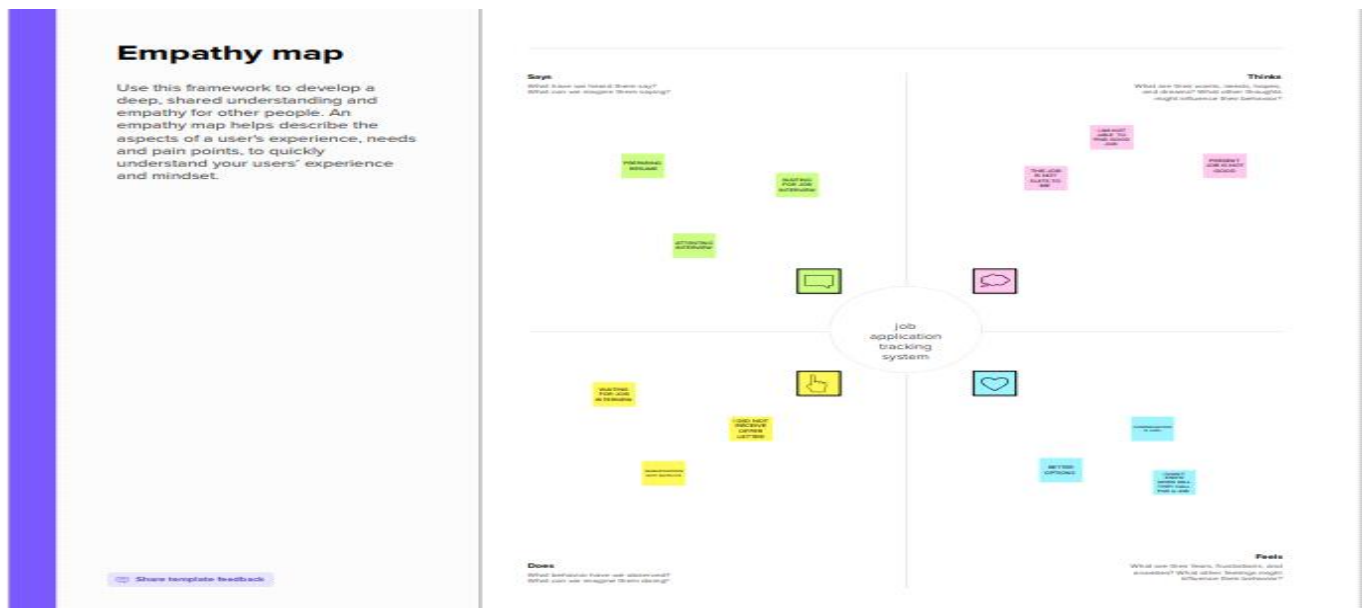
Job Application Tracking System (JATS) is a CRM application which helps the applicant to track the No.of jobs applied and helps him to find the job posted by the various recruiters, find the best attributes to be involved to run the process in a smooth way and easy to track.

- **PURPOSE:**


To help the organizations to find suitable candidates and to help the applicant to find a job with best attributes.

- **Problem Definition & Design Thinking**

- **Empathy Map**



- **Ideation & Brainstorming Map**



-

RESULT

-

Data Model:

Object name	Fields in the Object	
obj1 RECRUITER	Field label	Data type
	Job-tittle	text
obj2 JOBS	Field label	Data type
	Recruiter	Master-Detail Relationship
	Description	text Area
	Location	text

Activity & Screenshot



Details

Fields & Relationships

Page Layouts

Lightning Record Pages

Buttons, Links, and Actions

Compact Layouts

Field Sets

Object Limits

Record Types

Related Lookup Filters

Search Layouts

List View Button Layout

Edit Custom Object

Recruiter

[Help for this Page](#)

Custom Object Definition Edit

Save

Save & New

Cancel

Custom Object Information

= Required Information

The singular and plural labels are used in tabs, page layouts, and reports.

Be careful when changing the name or label as it may affect existing integrations and merge templates.

Label

Recruiter

Example: Account

Plural Label

Recruiters

Example: Accounts

Starts with vowel sound

☐

The Object Name is used when referencing the object via the API.

Object Name

Recruiter

Example: Account

Description

Context-Sensitive Help Setting

☒ Open the standard Salesforce.com Help & Training window☐ Open a window using a Visualforce page

Details

Fields & Relationships

Page Layouts

Lightning Record Pages

Buttons, Links, and Actions

Compact Layouts

Field Sets

Object Limits

Record Types

Related Lookup Filters

Search Layouts

List View Button Layout

Custom Object Definition Edit

Save

Save & New

Cancel

Custom Object Information

= Required Information

The singular and plural labels are used in tabs, page layouts, and reports.

Be careful when changing the name or label as it may affect existing integrations and merge templates.

Label

Job

Example: Account

Plural Label

Jobs

Example: Accounts

Starts with vowel sound

☐

The Object Name is used when referencing the object via the API.

Object Name

Job

Example: Account

Description

Context-Sensitive Help Setting

☒ Open the standard Salesforce.com Help & Training window☐ Open a window using a Visualforce page

Content Name

--None--

Enter Record Name Label and Format

The Record Name appears in page layouts, key lists, related lists, lookups, and search results. For example, the Record Name for Account is "Account Name" and for Case it is "Case Number". Note that

SETUP > OBJECT MANAGER

Job application

Details

Fields & Relationships

Page Layouts

Lightning Record Pages

Buttons, Links, and Actions

Compact Layouts

Field Sets

Object Limits

Record Types

Related Lookup Filters

Search Layouts

List View Button Layout

Custom Object Definition Edit

Save Save & New Cancel

Custom Object Information

The singular and plural labels are used in tabs, page layouts, and reports. Be careful when changing the name or label as it may affect existing integrations and merge templates.

LabelJob applicationExample: Account

Plural Labeljob applicationExample: Accounts

Starts with vowel sound☐

The Object Name is used when referencing the object via the API.

Object NameJob_application_objectExample: Account

Description

Context-Sensitive Help Setting☒ Open the standard Salesforce.com Help & Training window☐ Open a window using a Visualforce page

Content Name--None--

Enter Record Name Label and Format

The Record Name appears in page layouts, key lists, related lists, lookups, and search results. For example, the Record Name for Account is "Account Name" and for Case it is "Case Number". Note that

SETUP > OBJECT MANAGER

Candidate

Details

Fields & Relationships

Page Layouts

Lightning Record Pages

Buttons, Links, and Actions

Compact Layouts

Field Sets

Object Limits

Record Types

Related Lookup Filters

Search Layouts

List View Button Layout

Custom Object Definition Edit

Save Save & New Cancel

Custom Object Information

The singular and plural labels are used in tabs, page layouts, and reports. Be careful when changing the name or label as it may affect existing integrations and merge templates.

LabelCandidateExample: Account

Plural LabelCandidateExample: Accounts

Starts with vowel sound☐

The Object Name is used when referencing the object via the API.

Object NameCandidateExample: Account

Description

Context-Sensitive Help Setting☒ Open the standard Salesforce.com Help & Training window☐ Open a window using a Visualforce page

Content Name--None--

Enter Record Name Label and Format

The Record Name appears in page layouts, key lists, related lists, lookups, and search results. For example, the Record Name for Account is "Account Name" and for Case it is "Case Number". Note that


Edit Custom Object Tab
Recruiters

[Help for this Page](#)

Fill in the fields below to define the custom tab.

Custom Tab Definition Edit

Custom Object Tab Information


 = Required Information

Tab Label **Recruiters**

Object Recruiter

Tab Style  **Phone** 

(Optional) Choose a Home Page Custom Link to show as a splash page the first time your users click on this tab.

Splash Page Custom Link **--None--** 

Enter a short description.

Description

Edit Custom Object Tab
Jobs

[Help for this Page](#)

Fill in the fields below to define the custom tab.

Custom Tab Definition Edit

Custom Object Tab Information


 = Required Information

Tab Label **Jobs**

Object Job

Tab Style  **Phone** 

(Optional) Choose a Home Page Custom Link to show as a splash page the first time your users click on this tab.

Splash Page Custom Link **--None--** 

Enter a short description.

Description



Edit Custom Object Tab
job application

[Help for this Page](#)

Fill in the fields below to define the custom tab.

Custom Tab Definition Edit

Custom Object Tab Information

= Required Information

Tab Label **job application**

Object [Job application](#)

Tab Style **Phone**

(Optional) Choose a Home Page Custom Link to show as a splash page the first time your users click on this tab.

Splash Page Custom Link **--None--**

Enter a short description.

Description



Edit Custom Object Tab
Candidate

[Help for this Page](#)

Fill in the fields below to define the custom tab.

Custom Tab Definition Edit

Custom Object Tab Information

= Required Information

Tab Label **Candidate**

Object [Candidate](#)

Tab Style **Cell phone**

(Optional) Choose a Home Page Custom Link to show as a splash page the first time your users click on this tab.

Splash Page Custom Link **--None--**

Enter a short description.

Description

Profile Edit
Recruiter

[Help for this Page](#)

Set the permissions and page layouts for this profile.

Profile Edit

[Save](#) [Save & New](#) [Cancel](#)

Name

User License Custom Profile ☒

Description

Custom App Settings

■ = Required Information

	Visible	Default		Visible	Default
All Tabs (standard__AllTabSet)	<input checked="" type="checkbox"/>	<input type="radio"/>	Sales (standard__LightningSales)	<input checked="" type="checkbox"/>	<input type="radio"/>
Analytics Studio (standard__Insights)	<input checked="" type="checkbox"/>	<input type="radio"/>	Sales (standard__Sales)	<input checked="" type="checkbox"/>	<input checked="" type="radio"/>
App Launcher (standard__AppLauncher)	<input checked="" type="checkbox"/>	<input type="radio"/>	Sales Console (standard__LightningSalesConsole)	<input checked="" type="checkbox"/>	<input type="radio"/>
Bolt Solutions (standard__LightningBolt)	<input checked="" type="checkbox"/>	<input type="radio"/>	Salesforce Chatter (standard__Chatter)	<input checked="" type="checkbox"/>	<input type="radio"/>

0/25441014/3D8/3520048/35204

0/25441014/3D8/3520048/35204

Profile Edit
sales manager

[Help for this Page](#)

Set the permissions and page layouts for this profile.

Profile Edit

[Save](#) [Save & New](#) [Cancel](#)

Name

User License Custom Profile ☒

Description

Custom App Settings

■ = Required Information

	Visible	Default		Visible	Default
All Tabs (standard__AllTabSet)	<input checked="" type="checkbox"/>	<input type="radio"/>	Sales (standard__LightningSales)	<input checked="" type="checkbox"/>	<input type="radio"/>
Analytics Studio (standard__Insights)	<input checked="" type="checkbox"/>	<input type="radio"/>	Sales (standard__Sales)	<input checked="" type="checkbox"/>	<input checked="" type="radio"/>
App Launcher (standard__AppLauncher)	<input checked="" type="checkbox"/>	<input type="radio"/>	Sales Console (standard__LightningSalesConsole)	<input checked="" type="checkbox"/>	<input type="radio"/>
Bolt Solutions (standard__LightningBolt)	<input checked="" type="checkbox"/>	<input type="radio"/>	Salesforce Chatter (standard__Chatter)	<input checked="" type="checkbox"/>	<input type="radio"/>

0/25441014/3D8/3520048/35204

0/25441014/3D8/3520048/35204

User Edit
Hr Manager

Help for this Page

User Edit

Save Save & New Cancel

General Information

= Required Information

First Name Hr
Last Name Manager
Alias ak
Email akilaakilak3@gmail.com
Username akilaakilak3@gmail.com
Nickname User1680354243614915160 ⓘ
Title
Company
Department
Division

Role <None Specified> ▼
User License Salesforce Platform ▼
Profile Standard Platform User ⓘ
Active ☒
Marketing User ☐
Offline User ☐
Knowledge User ☐
Flow User ☐
Service Cloud User ☐
Site.com Contributor User ☐
Site.com Publisher User ☐
WDC User ☐

User Edit
Ganesh Gelli

Help for this Page

User Edit

Save Save & New Cancel

General Information

= Required Information

First Name Ganesh
Last Name Gelli
Alias GG
Email aishwaryabsc003@gmail.com
Username aishwaryabsc003@gmail.com
Nickname User1680673729509868832 ⓘ
Title
Company
Department
Division

Role <None Specified> ▼
User License Salesforce Platform ▼
Profile Standard Platform User ⓘ
Active ☒
Marketing User ☐
Offline User ☐
Knowledge User ☐
Flow User ☐
Service Cloud User ☐
Site.com Contributor User ☐
Site.com Publisher User ☐
WDC User ☐

REPORTS	Report Name	Description	Folder	Created By	Created On	Subscribed
Recent	New job application Report		Private Reports	Akila K	13/4/2023, 1:05 pm	
Created by Me	New Recruiters with Jobs Report		Private Reports	Akila K	13/4/2023, 12:52 pm	
Private Reports	New Accounts Report		Public Reports	Akila K	11/4/2023, 2:09 pm	
Public Reports						
All Reports						
FOLDERS						
All Folders						
Created by Me						
Shared with Me						
FAVORITES						
All Favorites						

- **Trailhead Profile Public URL**
 - **Team Lead - <https://trailblazer.me/id/sangg19>**
 - **Member 1-<https://trailblazer.me/id/akilk5>**
 - **Member 2-<https://trailblazer.me/id/sneks11>**
 - **Member 3-<https://trailblazer.me/id/manje61>**
 - **Member 4-<https://trailblazer.me/id/aishk32>**

ADVANTAGES :

- Flexible system for both employers and the applicants
- Improved quality of hire.
- Eay job posting.
- Faster & Better decisions.
- Improved inter department communication.
- Save time for value added work.

DISADVANTAGE:

- Communications can be less personalized.

Could filter out good candidates.

APPLICATIONS

This application can be used extensively by the recruiters to find suitable candidates.

The applicants can get a suitable job according to their requirements.

CONCLUSION

JATS is a very effective hiring solution that most of the successful recruiters utilize.

FUTURE SCOPE

The applicants can get employment according to their wish. After few years if he wants to switch over for a better job, this application can be extended little further to continuously hold the updated data and help the applicants to find better switch over.