

Food and Beverage Sales Analysis Dashboard

Total Revenue



\$17.91M

ATP



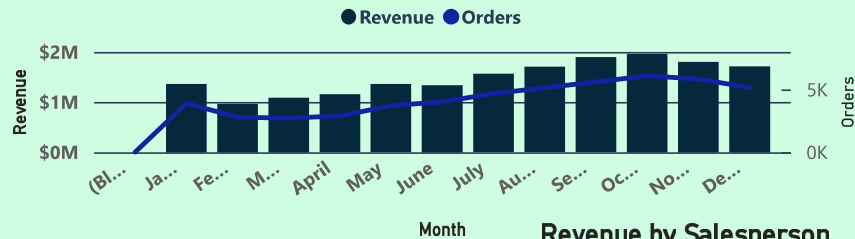
\$340.7

Total Orders



52.6K

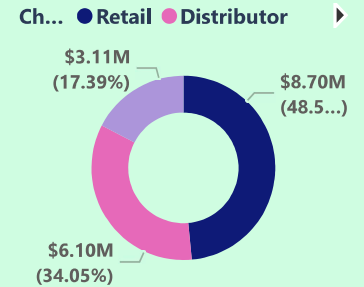
Revenue and Orders by Month



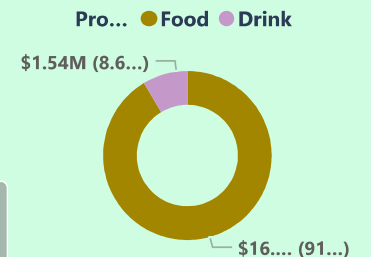
Revenue and Orders by Quarter



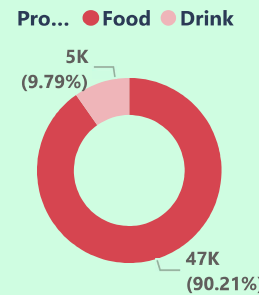
Revenue by Channel



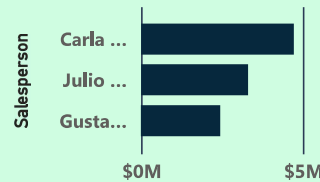
Revenue by ProductCategory



Orders by ProductCategory



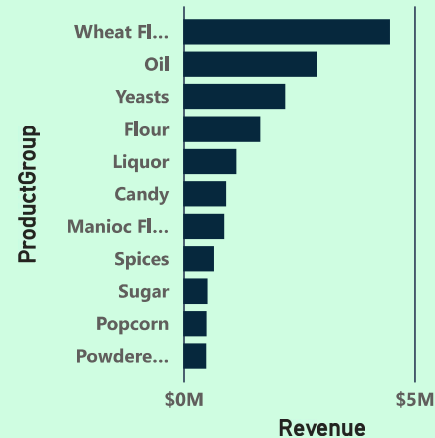
Revenue by Salesperson



Orders by Salesperson



Revenue by ProductGroup



Salesperson	Orders	ATP	Revenue
Carla Ferreira	9570	\$491.89	\$47,07,402..
Estevan Souza	1455	\$240.48	\$3,49,897..
Felipe Goncalves	6285	\$266.72	\$16,76,337..
Gustavo Barros	2497	\$265.99	\$6,64,172..
Gustavo Gomes	6790	\$360.40	\$24,47,136..
Isabella Sousa	1772	\$491.14	\$8,70,301..
Julia Silva	2973	\$219.33	\$6,52,072..
Julieta Gomes	99	\$263.17	\$26,053..
Julio Lima	10022	\$329.42	\$33,01,482..
Kaua Araujo	2429	\$338.17	\$8,21,424..
Total	52560	\$340.74	\$1,79,09,232..