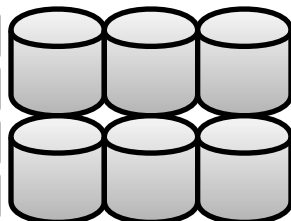
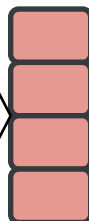




Compute Nodes

I/O Nodes

Storage Servers

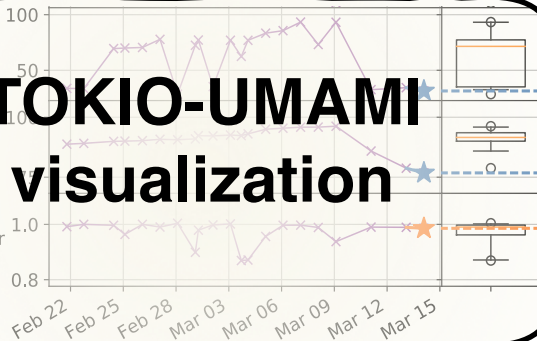


Auxiliary Services  
(Scheduler, Topology DB)



**TOKIO-UMAMI  
visualization**

Max OSS CPU  
load (%)



Space used on  
fullest OST (%)



Coverage Factor

