
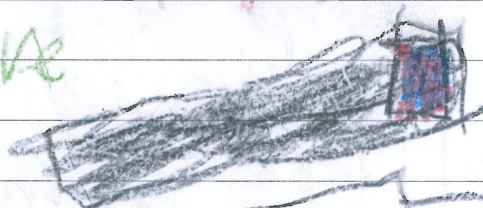


bioluminescence forest

bio log




bio leaf




bio bush

2x10
DAMG



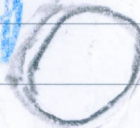
bio fish



Range

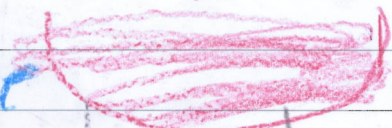
through invis for 5
10 blocks cooldown 5s

basalt
tomb
manner




15 hearts

dree



0-24



basalt delta
ancient
city RALIX



Glow sands

