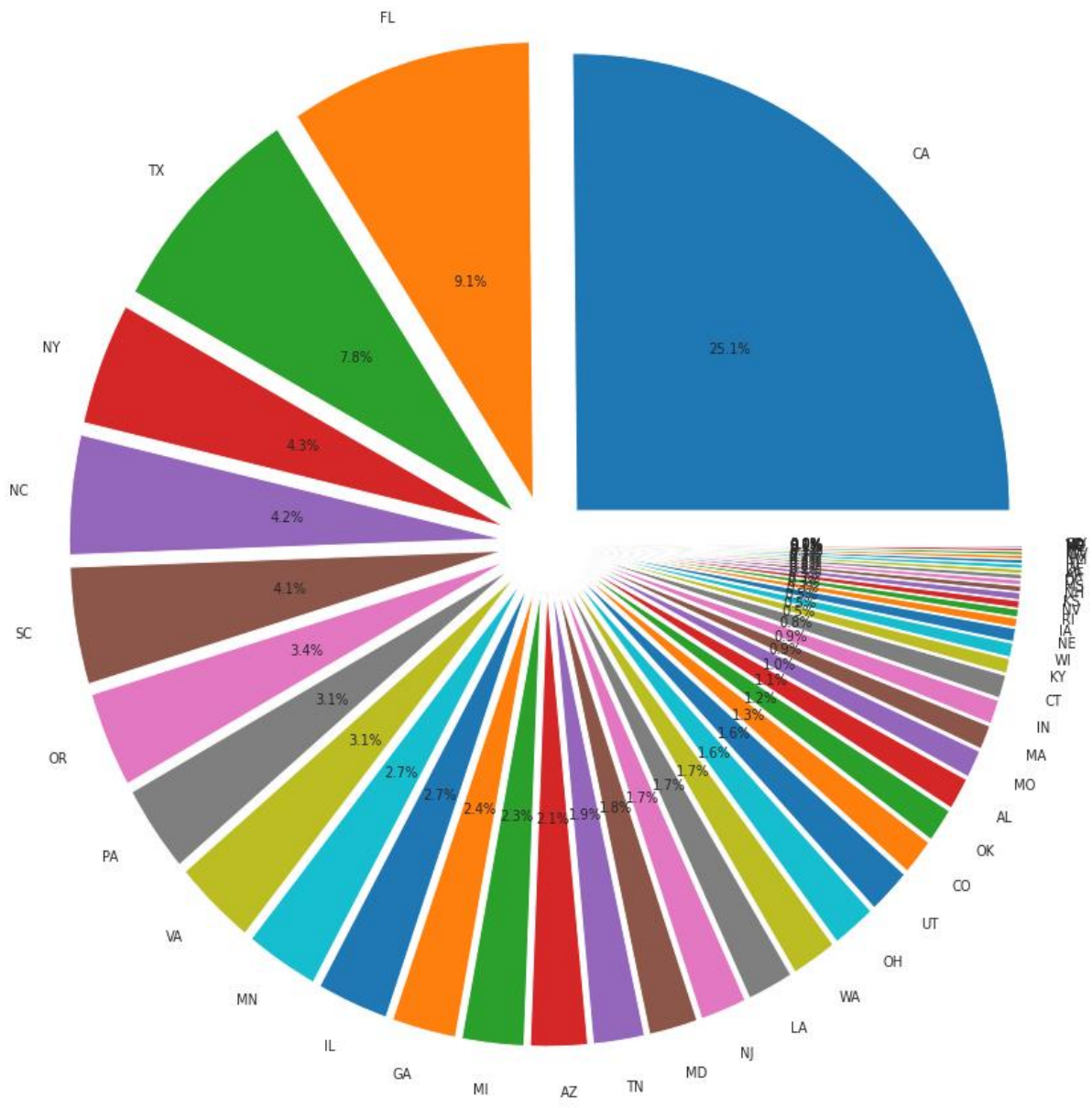
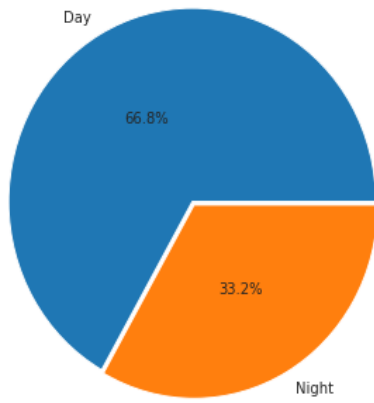
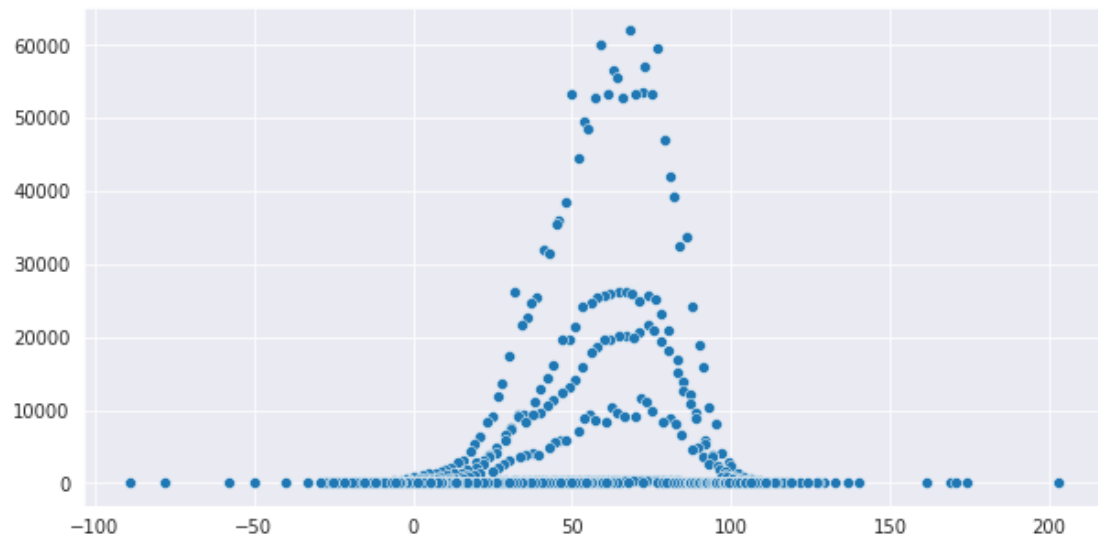






Day/Night Distribution of accidents





```
.. MultiIndex([(1, False),
               (1, True),
               (2, False),
               (2, True),
               (3, False),
               (3, True),
               (4, False),
               (4, True)],
              names=['Severity', 'Amenity'])
```

Severity	Amenity	
1	False	28261
	True	490
2	False	2102046
	True	27217
3	False	627000
	True	2452
4	False	117933
	True	1211

Name: Amenity, dtype: int64



Severity	Railway	
1	False	28209
	True	542
2	False	2108779
	True	20484
3	False	625458
	True	3994
4	False	118237
	True	907

Name: Railway, dtype: int64

Severity	Stop	
1	False	28251
	True	500
2	False	2088803
	True	40460
3	False	626761
	True	2691
4	False	117341
	True	1803

Name: Stop, dtype: int64

Severity	Traffic_Calming	
1	False	28738
	True	13
2	False	2128279
	True	984
3	False	629186
	True	266
4	False	119100
	True	44

Name: Traffic\_Calming, dtype: int64

