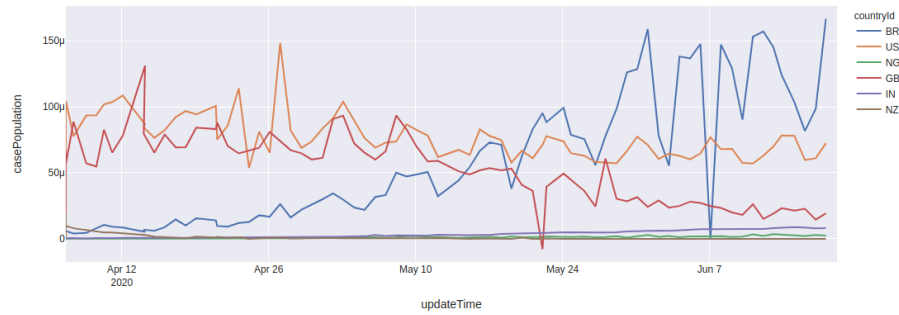


## C-M Dashboard

To extract meaningful data from various data sources, by leveraging the Marquee API, and present them to users in a clear and informative manner.

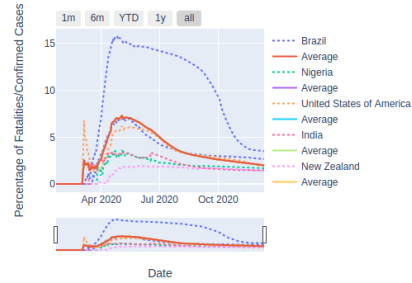
Data sources: [World Health Organization \(WHO\)](#), [European Centre for Disease Prevention and Control \(ECDC\)](#), and [Wikipedia](#).

### New Cases as a Percentage of Population

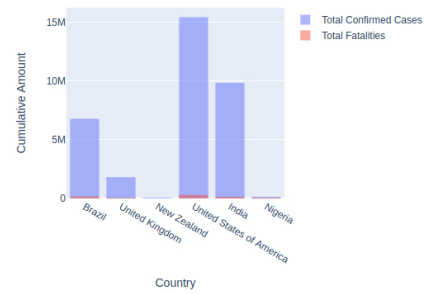


### Total Deaths as a Proportion of Total Cases

Total Fatalities as a Percentage of Total COVID-19 Cases



Total Fatalities vs Total COVID-19 Cases by country



### Rate of Change Over Time

