



CUSTOMER INCOME ANALYSIS

Country

All

1/10/2011



2/9/2014



\$421.3M

IncomePerPerson

\$1.1bn

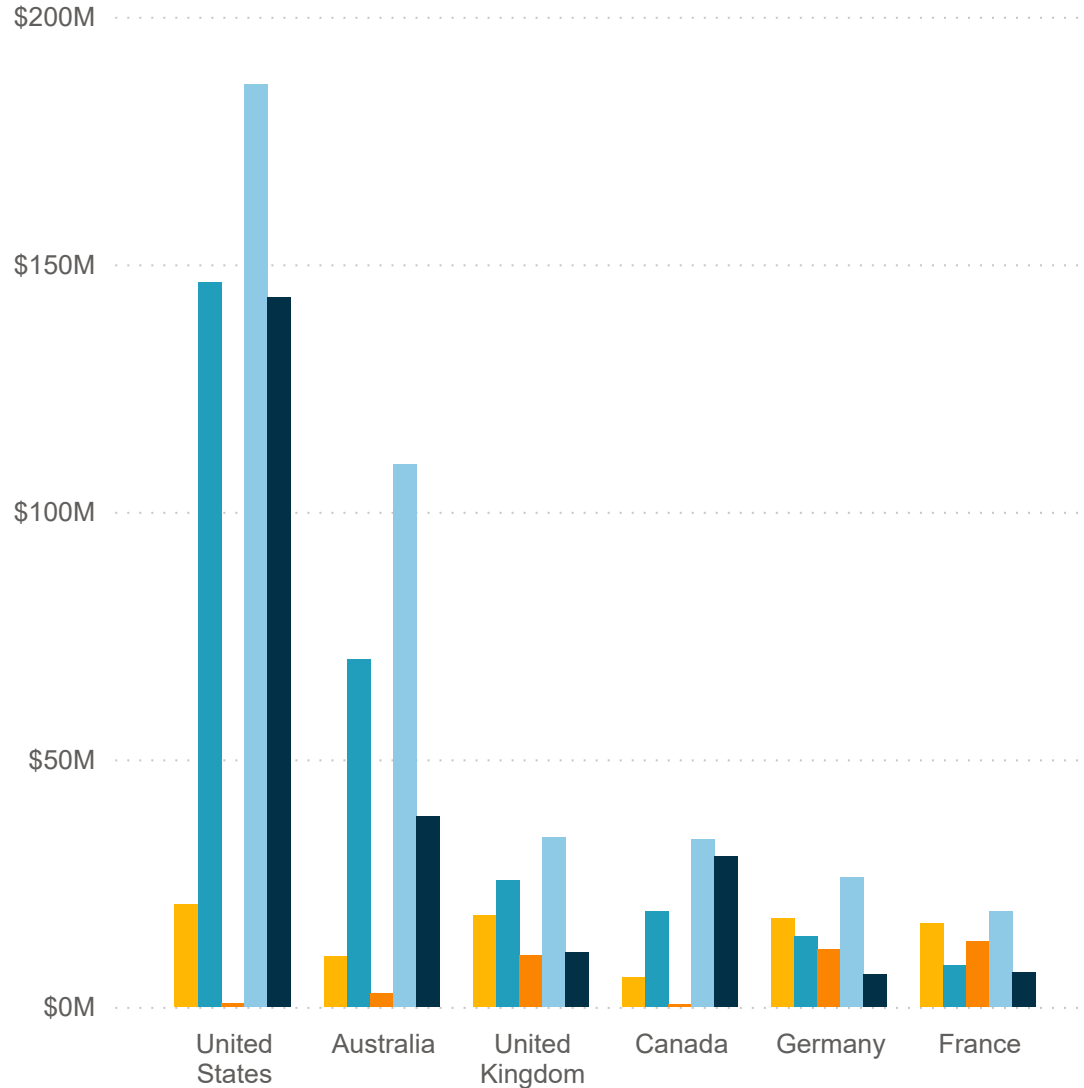
YearlyIncome

\$29.4M

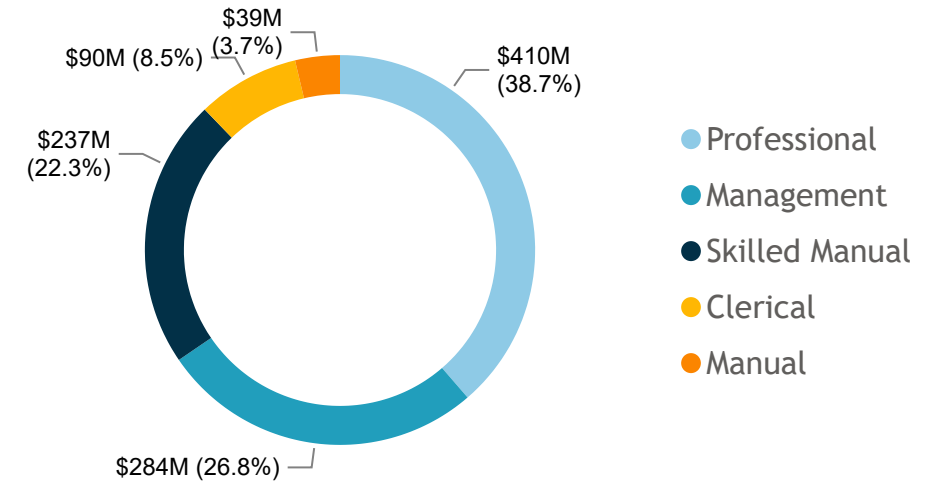
SalesAmount

Yearly Income by Country and Occupation

Clerical Management Manual Professional Skilled Manual

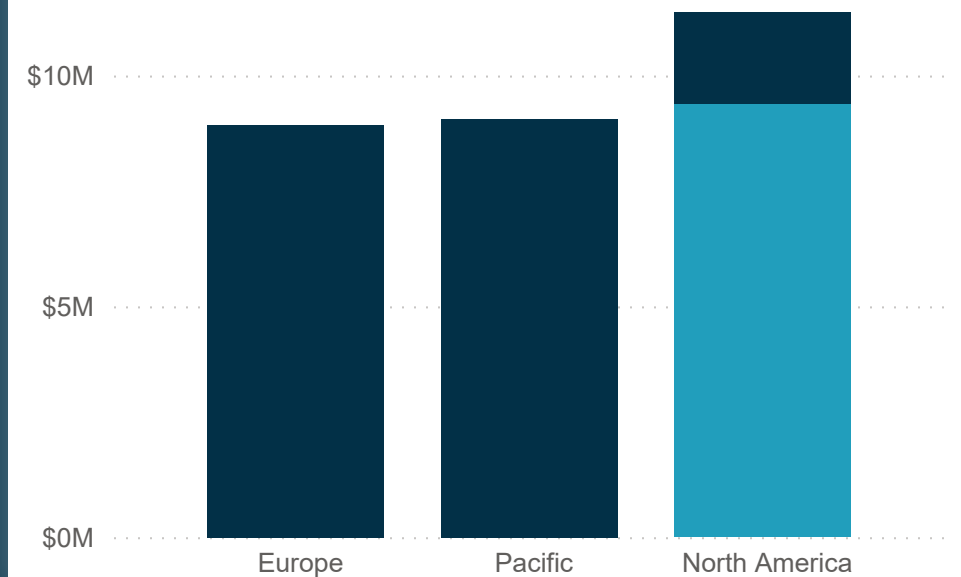


Occupation by Yearly Income



Sales by Region

In US Outside of US





CUSTOMER OCCUPATION

Country

All

\$421M

IncomePerPerson

63K

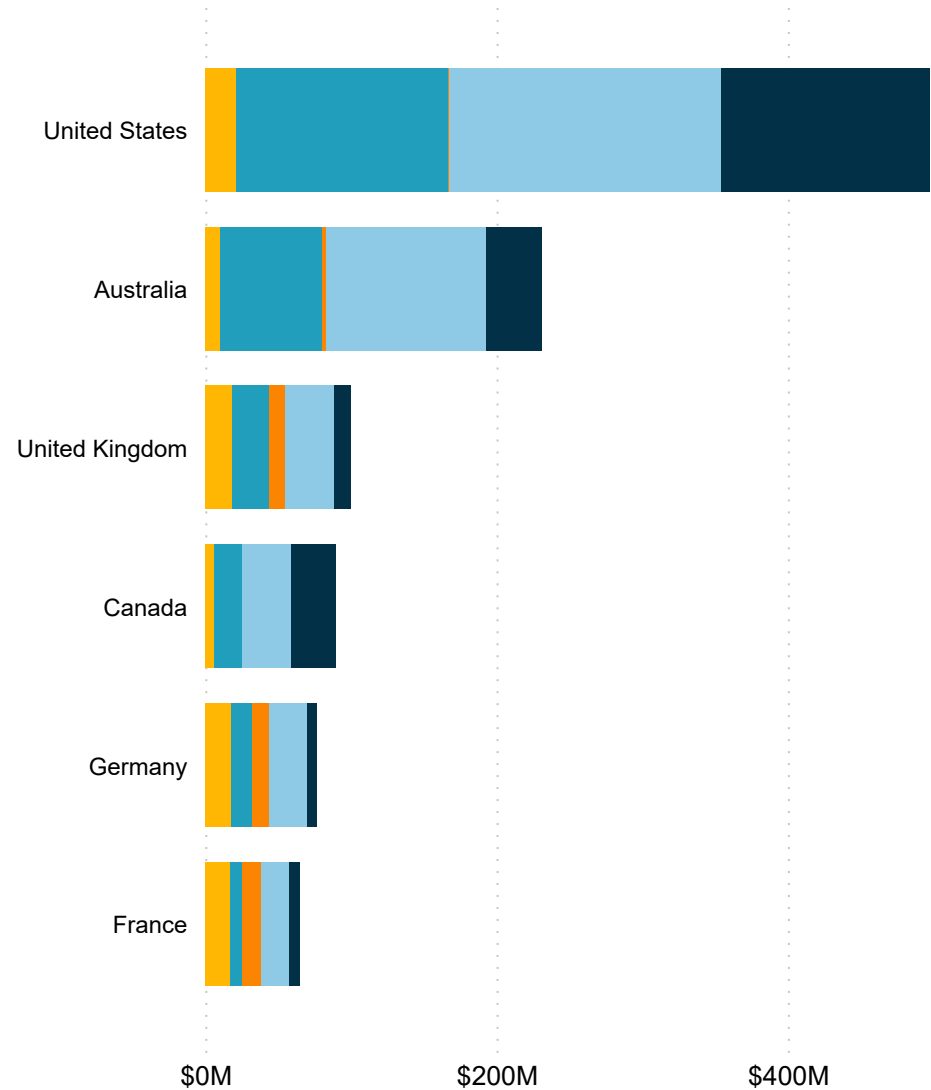
NumberOfPeople

19K

NumberOfChildren

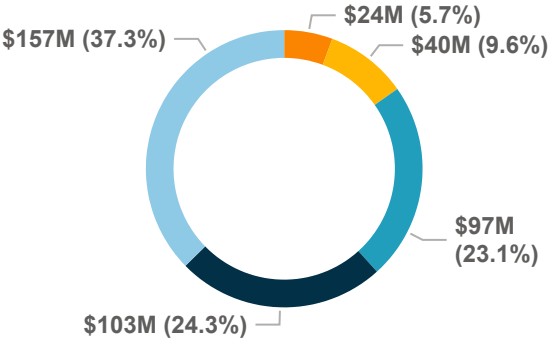
Yearly Income by Country and Occupation

● Clerical ● Management ● Manual ● Professional ● Skilled Manual



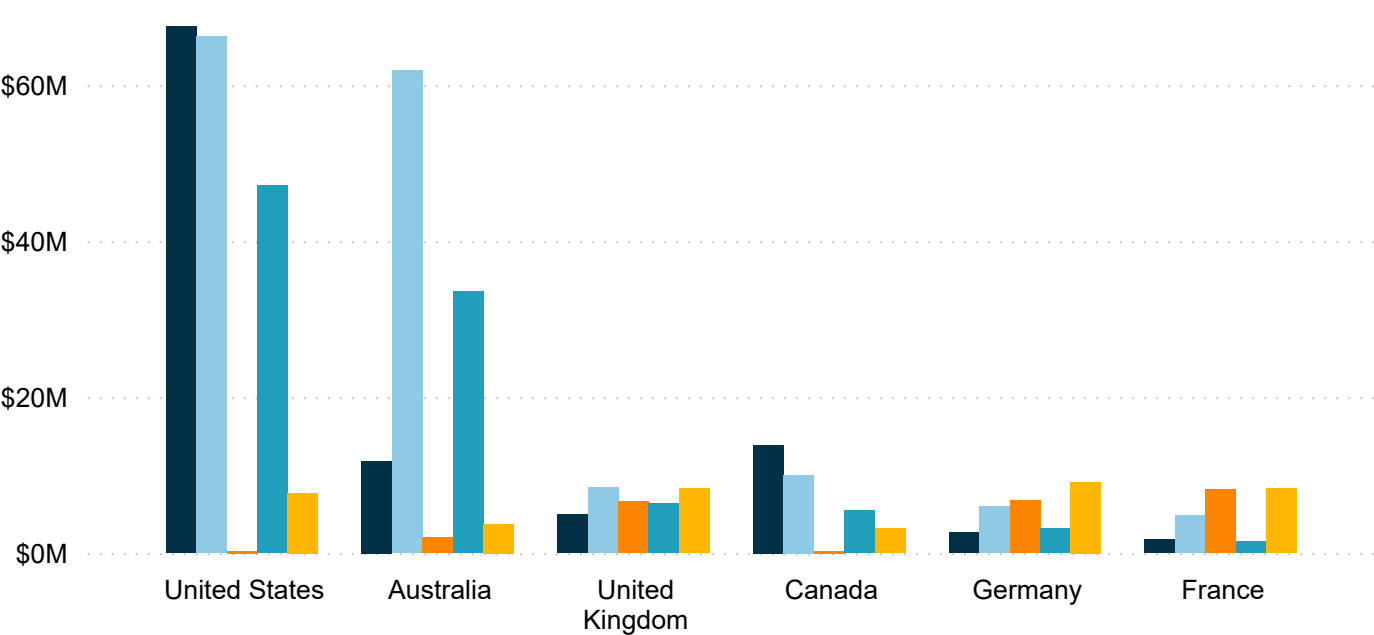
Country	Occupation	IncomePerPerson
Australia	Clerical	\$3,744
Canada	Clerical	\$3,130
France	Clerical	\$8,331
Germany	Clerical	\$9,119
United Kingdom	Clerical	\$8,316
United States	Clerical	\$7,716
Australia	Management	\$33,542
Canada	Management	\$5,463
Total		\$421,254

Income by Occupation



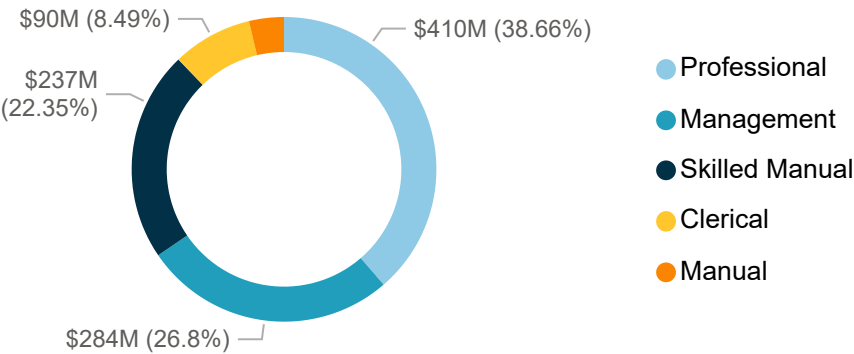
Country and Occupation

● Skilled Manual ● Professional ● Manual ● Management ● Clerical



INCOME PER COUNTRY

Income Per Person



Country	Occupation	Sum of IncomePerPerson	Yearly Income
Australia	Clerical	\$3,744,000	\$10,130,000
Australia	Management	\$33,542,000	\$70,160,000
Australia	Manual	\$1,964,000	\$2,760,000
Australia	Professional	\$61,849,000	\$109,600,000
Australia	Skilled Manual	\$11,821,000	\$38,390,000
Canada	Clerical	\$3,130,000	\$5,870,000
Canada	Management	\$5,463,000	\$19,200,000
Canada	Manual	\$128,000	\$480,000
Canada	Professional	\$10,036,000	\$33,850,000
Canada	Skilled Manual	\$13,872,000	\$30,410,000
France	Clerical	\$8,331,000	\$16,890,000
France	Management	\$1,503,000	\$8,420,000
France	Manual	\$8,185,000	\$13,140,000
France	Professional	\$4,807,000	\$19,380,000
France	Skilled Manual	\$1,755,000	\$6,900,000
Total		\$421,254,000	\$1,059,240,000

Income Per Occupations

