



NIGERIAN STUDENT DATA

73M
Students

School Level

All

Gender

All

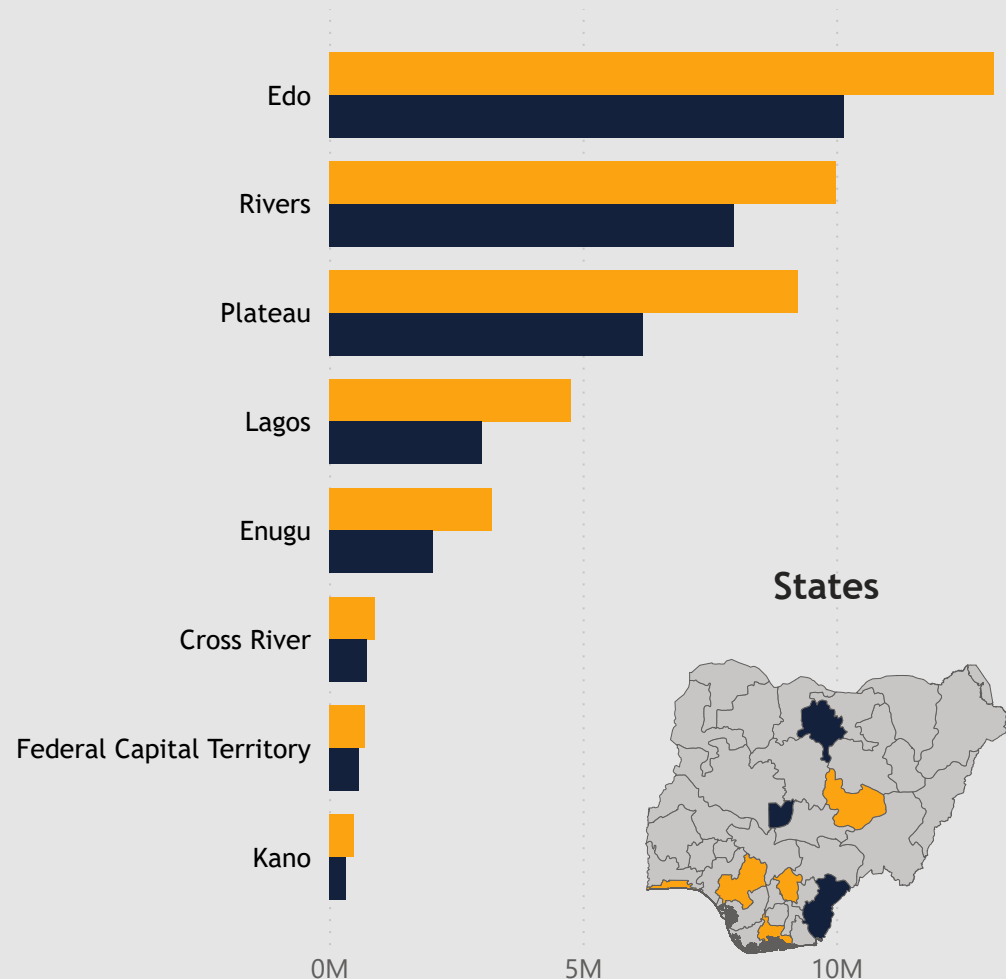
2009

2018



Students by Level

School level ● Primary ● Secondary



Key influencers Top segments

What influences Students to Increase ?

When...

...the average of Students increases by

State/territory is Edo

22.36K

State/territory is Rivers

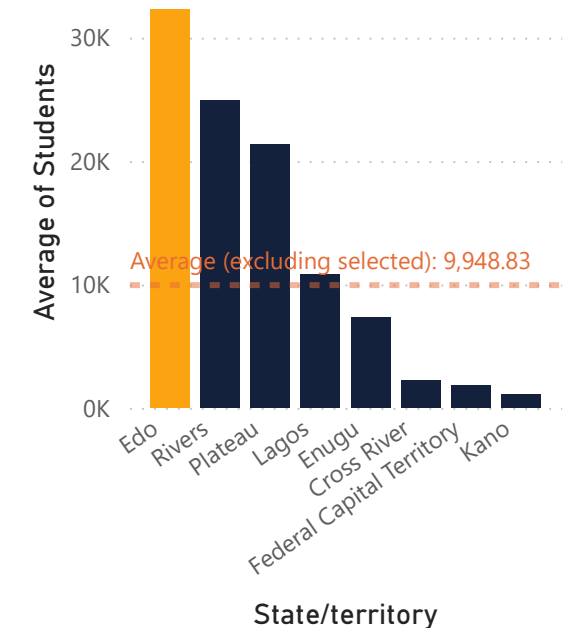
13.96K

State/territory is Plateau

9.89K

Sort by: Impact Count

← Students is more likely to increase when State/territory is Edo than otherwise (on average).



☐ Only show values that are influencers



NIGERIAN STUDENT DATA

Sector
All

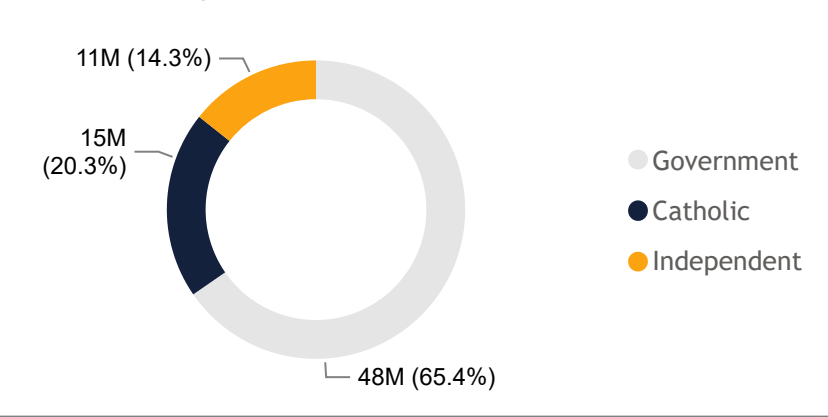
States
All

School Level
All

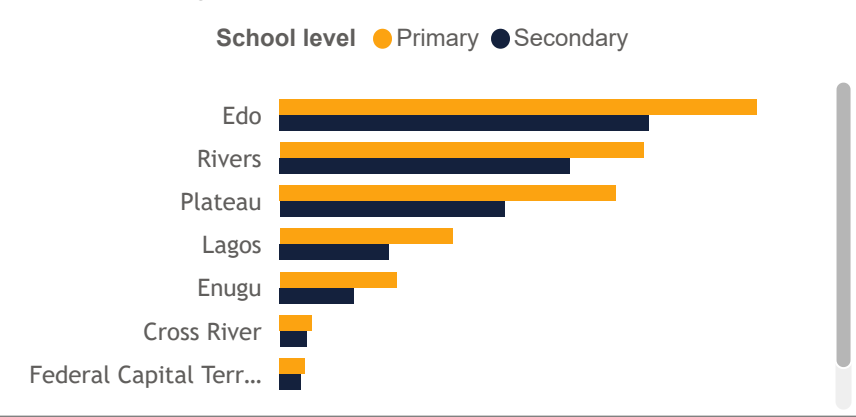
Year
All

Clear Filter

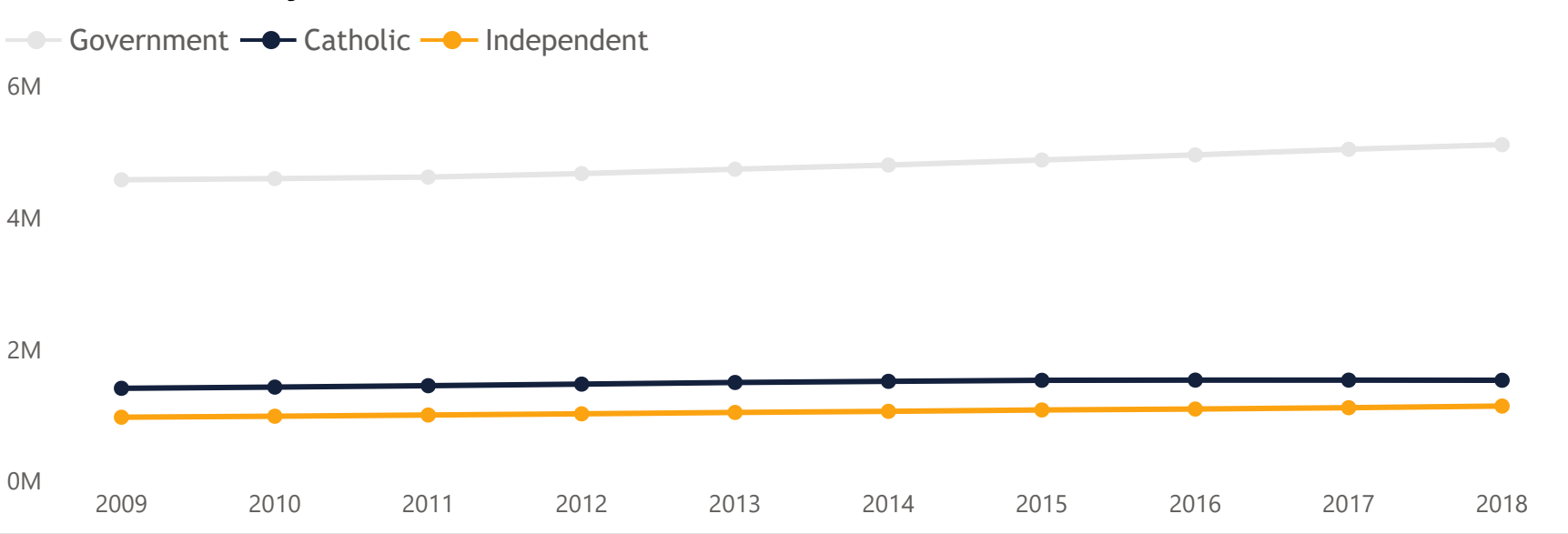
Students by Sector



Students by level



No Of Students By Sector



% Of Students By Sector

Year	Students No	% of Students	Sector
2009	118,138	0.16%	Government
2009	1,474,196	2.01%	Government
2009	334,620	0.46%	Government
2009	68,667	0.09%	Government
2009	57,331	0.08%	Government
2009	468,392	0.64%	Government
2009	977,493	1.33%	Government
2009	1,079,044	1.47%	Government
2009	28,347	0.04%	Catholic
2009	478,838	0.65%	Catholic
2009	94,609	0.13%	Catholic
2009	34,648	0.05%	Catholic
2009	9,478	0.01%	Catholic
2009	130,791	0.18%	Catholic
2009	256,574	0.35%	Catholic
2009	376,058	0.51%	Catholic
2009	18,563	0.03%	Independent
2009	272,351	0.37%	Independent
2009	88,034	0.12%	Independent
Total	73,405,425	100.00%	



Plateau

State

28.31

Students : Teachers

1.1M

Staff

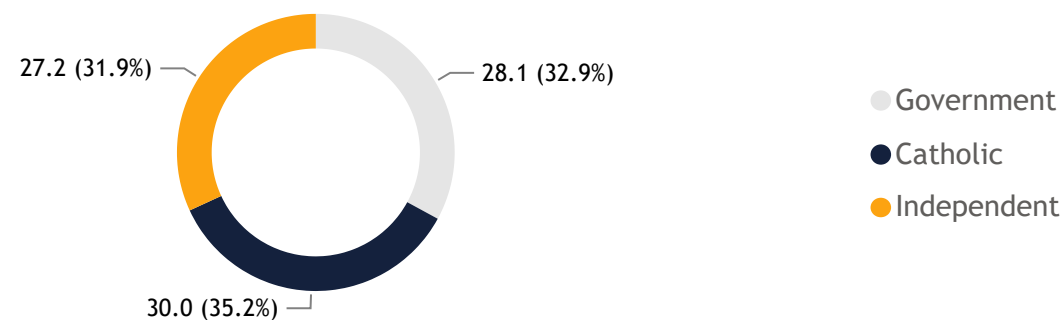
School Level

All

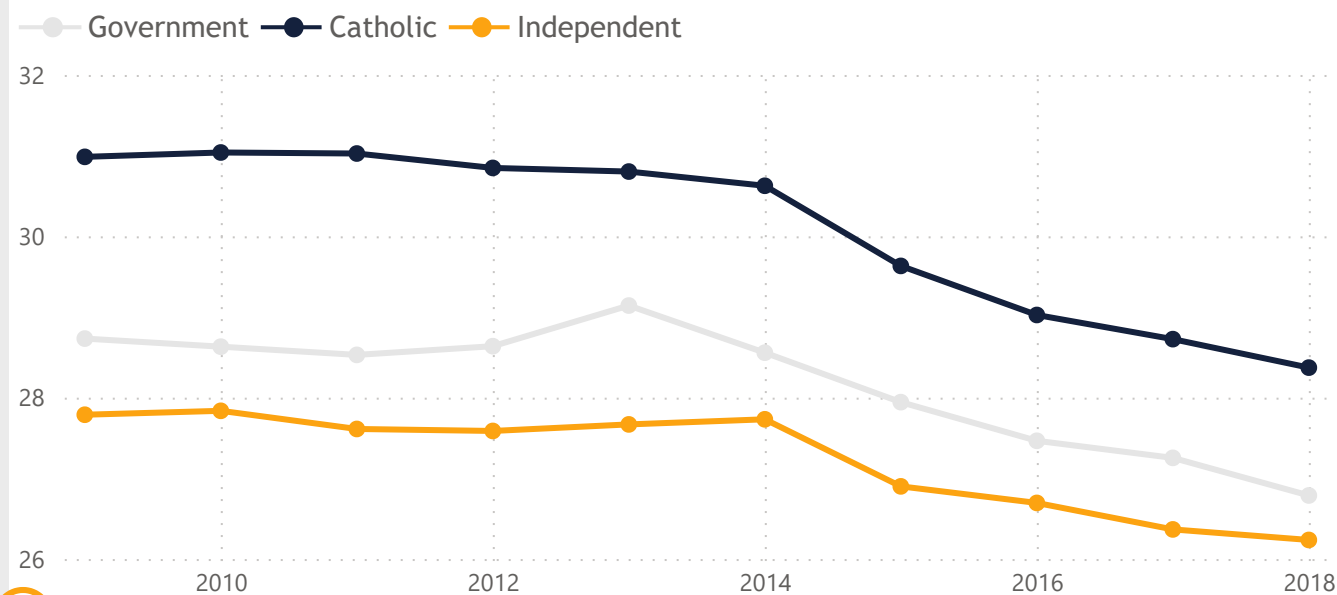
Sector

All

Students : Teachers by Sector



Students : Teachers by Year and Sector



Staff by Function

