

 [Guilherme-Bodart / ComercioEletronicoFront](#)

Code

Issues

Pull requests

Actions

Projects

Wiki

Security

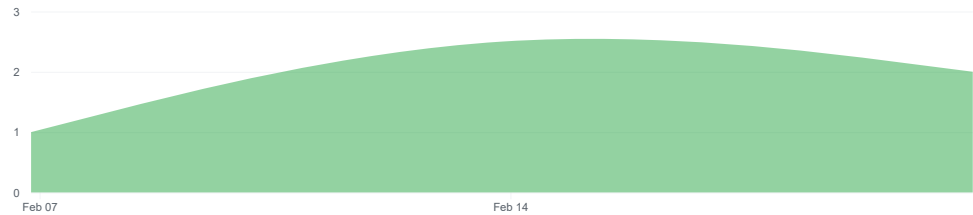
Insights


- Pulse
- Contributors
- Community
- Traffic
- Commits
- Code frequency
- Dependency graph
- Network
- Forks

Feb 7, 2021 – Feb 21, 2021

Contributions: Commits ▾

Contributions to main, excluding merge commits

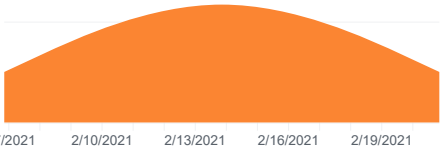




Guilherme-Bodart


#1

5 commits 3,230 ++ 233 --



This area chart shows the contribution activity of Guilherme-Bodart from February 7 to February 19, 2021. The y-axis ranges from 0 to 2. The chart shows a peak of 2 contributions around February 13, 2021, with activity starting at 1 contribution on Feb 7 and ending at 1 contribution on Feb 19.


Date	Contributions
2/7/2021	1
2/10/2021	1
2/13/2021	2
2/16/2021	1
2/19/2021	1



gmarchezi

#2

1 commit 640 ++ 524 --



This area chart shows the contribution activity of gmarchezi from February 7 to February 19, 2021. The y-axis ranges from 0 to 2. The chart shows a steady increase from 0 contributions on Feb 7 to 1 contribution on Feb 10, followed by a slight increase to 2 contributions by Feb 19.

Date	Contributions
2/7/2021	0
2/10/2021	1
2/13/2021	1
2/16/2021	1
2/19/2021	2