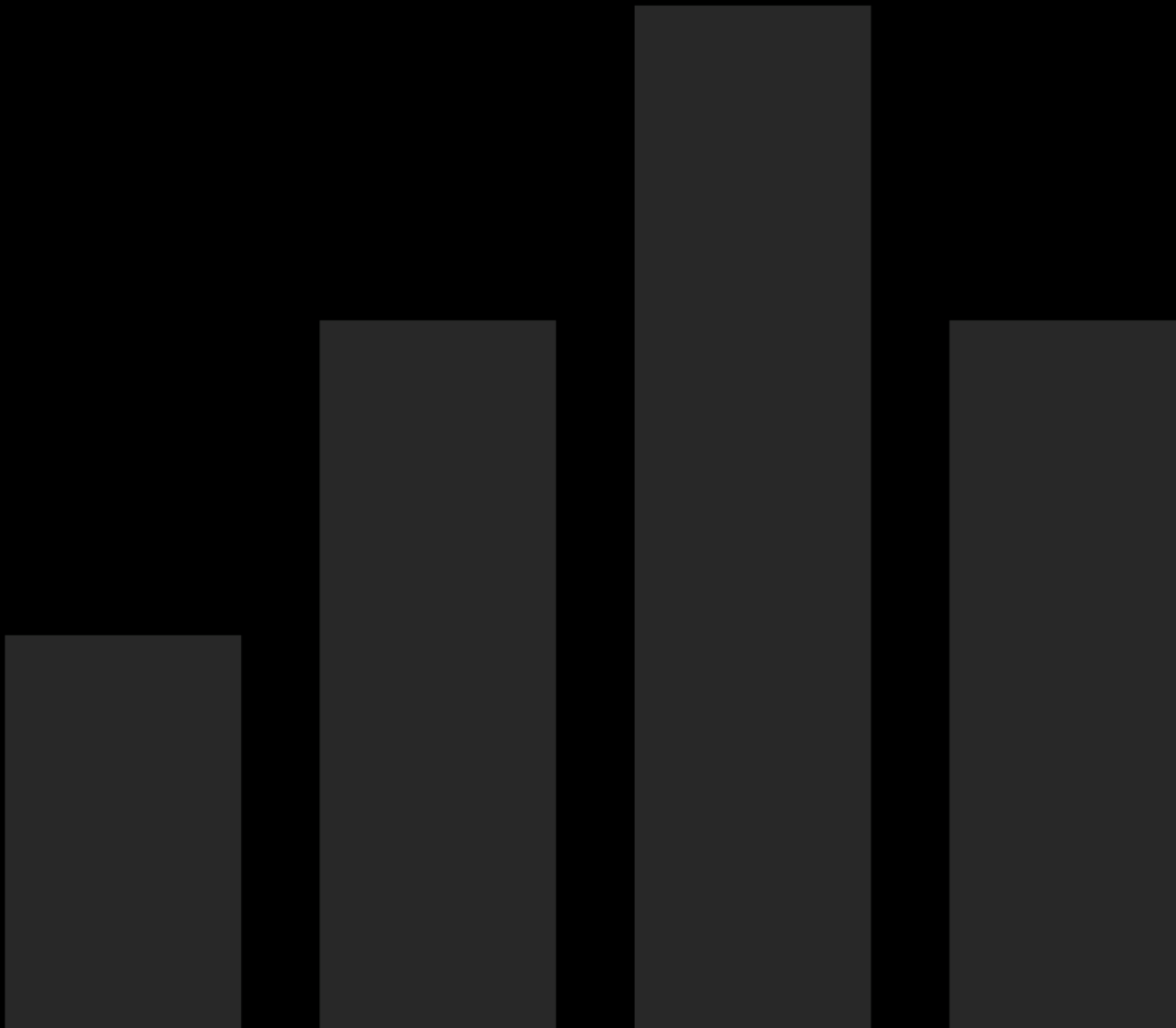


DBT-POC

Last data refresh:
3/27/2023 3:16:00 PM UTC



10.78M

Total sale amount

5.59M

Total profit (incl. unrealized)

0.51

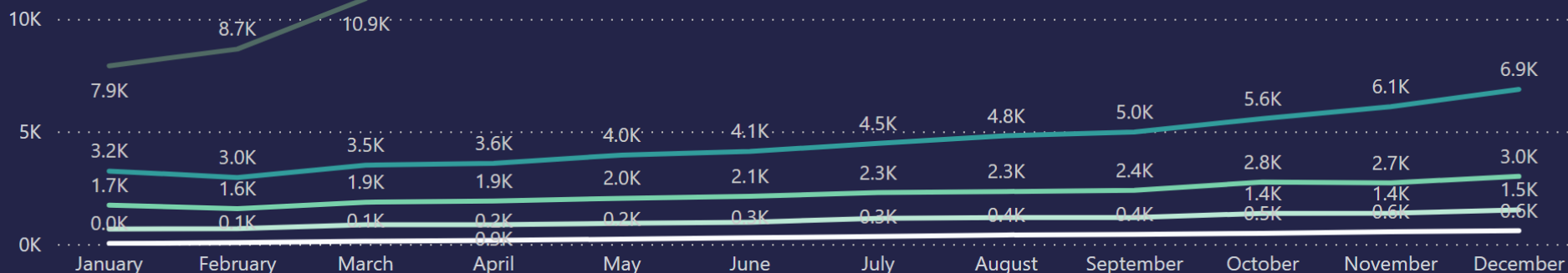
Average product margin

2.51

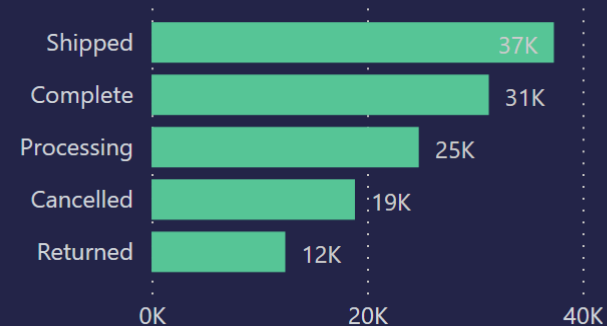
Average shipping days

MONTHLY SALES BY YEAR

Year ● 2019 ● 2020 ● 2021 ● 2022 ● 2023

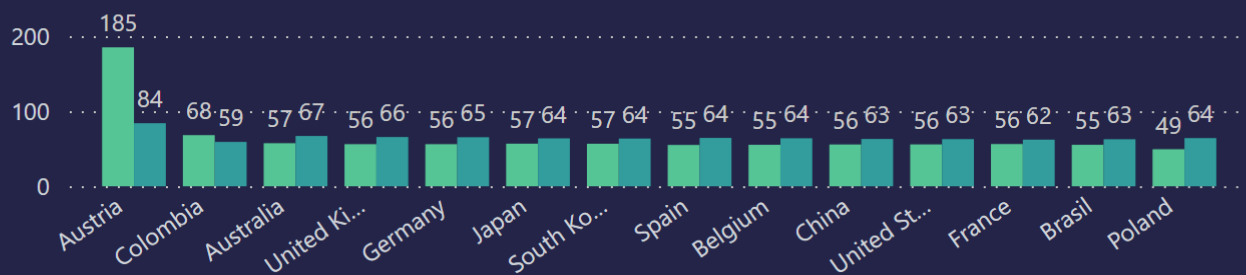


ORDERS BY STATUS



AVERAGE BASKET AMOUNT BY COUNTRY AND GENDER

GENDER ● F ● M



SALES MARGIN BY BRAND

BRAND	Count	AVG Margin
Allegra K	6.1K	0.52
Calvin Klein	3.2K	0.51
Carhartt	2.5K	0.52
Hanes	1.9K	0.51
Volcom	1.9K	0.48
Nautica	1.8K	0.51
Quiksilver	1.7K	0.46
Tommy Hilfiger	1.6K	0.52
Levi's	1.5K	0.49
Columbia	1.5K	0.54
Diesel	1.5K	0.50
Hurley	1.5K	0.47
Dockers	1.5K	0.53
Wrangler	1.3K	0.47
Speedo	1.2K	0.49
Dickies	1.1K	0.51
American Apparel	1.1K	0.51
7 For All Mankind	1.1K	0.47
Lucky Brand	1.1K	0.48
Champion	1.1K	0.54
SmartWool	1.0K	0.51
Motherhood	1.0K	0.56
Maternity	1.0K	
O'Neill	1.0K	0.46
FineBrandShop	1.0K	0.53
DC	0.9K	0.48
Total	124.8K	0.51

YEAR SLICER

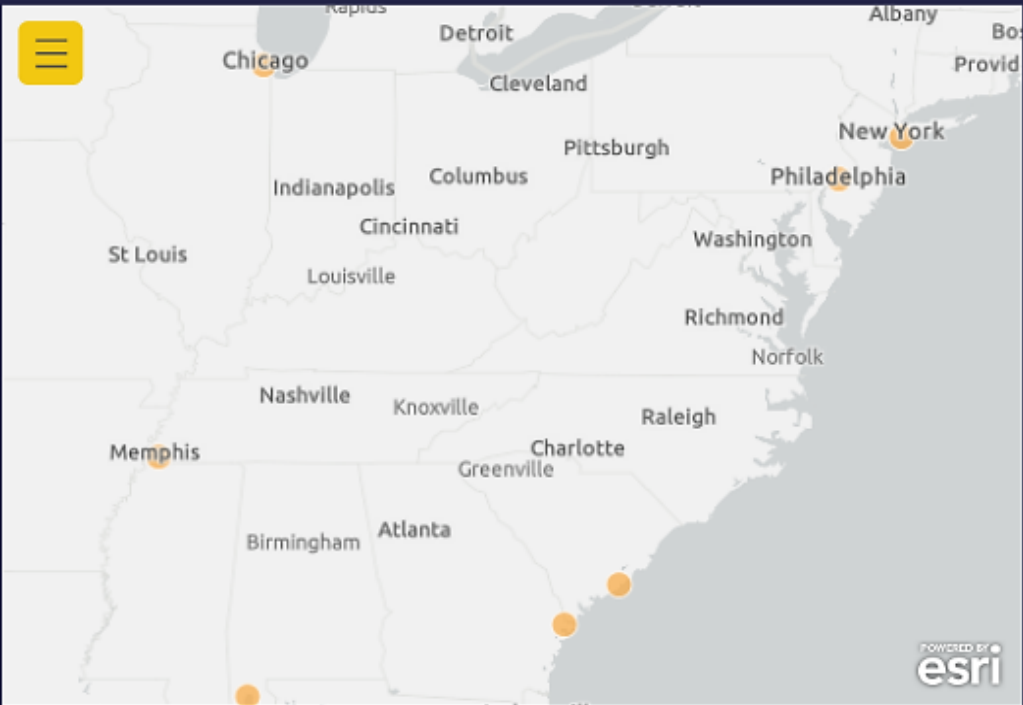
All

▼

Memphis TN (40.9K)

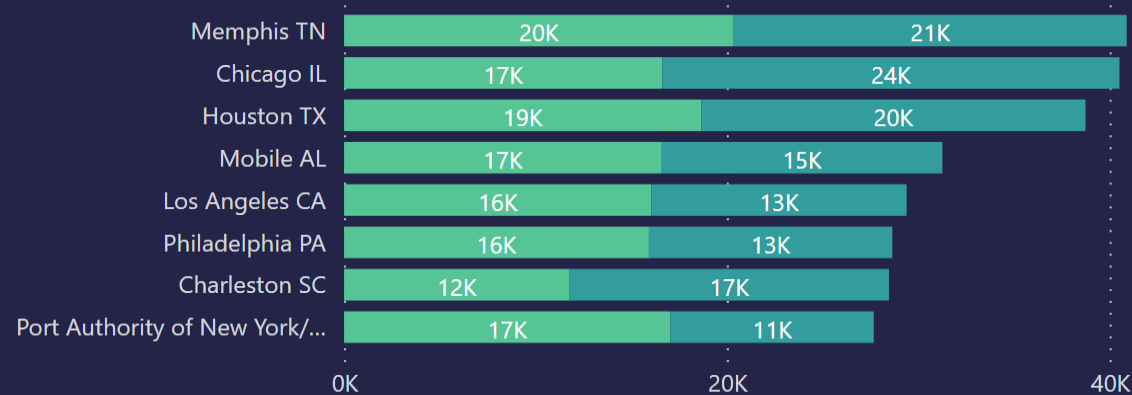
Location with most stock

WAREHOUSE MAP



STOCK BY WAREHOUSE LOCATION

DEPARTMENT ● Men ● Women



STOCK BY PRODUCT CATEGORY

Intimates	Fashion Hoodies & ...	Shorts	Outerwear & ...	Pants	Socks	Dre...	Suit...
22.19K	20.09K	18.92K	15.36K				
Jeans	Swim	Sweaters	Active	12.18K	10.86K	9.25K	9.11K
21.79K	19.18K	18.80K	15.27K	Maternity	Socks & ...	Blazer...	
Tops & Tees	Sleep & Lounge	Accessories	Underwear	8.71K	Pants & C...	Sk...	
20.12K	19.12K	16.86K	12.48K	Plus	Leggings	3.4...	
				7.17K			

STOCK BY BRAND AND DEPARTMENT

DEPARTMENT ● Men ● Women

