

Adbhutham Restoration

APOLLO

July -2024

PREPARED BY

Taashee Linux Services Pvt. Ltd.



LOGY
lipiscing



+91 99899 23143



www.taashee.com
info@taashee.com



Adbhutam Restoration Drill

Date: 07/02/2024

Server 1: Adbhutam_App_Restoration_07-02-2024

Instance ID: i-0397caf6c5e3f32b2

Storage: 650

Volumes: 2

Snapshots:

Latest snapshots used to create.

Snapshots date: 2024/07/01 00:21 GMT+5:30

Server 2: Adbhutam_DB_Restoration-07-02-2024

Instance id: i-00e76b8c9e19a0d1d

Storage: 3600

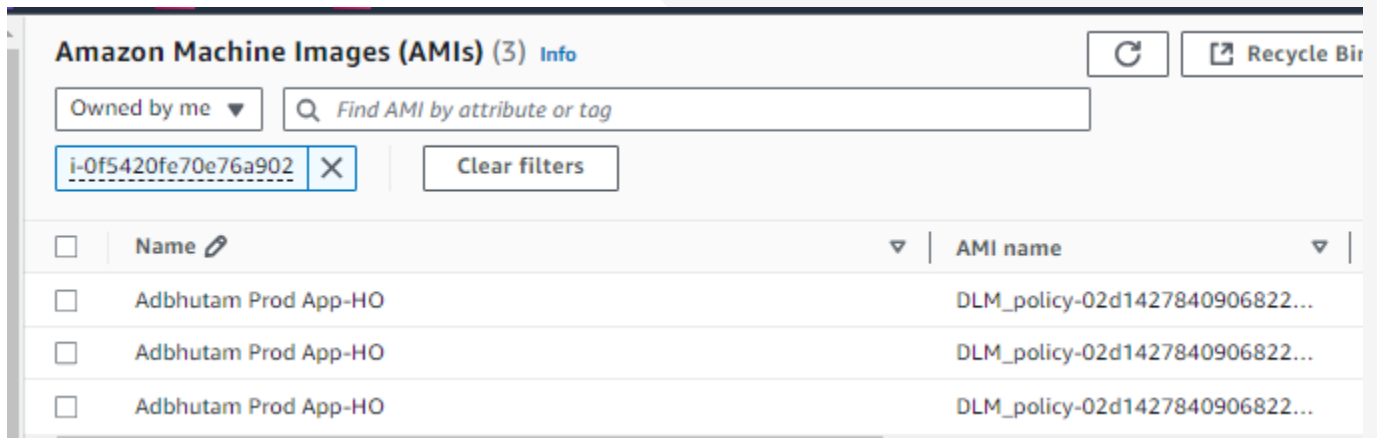
Volume: 6

Steps:

1. Check how many volumes are attached to that instance
2. Go to AMI and find the latest snapshot of that instance using instance ID 3.

Launch the AMI

1. Adbhutam Prod APP-HO



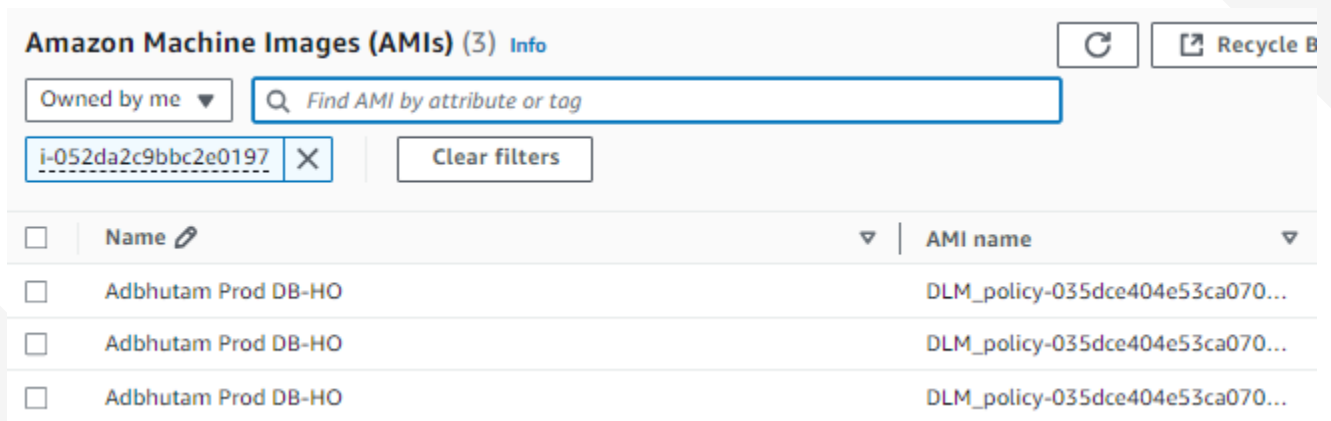
Amazon Machine Images (AMIs) (3) Info

Owned by me ▼ Find AMI by attribute or tag

i-0f5420fe70e76a902 X Clear filters

<input type="checkbox"/>	Name	AMI name
<input type="checkbox"/>	Adbhutam Prod App-HO	DLM_policy-02d1427840906822...
<input type="checkbox"/>	Adbhutam Prod App-HO	DLM_policy-02d1427840906822...
<input type="checkbox"/>	Adbhutam Prod App-HO	DLM_policy-02d1427840906822...

2. Adbhutam Prod DB-HO




Amazon Machine Images (AMIs) (3) Info

Owned by me ▼ Find AMI by attribute or tag

i-052da2c9bbc2e0197 X Clear filters

<input type="checkbox"/>	Name	AMI name
<input type="checkbox"/>	Adbhutam Prod DB-HO	DLM_policy-035dce404e53ca070...
<input type="checkbox"/>	Adbhutam Prod DB-HO	DLM_policy-035dce404e53ca070...
<input type="checkbox"/>	Adbhutam Prod DB-HO	DLM_policy-035dce404e53ca070...




Adbhutam_App_Restoration_02-07-24

<input checked="" type="checkbox"/>	Name 	Instance ID	Instance state	Instance type
<input checked="" type="checkbox"/>	Adbhutham-APP-restoration-02/07/24	i-0397caf6c5e3f32b2	Running	c5.9xlarge


i-0397caf6c5e3f32b2 (Adbhutham-APP-restoration-02/07/24)

[Details](#) |
 [Status and alarms](#) |
 [Monitoring](#) |
 [Security](#) |
 [Networking](#) |
 [Storage](#) |
 [Tags](#)

▼ Instance summary [Info](#)

Instance ID  i-0397caf6c5e3f32b2 (Adbhutham-APP-restoration-02/07/24)	Public IPv4 address  3.108.57.15 open address	Private IPv4 addresses  10.1.1.161
--	---	--




Adbhutam_DB_Restoration-02-07-24

<input checked="" type="checkbox"/>	Name 	Instance ID	Instance state	Instance type
<input checked="" type="checkbox"/>	Adbhutham-Db-Restoration-02/07/24	i-00e76b8c9e19a0d1d	Running	c5.4xlarge

i-00e76b8c9e19a0d1d (Adbhutham-Db-Restoration-02/07/24)

[Details](#) |
 [Status and alarms](#) |
 [Monitoring](#) |
 [Security](#) |
 [Networking](#) |
 [Storage](#) |
 [Tags](#)

▼ Instance summary [Info](#)

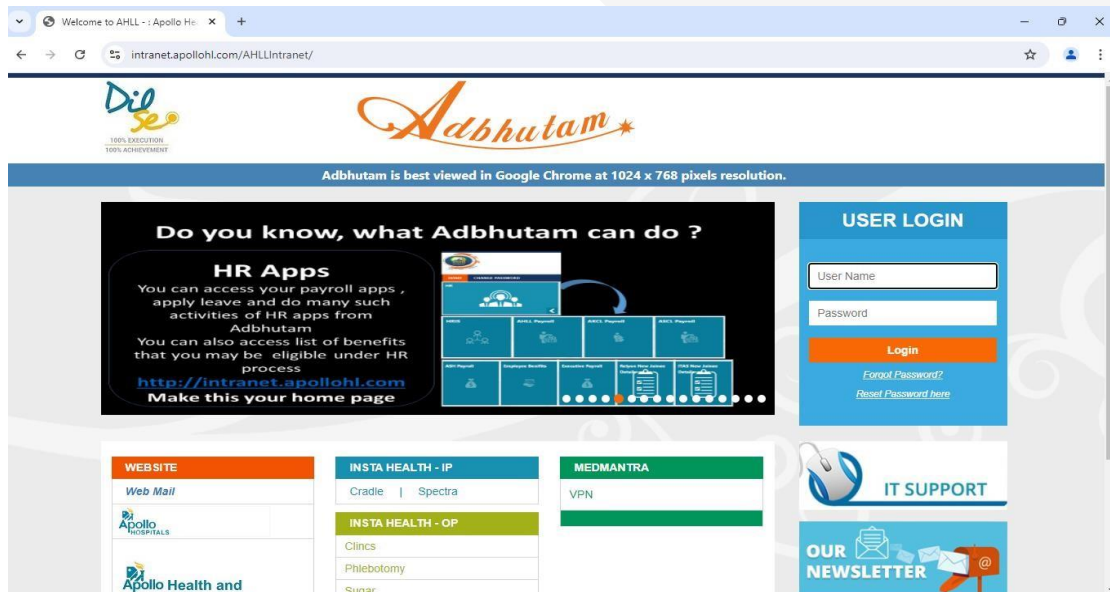
Instance ID  i-00e76b8c9e19a0d1d (Adbhutham-Db-Restoration-02/07/24)	Public IPv4 address  3.109.145.33 open address	Private IPv4 addresses  10.1.1.143
---	--	--

After launching the Instance whitelist the IP's vice versa in security groups

Observations:

1. Snapshots are restored without any challenges
2. Connections are properly established.

URL: <https://intranet.apollohl.com/AHLLIntranet/>



Result:

Snapshots are restored and Application & Database is working fine.