

# Locust Test Report

During: 5/4/2023, 11:36:04 - 5/4/2023, 11:44:09

Target Host: http://localhost/

Script: locustfile.py

[Download the Report](#)

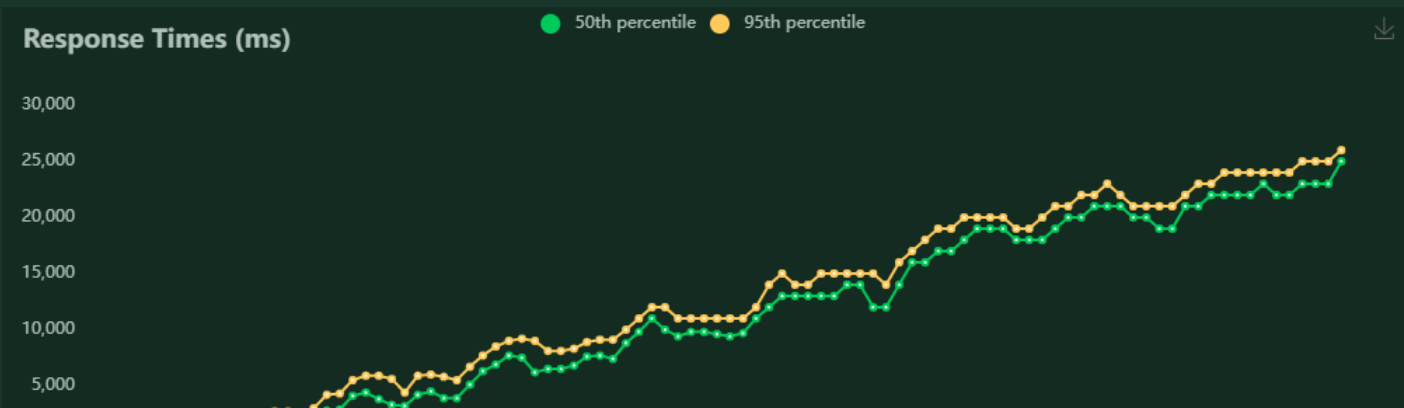
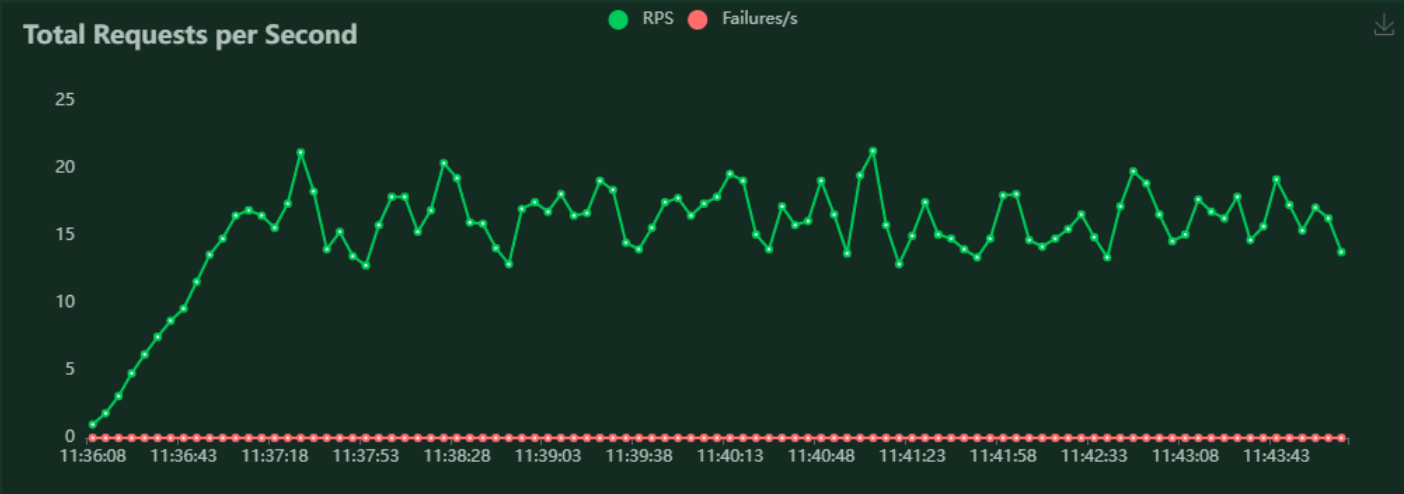
## Request Statistics


Method	Name	# Requests	# Fails	Average (ms)	Min (ms)	Max (ms)	Average size (bytes)	RPS	Failures/s
GET	/	2517	0	11248	5	25223	548	5.2	0.0
POST	/feedback	2584	0	11372	5	25289	548	5.3	0.0
POST	/predict	2475	0	12667	160	26828	73	5.1	0.0
Aggregated		7576	0	11754	5	26828	392	15.6	0.0

## Response Time Statistics

Method	Name	50%ile (ms)	60%ile (ms)	70%ile (ms)	80%ile (ms)	90%ile (ms)	95%ile (ms)	99%ile (ms)	100%ile (ms)
GET	/	10000	13000	18000	20000	22000	23000	25000	25000
POST	/feedback	10000	13000	18000	20000	22000	22000	25000	25000
POST	/predict	12000	15000	19000	21000	23000	24000	26000	27000
Aggregated		11000	14000	18000	20000	22000	23000	25000	27000

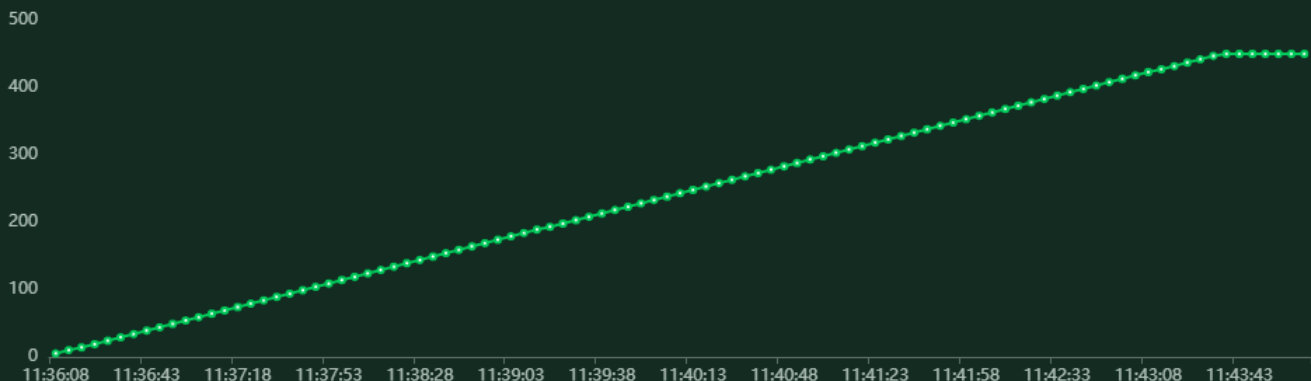
## Charts





## Number of Users

● Users



## Final ratio

### Ratio per User class

- 100.0% APIUser
  - 33.3% index
  - 33.3% predict
  - 33.3% feedback

### Total ratio

- 100.0% APIUser
  - 33.3% index
  - 33.3% predict
  - 33.3% feedback