

Where Are You?

Draw a line to connect each picture with the right word.

1.




below

2.



in

3.



in front

4.



out

5.



above

6.



behind

1. in 2. out 3. below 4. above 5. behind 6. in front

Where Are You?

Read the words and sentences. Fill in the blanks for each sentence with the correct word or phrase.

in

out

on top

under

behind

in front

1. The boy is _____ the chest.
2. The girl is _____ of the chest.
3. The boy _____ the bed.
4. The girl is _____ of the bed.
5. The boy is _____ the bookcase.
6. The girl is _____ of the bookcase.

Where Are You?

Put the words in the correct order to make a sentence.
Then color the picture!

places

I

in

many

hide

can



I can hide in many places.


Where Are You?

Where do you like to hide?

Write three ideas.

1. _____ 2. _____ 3. _____

Draw a picture for your story.



Write your story.

I like to hide _____

Where Are You?

Cut out the pictures and the words. Match the picture cards with the word cards. Then turn the cards over for a game of concentration.




he is behind



she is in front



he is high



she is low

Where Are You?

Cut out the pictures and the words. Match the picture cards with the word cards. Then turn the cards over for a game of concentration.




he is on
the right



she is on
the left



he is near



she is far