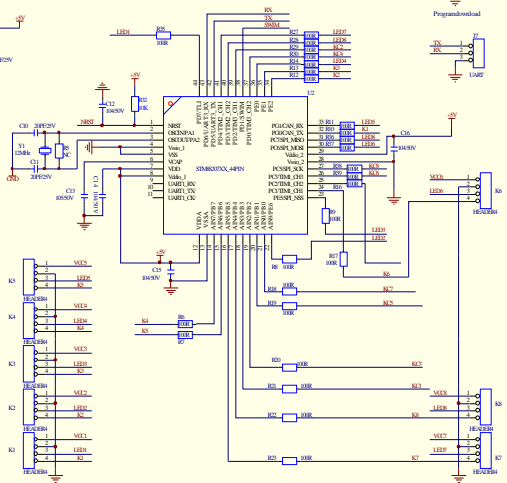
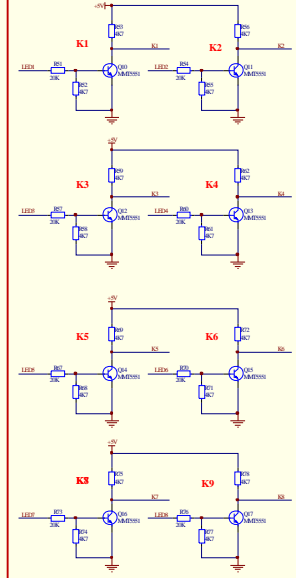


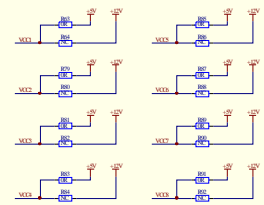
对应插座接5V触摸板时NC,接近开关是贴



对应插座接接近开关时NC

- K1 — R35
- K2 — R8
- K3 — R9
- K4 — R14
- K5 — R11
- K6 — R37
- K7 — R27
- K8 — R36

接近开关、触摸板供电电压选择



灯带供电电压选择

