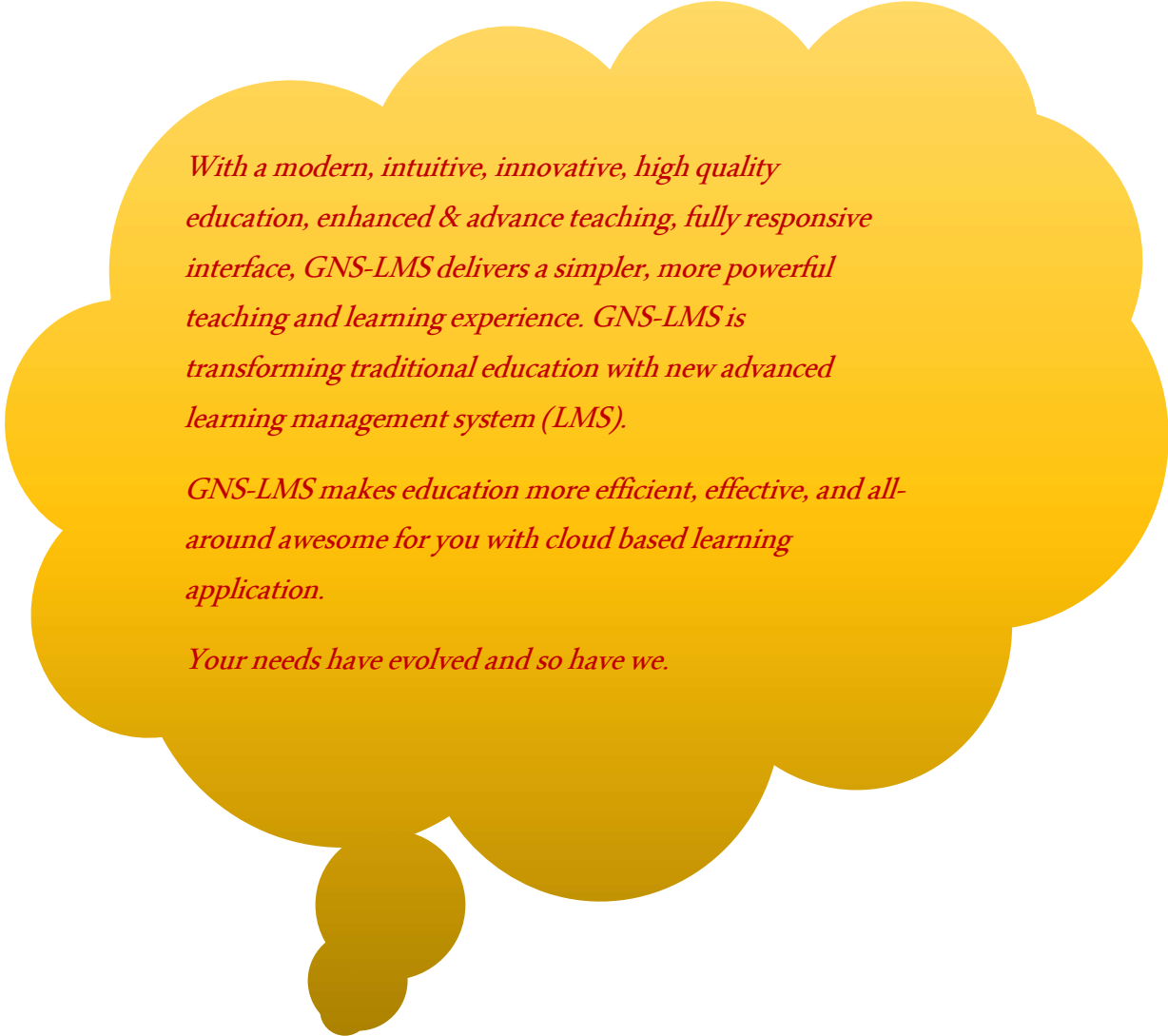


## *GNS-LMS (Learning Management System)*



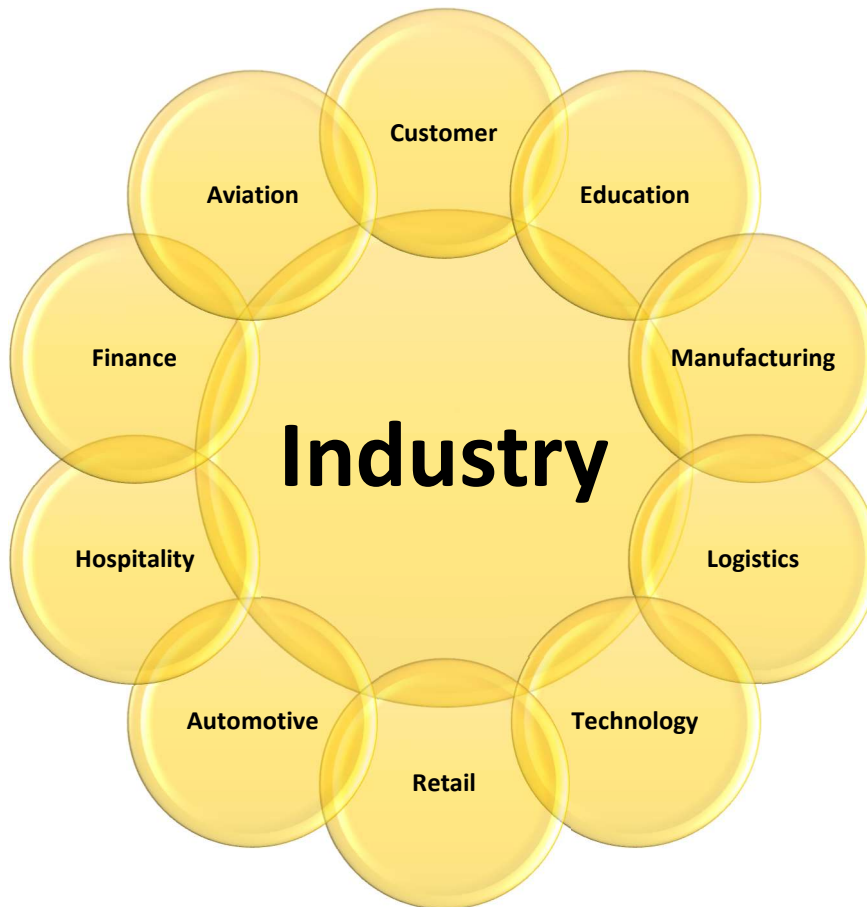
*With a modern, intuitive, innovative, high quality education, enhanced & advance teaching, fully responsive interface, GNS-LMS delivers a simpler, more powerful teaching and learning experience. GNS-LMS is transforming traditional education with new advanced learning management system (LMS).*

*GNS-LMS makes education more efficient, effective, and all-around awesome for you with cloud based learning application.*

*Your needs have evolved and so have we.*

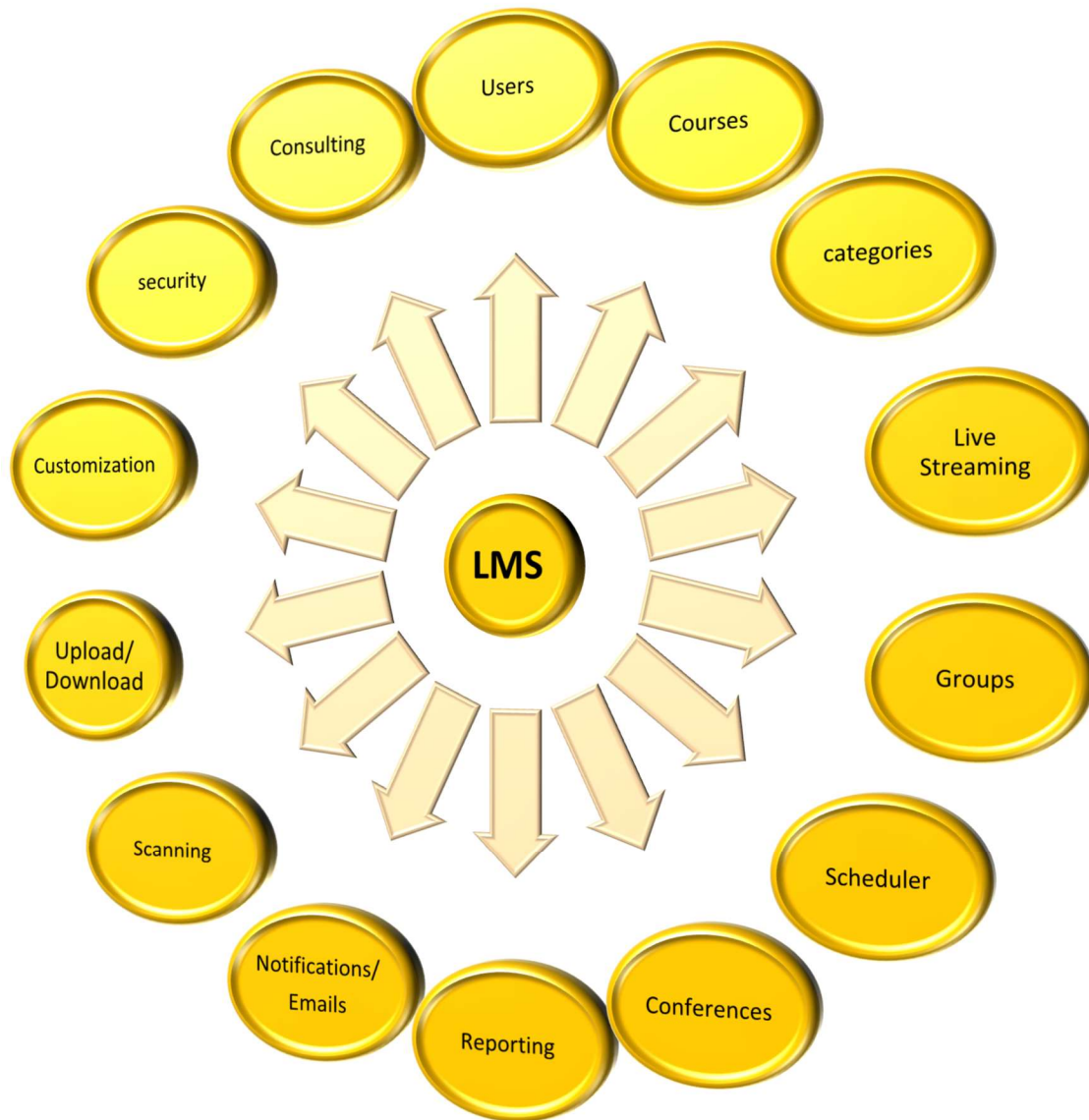
## ***GNS-LMS (Learning Management System)***

*GNS-LMS can be utilized more effectively and easily at every sector.....*



## *GNS-LMS (Learning Management System)*

### *GNS-LMS offers.....*



## *GNS-LMS (Learning Management System)*

### Users

Super-admin can only create users for Admin, Trainer and Trainees.

Super-admin and admin can update or delete the existing Trainer or trainee users.

Admin can create categories and subcategories.

Super admin or admin user can only reset passwords for Trainer and trainee users.

Super admin or admin user can send notification regarding application to all other users (like updates).

Admin and Trainer user can add/modify/delete the courses.

Admin and Trainer user can add/modify/delete the groups.

Trainer user can add/modify/delete assignments, quizzes, examinations, and any other document.

Trainer and Admin user can set calendar with schedule.

Admin and Trainer user can create or modify reports but cannot delete any report. Only super admin can delete the reports.

Trainee user only have access to read the report.

Trainee user can only appear for assignments, quizzes, and exams.

Admin & trainer user can initiate live streaming.

Trainee user can attend the live streaming.

Admin and trainer user can handle all the notification options.

Trainee user can jump in live class to ask queries.

Super admin and admin should control recovery option.

Super admin and admin can manage account settings for all other users.

## *GNS-LMS (Learning Management System)*

### Courses

Create your own courses and can be modified at any time.

Use YouTube videos or import any videos to your courses.

Check course completion progress on the go.

Scan the pages and upload it in your courses.

Assign courses to all or to selective persons.

Update course contents at your will.

Announcement on trainee dashboard on course creation.

Use same course multiple times for many audiences.

Schedule the course

Completion dates for trainees in Calendar.

Get feedback on course contents for better improvement.

Trainer can add their remarks for course completion.

Import existing courses from multiple resources.

Initiate conference within group or with multiple groups.

You can create the course repository.

## *GNS-LMS (Learning Management System)*

### Assignments

Create multiple assignments for trainees to check their understanding of courses.

Set reminders for trainees to complete the assignments in time.

Scan and Upload the question papers created in notebook.

Trainees can also scan and upload the answer sheet.

Create online question paper set like google form.

Add progress report of assignment results for future references.

Easily update the assignment contents before publishing it.

### Categories

Add subjects or topics as many as you want like accounting, mathematics, material medica etc.

Differentiate subject based on the groups like standards & divisions in school or universities.

Update categories or add categories at any time.

Add subcategories based on the subject or topic.

You can add categories like corporate, government or private etc.

## *GNS-LMS (Learning Management System)*

### Groups

---

Create multiple groups of trainees and add them in discussion forum.

---

Take notes of discussions for future references.

---

Create quizzes for trainees for joyful learning.

---

Appreciate trainees or groups efforts by awarding them with virtual medals.

---

Publish the quizzes or group discussions for others.

---

Let trainees See Their Quiz Responses (Incorrect Questions Will Be Marked in Student Feedback)

---

Let Students See the Correct Answers of Quizzes.

---

Allow switching of trainees within groups.

---

### Scheduler

---

After adding courses or assignments assign it to trainee and set goal to complete it in stimulated period.

---

You can add reminders in calendar to complete the tasks.

---

Update the schedule at any time and set new goal for trainees.

---

Set goal for groups or selected trainees in calendar.

---

Schedule exams, quizzes, discussions, or conferences in calendar.

---

Track the goals set for trainees in Calendar.

---

You can reschedule the exams, quizzes, discussions, or conferences in calendar for groups, selected trainees or for single person as well.

---

## *GNS-LMS (Learning Management System)*

### Live Streaming

---

Teach the trainees using black board and show it by live streaming.

---

Groups, selected trainees, or single trainee can join the live classes.

---

Trainees can ask their queries in between the live classes by just raising hand.

---

Trainer can keep watch on trainees in live classes by just selecting name from the attendees.

---

Trainer or trainee can record the live streaming for future references and add it in repository.

---

Trainer can first record the class and then publish it for trainees.

---

Trainer can add or remove trainee or multiple trainees in between the live streaming.

---

Trainer should have whole control of live class and can mute or unmute the microphones of single trainee or whole group.

---

Trainer can create/modify/delete group for live classes.

---



## *GNS-LMS (Learning Management System)*

### Reporting

Trainer can add reports for the progress of courses, assignments, quizzes attended, examination marks etc.

Summary of all the reports can be added on trainee's dashboard.

Trainer can add their remarks or notes for each trainee or multiple trainees on each report or multiple report.

Trainee or parents can add their feedback or add remarks on progress report.

Trainer can manually add or update the report of trainee or multiple trainees.

Report can be created separately for courses completion, exam results, quizzes attended etc.

Trainer can get the consolidated report of all the tasks for each trainee or groups of trainees in one go.

### Notifications

Notification can be set on course creation, on allocation assignments or on uploading progress report.

Reminders should be set as a part of notification to remind trainee to complete the task.

Notification can be sent on trainee's dashboard on adding remarks or notes by trainer.

Notification can be sent on trainer's dashboard on adding feedback or remarks by trainee.

Trainer or trainee can delete notification only after addressing it and read notification can be sent on sender's dashboard.

## *GNS-LMS (Learning Management System)*

### Data Transfer

All the users can upload the contents as per their role access.

Admin and Trainer user can upload books, videos, reference links or files and publish it for trainee users.

Admin and trainer user can scan any document, image's, or notes. The same can be uploaded as a part of course contents, assignments, quizzes, or exams.

Trainee user can scan the document or notes created by them and upload it while completing course, assignments, or exams.

Trainee user can download only those documents which can allowed them to download.