

Critical Care Services Ontario (CCSO) COVID-19 Daily Report

Adult Critical Care Units (combined L3, L2 and incremental ICU) - 29th Apr 2020 (23:59:59)
Source: Critical Care Information System (CCIS)



Critical Care Census

Critical Care COVID+ Census

Critical Care PUI Census

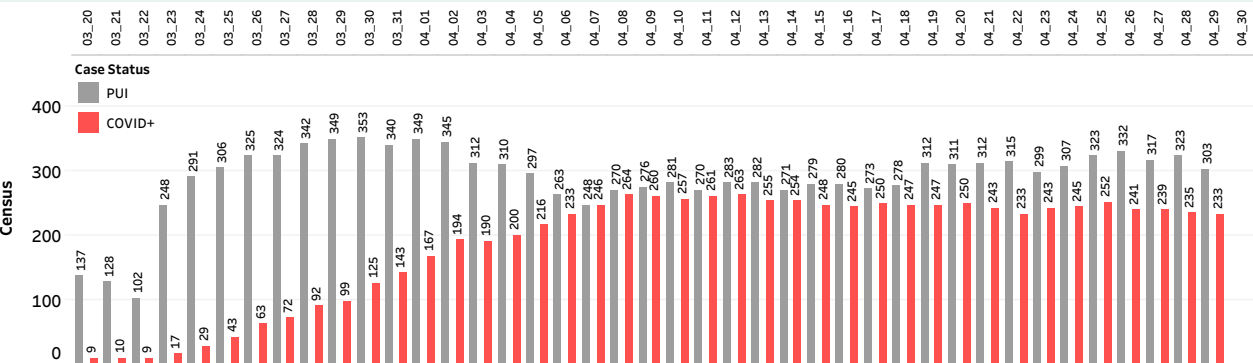
Region/LHIN Bed & Ventilator Capacity vs COVID+ and PUI Census

1,438

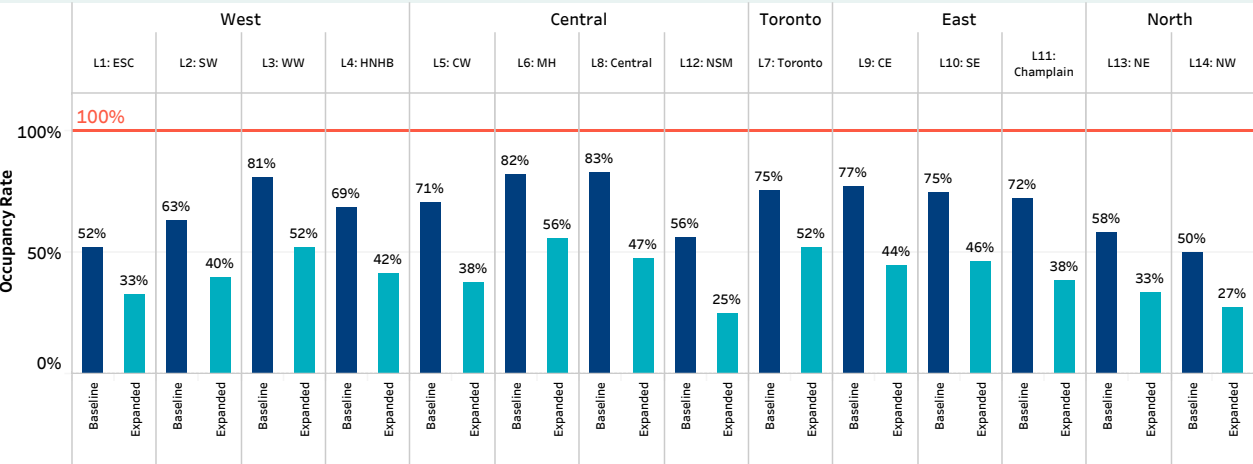
233

303

Daily Trend of Critical Care COVID+ and PUI Census



Critical Care Bed Occupancy Rate for Baseline Capacity and Expanded ICU Capacity



Region	LHIN Code	Baseline Critical care Beds	Critical Care Census	Baseline Vented Beds	Expanded Vented Beds	Critical Care Census Vented	Occupancy of Expanded Vented Beds	Critical Care PUI Census	Critical Care COVID+ Census	Census COVID+ Vented	Census PUI Vented
West	L1: ESC	87	45	73	123	20	16.3%	17	6	4	7
	L2: SW	187	118	98	209	34	16.3%	23	9	8	6
	L3: WW	98	79	58	113	31	27.4%	25	16	12	13
	L4: HNHB	271	186	172	349	62	17.8%	29	8	7	12
Central	L5: CW	68	48	26	86	31	36.0%	11	20	15	6
	L6: MH	130	107	116	178	59	33.1%	24	25	17	9
	L8: Central	153	127	130	245	76	31.0%	17	38	28	10
	L12: NSM	48	27	26	86	6	7.0%	4	3	1	1
Toronto	L7: Toronto	373	280	266	430	143	33.3%	59	69	60	30
East	L9: CE	163	126	109	230	69	30.0%	41	22	20	24
	L10: SE	103	77	57	121	25	20.7%	10	1	0	2
	L11: Champlain	199	144	119	298	42	14.1%	23	14	8	2
North	L13: NE	102	59	53	128	18	14.1%	15	2	1	3
	L14: NW	30	15	16	41	2	4.9%	5	0	0	1
Grand Total		2,012	1,438	1,319	2,637	618	23.4%	303	233	181	126

Expanded ICU Capacity means baseline critical care capacity plus incremental critical care capacity planned for pandemic.
CCSO is responsible for providing strategic oversight to CCIS. CritiCall Ontario houses CCIS and is responsible for technical implementation.
To obtain more information or provide feedback about the reports, please contact info@ccso.ca

Critical Care Services Ontario (CCSO) COVID-19 Daily Report

Paediatric and Neonatal Critical Care Units (combined L3, L2 and incremental ICU) - 29th Apr 2020 (23:59:59)
Source: Critical Care Information System (CCIS)



Paediatric Critical Care Units

Critical Care Census

50

Critical Care COVID+ Census

0

Critical Care PUI Census

7

Neonatal Critical Care Units

Critical Care Census

567

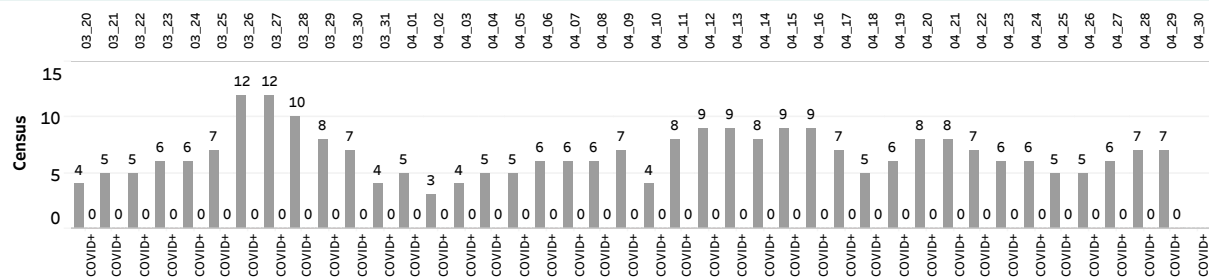
Critical Care COVID+ Census

0

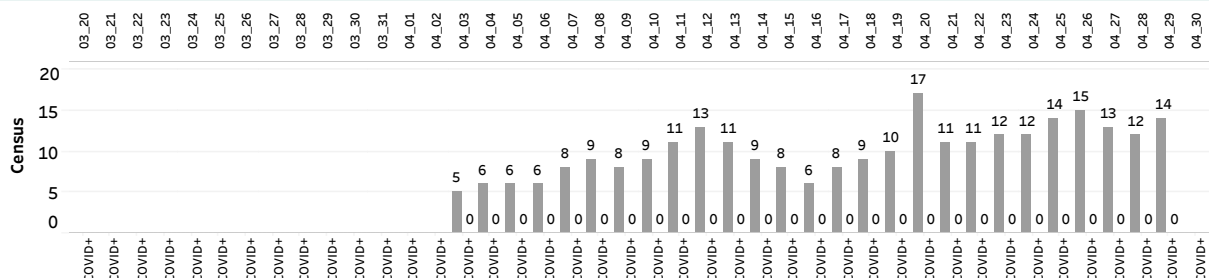
Critical Care PUI Census

14

Daily Trend of Critical Care COVID+ and PUI Census



Daily Trend of Critical Care COVID+ and PUI Census



Region/LHIN Bed & Ventilator Capacity vs COVID+ and PUI Census

Region	LHIN Code	Baseline Critical care Beds	Critical Care Census	Baseline Vented Beds	Expanded Vented Beds	Critical Care Census Vented	Occupancy of Expanded Vented Beds	Critical Care PUI Census	Critical Care COVID+ Census	Census COVID+ Vented	Census PUI Vented
West	L2: SW	12	7	12	12	0	0	0	0	0	0
	L4: HNHB	14	8	10	10	3	0	0	0	0	0
Toronto	L7: Toronto	49	31	37	42	14	0	7	0	0	5
East	L10: SE	4	0	4	4	0	0	0	0	0	0
	L11: Champlain	10	4	10	10	1	0	0	0	0	0
Grand Total		89	50	73	78	18	0	7	0	0	5

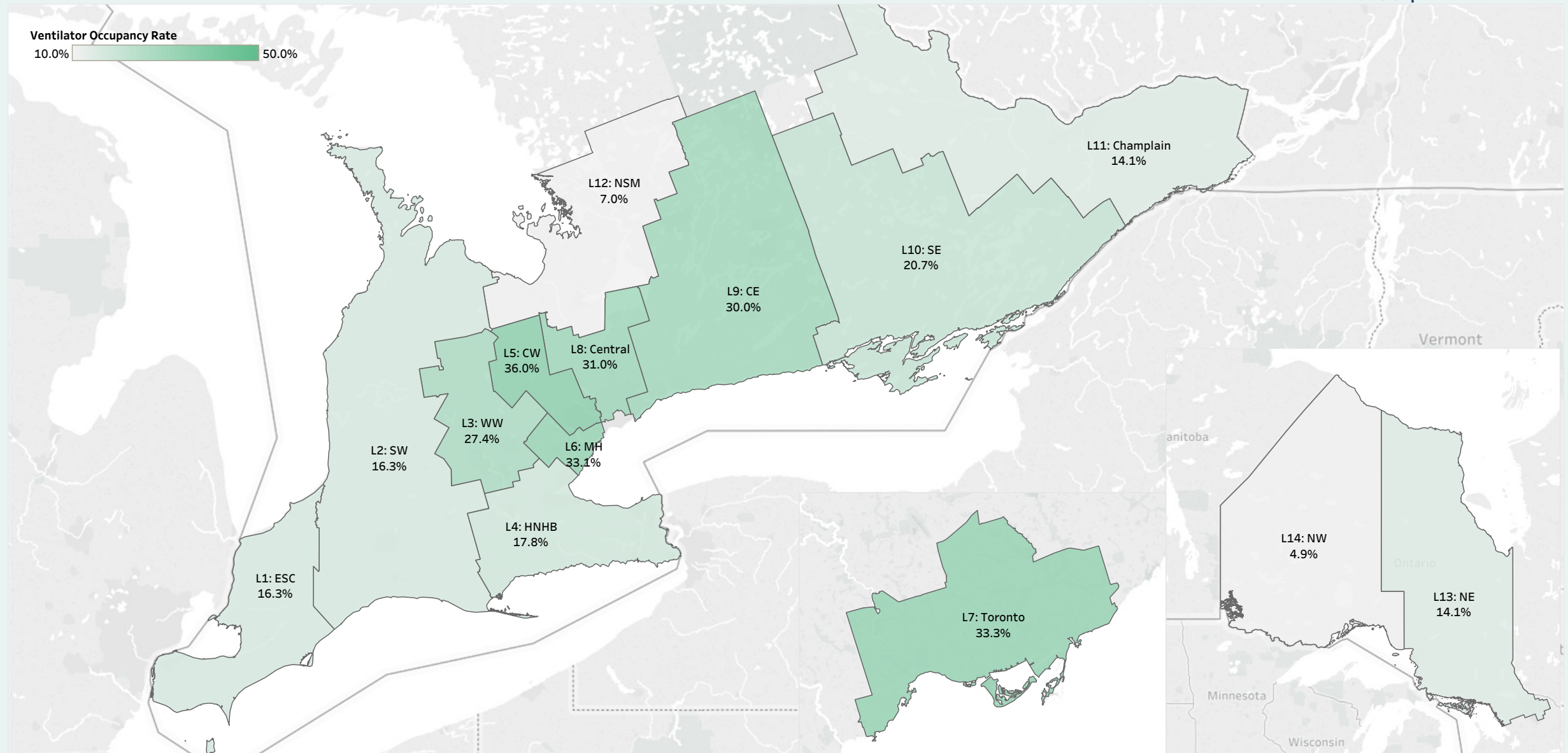
Region/LHIN Bed & Ventilator Capacity vs COVID+ and PUI Census

Region	LHIN Code	Baseline Critical care Beds	Critical Care Census	Critical Care PUI Census	Critical Care COVID+ Census	Census COVID+ Vented	Census PUI Vented
West	L1: ESC	32	11	0	0	0	0
	L2: SW	62	41	1	0	0	0
	L3: WW	40	25	0	0	0	0
	L4: HNHB	119	110	1	0	0	0
Central	L5: CW	43	29	0	0	0	0
	L6: MH	64	28	1	0	0	0
	L8: Central	70	42	2	0	0	0
	L12: NSM	24	11	0	0	0	0
Toronto	L7: Toronto	182	146	5	0	0	0
	L9: CE	74	41	3	0	0	0
East	L10: SE	32	22	0	0	0	0
	L11: Champlain	69	49	1	0	0	0
North	L13: NE	33	8	0	0	0	0
	L14: NW	14	4	0	0	0	0
Grand Total		858	567	14	0	0	0

To obtain more information or provide feedback about the reports, please contact info@ccso.ca

Adult Critical Care Units (combined L3, L2 and incremental ICU) - 29th Apr 2020 (23:59:59)
Source: Critical Care Information System (CCIS)

www.criticalcareontario.ca
CCSO | DATA ANALYTICS



To obtain more information or provide feedback about the reports, please contact info@ccso.ca