



## FILTER PANAL

May 2023

Hover on this visual to see deateals

**WeekEnd**  
\$40,100 (25.59%)

**WeekDay**  
\$1,56,728 (74.41%)

**Total Sales**  
\$1,56,728

Astoria | \$52.43K

Hell's Kitchen | \$52.60K

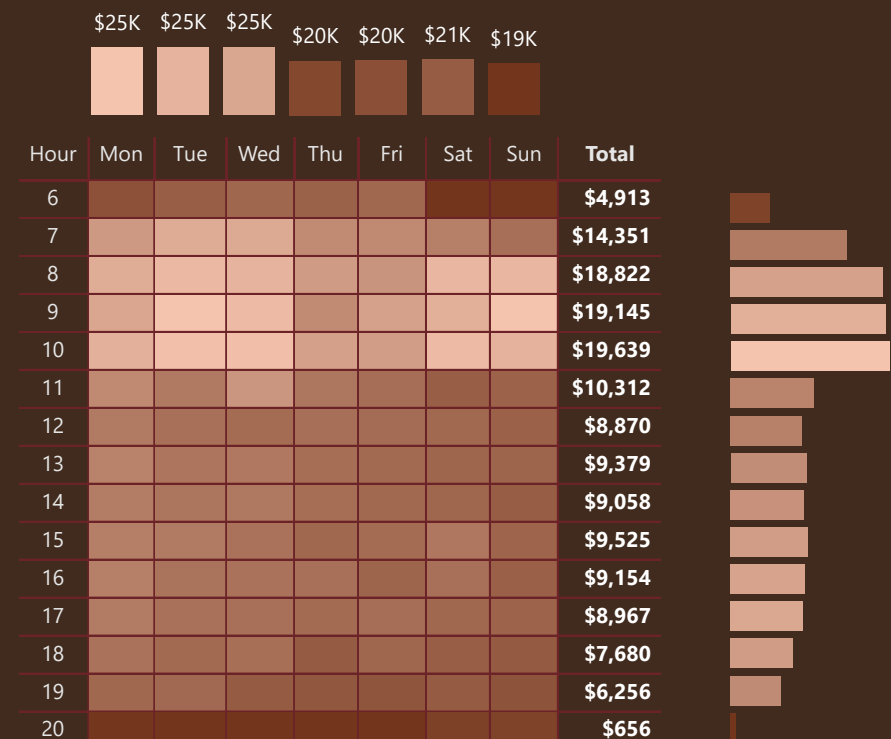
Lower Manhattan | \$51.70K

Year	Percentage
1990	75
1991	75
1992	75
1993	75
1994	73
1995	70
1996	72
1997	80
1998	78
1999	76
2000	77
2001	75
2002	73
2003	80
2004	76
2005	78
2006	79
2007	78
2008	80
2009	82
2010	85

Date	New Cases
07 May	4,731
08 May	4,205
09 May	5,604
10 May	5,101
11 May	5,256
12 May	4,681
13 May	5,512
14 May	5,053
15 May	5,542
16 May	5,658
17 May	5,559
18 May	3,959
19 May	4,835
20 May	4,684

Packaged Chocolate | \$0.98K

Drip coffee | \$7.29K  
▲ +34.6%



01 January 2023

Total Sales

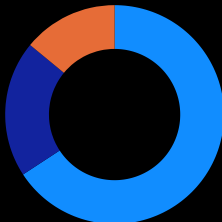
\$6,98,812

Total Orders

149116

Total Quantity

214470



● Sales

● Qty

● Orders

▼ vs LM

Total Sales

**\$6,98,812**

Total Orders

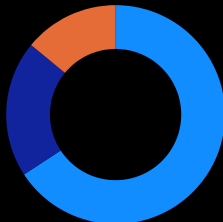
**149116**

Total Quantity

**214470**

**Fri**

**Hour No: 12**



● Sales

● Qty

● Orders

▼ **vs LM**