

My Financial Dashboard

2018	2019	2020	2021		Jan 20	Feb 20	Mar 20	Apr 20	May 20	Jun 20	▶
------	------	------	------	--	--------	--------	--------	--------	--------	--------	---

Specific Year

Rs. 593.00K

83.3%

16.7%

Rs. 99.00K

Income

Expense %

Savings %

Net worth

All Time

Rs. 1.51M

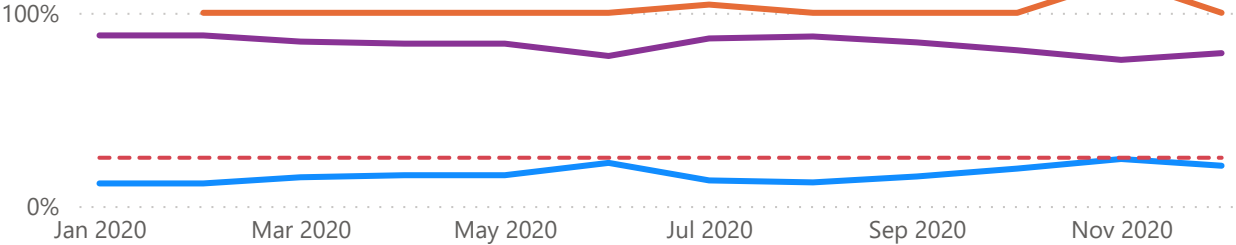
78.4%

21.6%

Rs. 325.50K

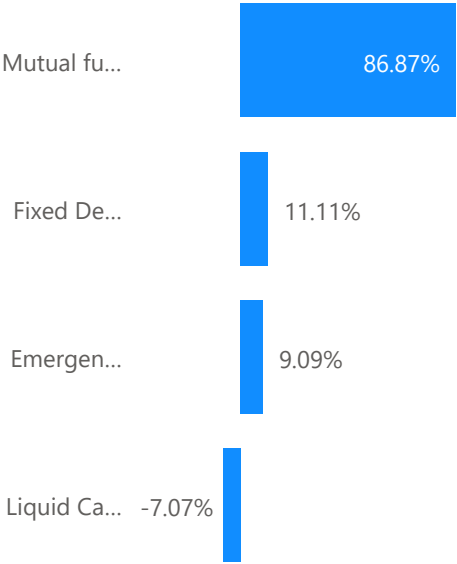
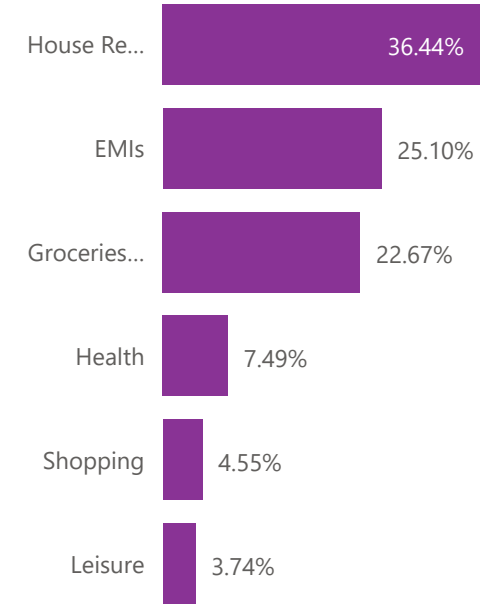
Do I spend/ save according to what I earn ?

Income Change MoM % Expense % Savings % Savings Target



Where/ How do I Spend ?

Where/ How do I Save ?



Detailed Statement

Year	2020					
Type	Jan 20	Feb 20	Mar 20	Apr 20	May 20	Jun 20
Income	Rs. 47,000.00	Rs. 47,000.00	Rs. 47,000.00	Rs. 47,000.00	Rs. 47,000.00	Rs. 47,000.00
Salary	Rs. 43,000.00	Rs. 43,000.00	Rs. 43,000.00	Rs. 43,000.00	Rs. 43,000.00	Rs. 43,000.00
Source 2	Rs. 4,000.00	Rs. 4,000.00	Rs. 4,000.00	Rs. 4,000.00	Rs. 4,000.00	Rs. 4,000.00
Savings	Rs. 5,500.00	Rs. 5,500.00	Rs. 7,000.00	Rs. 7,500.00	Rs. 7,500.00	Rs. 10,500.00
Emergency Fund	Rs. 0.00	Rs. 0.00	Rs. 0.00	Rs. 0.00	Rs. 2,000.00	Rs. 0.00
Fixed Deposit	Rs. 0.00	Rs. 0.00	Rs. 0.00	Rs. 0.00	Rs. 0.00	Rs. 2,000.00
Liquid Cash	-Rs. 1,500.00	-Rs. 1,500.00	Rs. 0.00	Rs. 500.00	-Rs. 1,500.00	Rs. 1,500.00
Mutual funds	Rs. 7,000.00	Rs. 7,000.00	Rs. 7,000.00	Rs. 7,000.00	Rs. 7,000.00	Rs. 7,000.00
Expense	Rs. 41,500.00	Rs. 41,500.00	Rs. 40,000.00	Rs. 39,500.00	Rs. 39,500.00	Rs. 36,500.00
EMIs	Rs. 10,000.00	Rs. 10,000.00	Rs. 10,000.00	Rs. 10,000.00	Rs. 10,000.00	Rs. 10,000.00
Groceries & Food	Rs. 10,000.00	Rs. 10,000.00	Rs. 10,000.00	Rs. 8,000.00	Rs. 8,000.00	Rs. 8,000.00
Health	Rs. 3,000.00	Rs. 3,000.00	Rs. 3,000.00	Rs. 3,000.00	Rs. 3,000.00	Rs. 3,000.00
House Rent	Rs. 15,000.00	Rs. 15,000.00	Rs. 15,000.00	Rs. 15,000.00	Rs. 15,000.00	Rs. 15,000.00
Leisure	Rs. 1,500.00	Rs. 1,500.00	Rs. 1,500.00	Rs. 1,500.00	Rs. 1,500.00	Rs. 500.00
Shopping	Rs. 2,000.00	Rs. 2,000.00	Rs. 500.00	Rs. 2,000.00	Rs. 2,000.00	Rs. 0.00
Total	Rs. 94,000.00	Rs. 94,000.00	Rs. 94,000.00	Rs. 94,000.00	Rs. 94,000.00	Rs. 94,000.00