



COVID-19 Hospital Data - US

Inpatient Beds

ICU

Staff Shortage



ICU Utilization %

69.25%



Beds Occupancy %

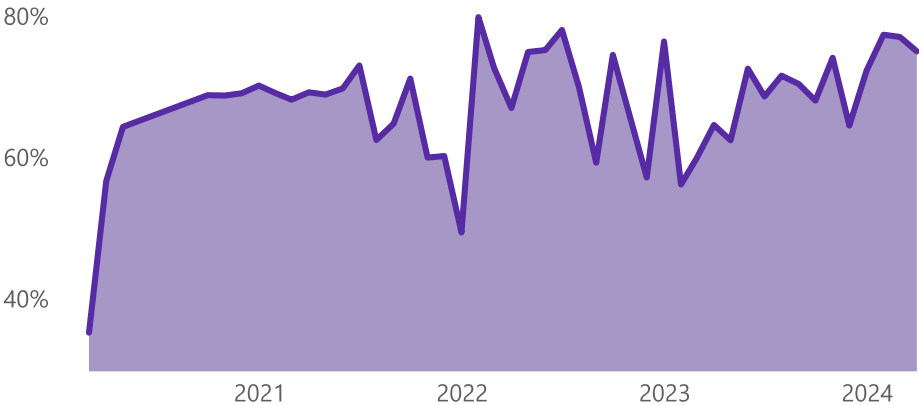
69.03%



COVID Patients %

10.50%

Inpatient Bed Utilization (%)



State ▼

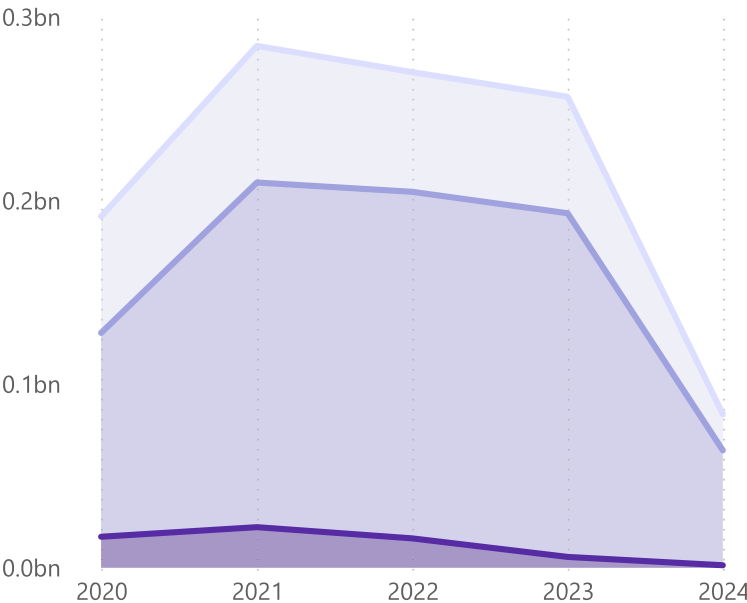
All ▼

Top 10 States

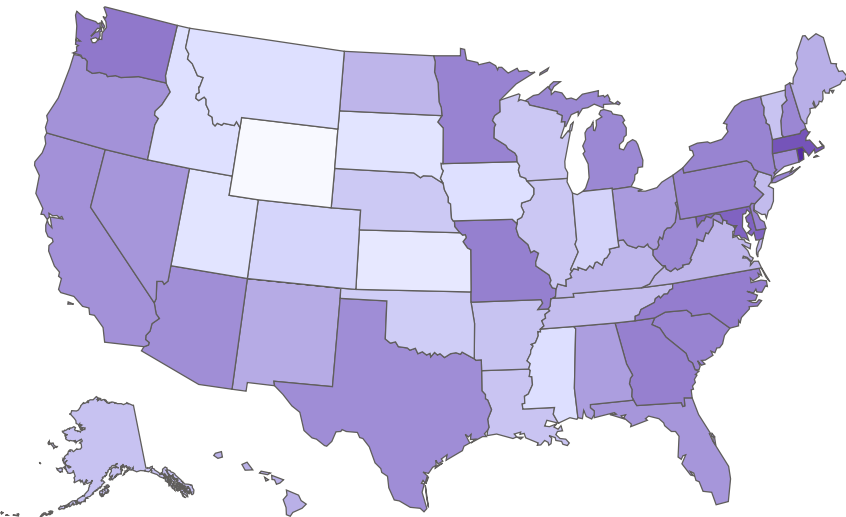
State	Inpatient Bed Utilization (%)
Rhode Island	90.82%
District of Columbia	77.63%
Georgia	77.34%
Missouri	76.49%
North Carolina	75.14%
Alabama	73.70%
Delaware	71.96%
Texas	71.65%
New Mexico	69.77%
Oklahoma	68.69%

Bed Allocation

COVID Non-COVID Available



Inpatient Bed Utilization by State





COVID-19 Hospital Data - US

Inpatient Beds

ICU

Staff Shortage




ICU Utilization %

69.25%



Beds Occupancy %

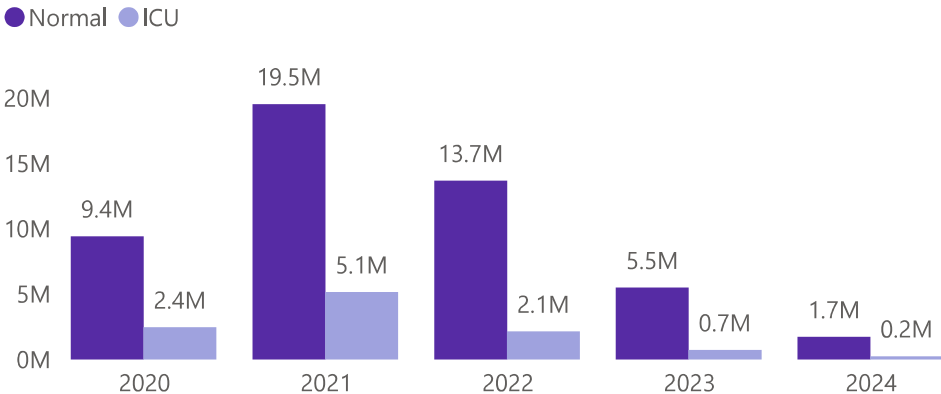
69.03%



COVID Patients %

10.50%

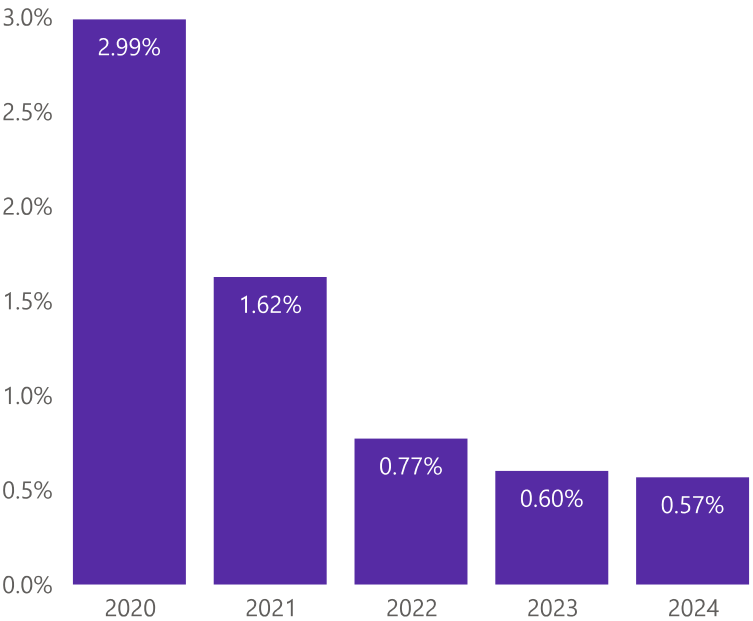
COVID Patients - Normal vs ICU



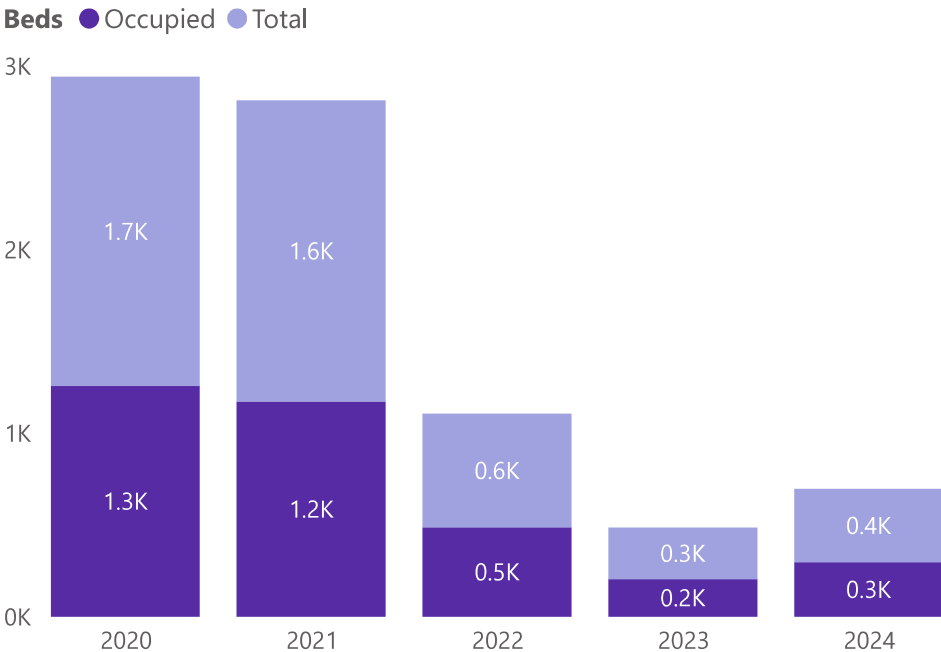
Top 10 States

State	ICU Utilization (%)
Texas	84.87%
Alabama	84.25%
Georgia	82.68%
Rhode Island	81.34%
New Mexico	80.90%
Missouri	80.16%
District of Columbia	79.43%
Delaware	79.32%
North Carolina	78.63%
Oklahoma	78.62%

Death Rate



ICU Beds utilization





COVID-19 Hospital Data - US

Inpatient Beds

ICU

Staff Shortage




ICU Utilization %

69.25%



Beds Occupancy %

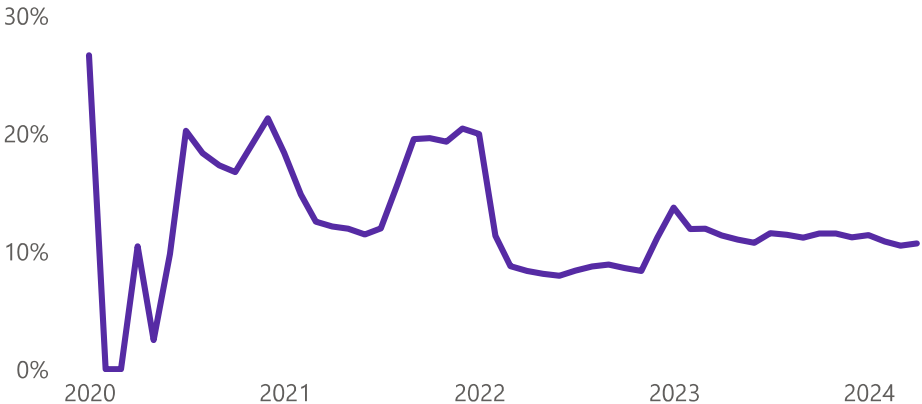
69.03%



COVID Patients %

10.50%

Staff Shortage over time

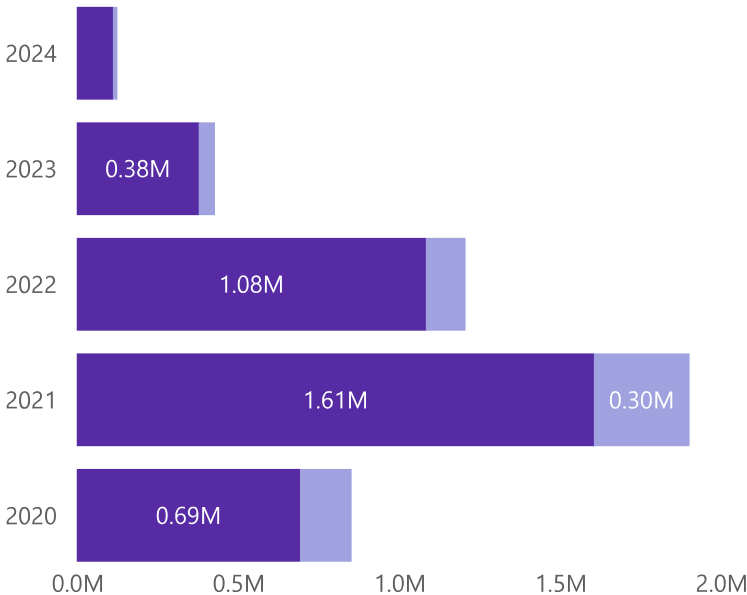


Top 10 States

State	COVID Inpatient % of Total
Georgia	15.36%
Texas	13.82%
Oklahoma	12.43%
New Mexico	12.33%
Missouri	11.95%
Alabama	11.25%
Rhode Island	11.10%
Delaware	10.71%
North Carolina	10.32%
District of Columbia	7.80%

Critical Staff

● Adequate ● Shortage



Year	Month	Total Hospitals	Staffing Shortage %	Staffing Severity
2020	January	300	26.67%	
2020	February	0	0.00%	
2020	March	6	0.00%	
2020	April	287	10.45%	
2020	May	241	2.49%	
2020	June	490	9.80%	
2020	July	49540	20.25%	
2020	August	131984	18.35%	
2020	September	149873	17.31%	
2020	October	173467	16.74%	
----	..	----	----	