

Coronavirus Covid-19 Report as of 07/04/2020

1,316,292

Total Cases

74,059

Total Deaths

449

Case /1mPpl

17

Deaths/1mPpl

203

Countries

Global Summary

WHO Region View

National Lockdown
Analysis

New Cases by Report Date

New Deaths by Report
Date

Total Case Curves by
Report Date

Total Deaths Curves by
Report Date

Fatality Analysis by Report
Date

Spread vs Fatality Analysis

New Cases by Offset Days

New Deaths by Offset
Days

Case/1mPpl by Offset
Days

New Case/1mPpl by
Offset Days

Total Case/1mPpl by
Population and Land Area

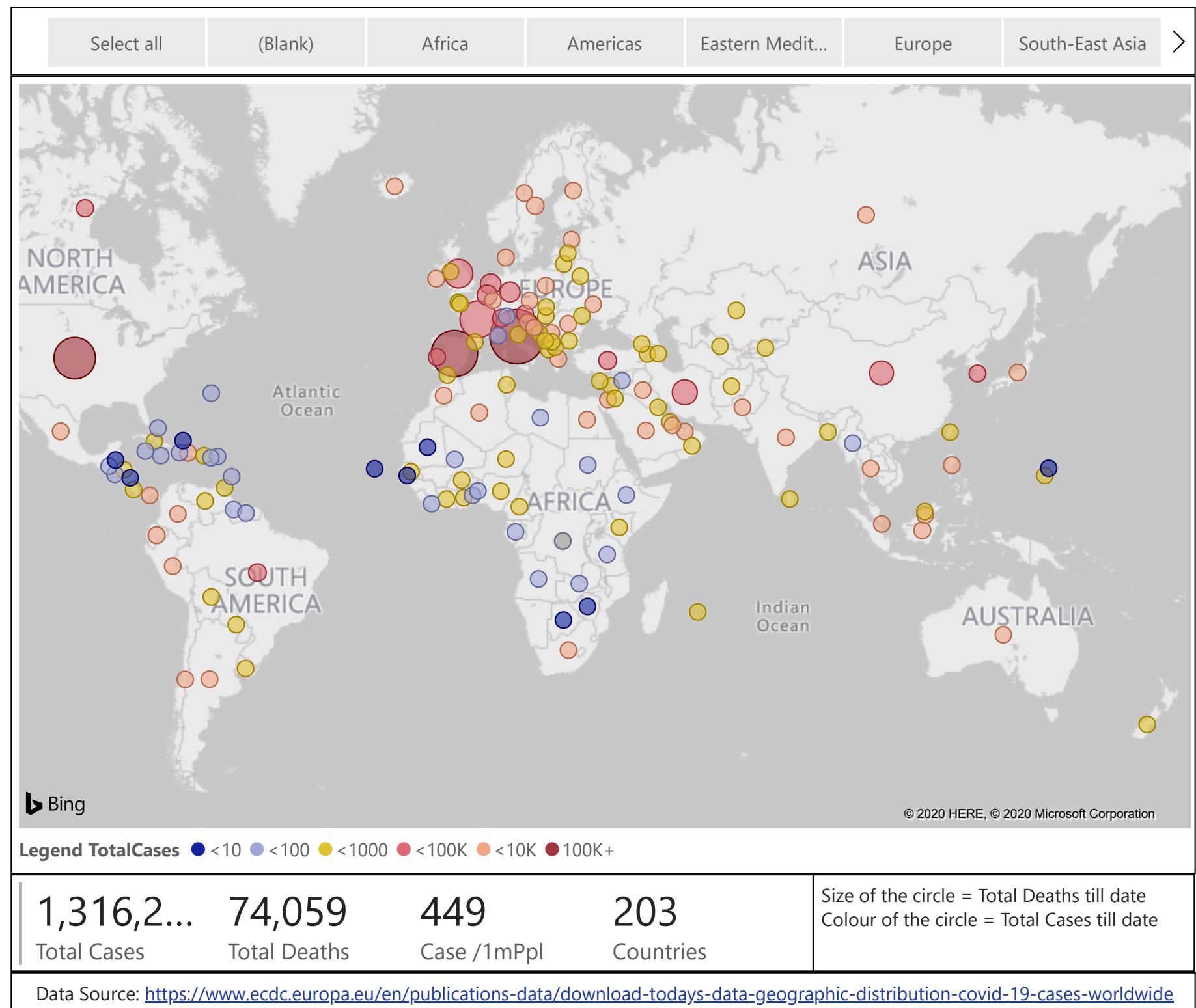
Total Case vs Population
per SQKM

Data for Export

Flag	Country / Territory	Total Cases	Total Deaths	Case /1mPpl
	United States of America	368,196	10,989	1125
	Spain	135,032	13,055	2890
	Italy	132,547	16,525	2193
	Germany	99,225	1,607	1197
	China	82,698	3,335	59
	France	74,390	8,911	1111
	Iran	60,500	3,739	740
	United Kingdom	51,608	5,373	776
	Turkey	30,217	649	367
	Switzerland	21,574	584	2533
	Belgium	20,814	1,632	1822
	Netherlands	18,803	1,867	1091
	Canada	16,653	323	449
	Austria	12,297	220	1390
	Brazil	12,056	553	58
	Portugal	11,730	311	1141
	South Korea	10,331	192	200
Total		1,316,292	74,059	449

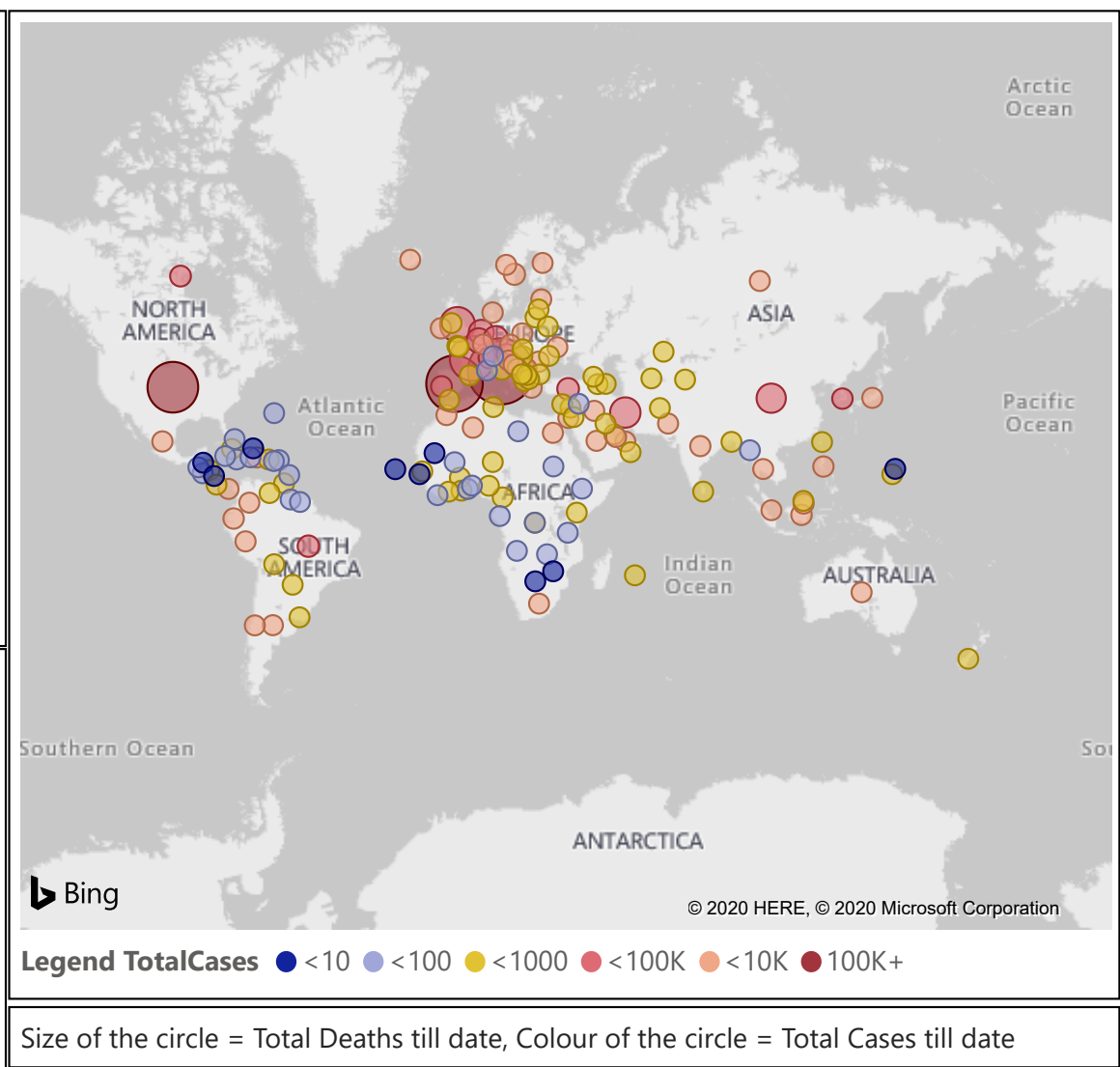
ReportDate

4/5/20
4/6/20
4/7/20



WHO Region ▲	Total Cases	Total Deaths	Case /1mPpl	Deaths/1mPpl	Death/Cases
⊕	7,399	133	958	14	0.03
⊕ Africa	6,910	294	14	0	0.05
⊕ Americas	420,166	12,647	131	4	0.05
⊕ Eastern Mediterranean	77,758	4,134	138	3	0.04
⊕ Europe	681,534	52,602	1076	56	0.04
⊕ South-East Asia	9,527	367	10	0	0.03
⊕ Western Pacific	112,998	3,882	97	1	0.01
Total	1,316,292	74,059	449	17	0.04

World Bank Income Group ▲	Total Cases	Total Deaths	Case /1mPpl	Deaths/1mPpl	Death/Cases
	7,399	133	958	14	0.03
High Income	1,055,062	63,357	1021	50	0.04
Low Income	2,095	74	4	0	0.04
Lower Middle Income	23,489	882	21	1	0.05
Upper Middle Income	228,247	9,613	106	3	0.04



ReportDate ▼

4/5/20

4/7/20

4/6/20

WHO Region ▼

Select all

(Blank)

Africa

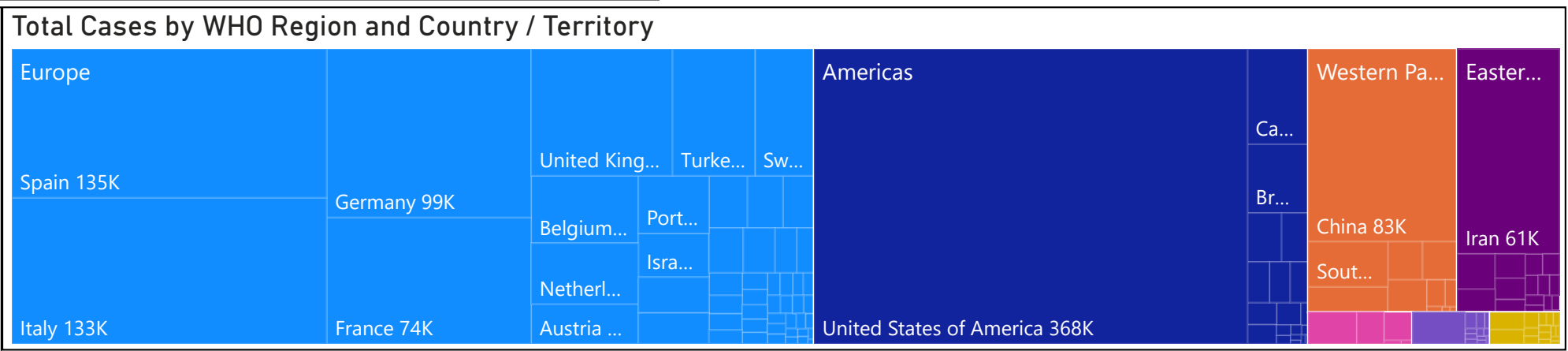
Americas

Eastern Mediterrane...

Europe

South-East Asia

Western Pacific



Top Countries by Total Cases

- Search

Argentina

Australia

Austria

Belgium

Brazil

Canada

Chile

China

Czechia

Denmark

Dominican Republic

Ecuador

Finland

France

Germany

Greece

Iceland

India

Indonesia

Iran

Ireland

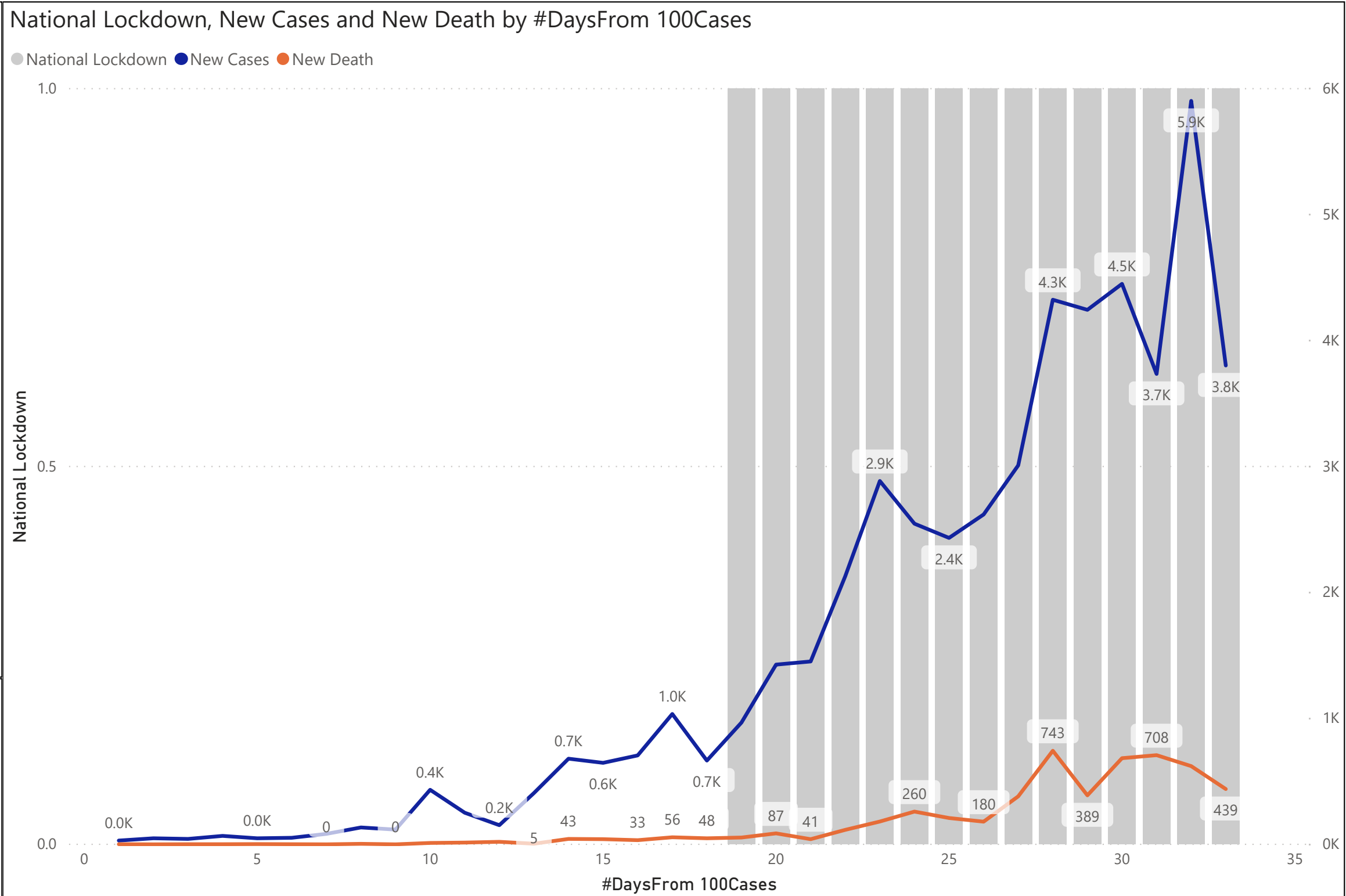
Israel

Italy

Japan

Luxembourg

Use drill arrows (single up arrow and double down arrows) on the **top** of the chart, to toggle among "ReportDate", "#Daysfrom 100Cases", "#DaysFrom 10Deaths"





WHO Region

☐ Select all

☐ (Blank)

☐ Africa

☐ Americas

ReportDate

Last


1

Months

📅

3/8/2020 - 4/7/2020

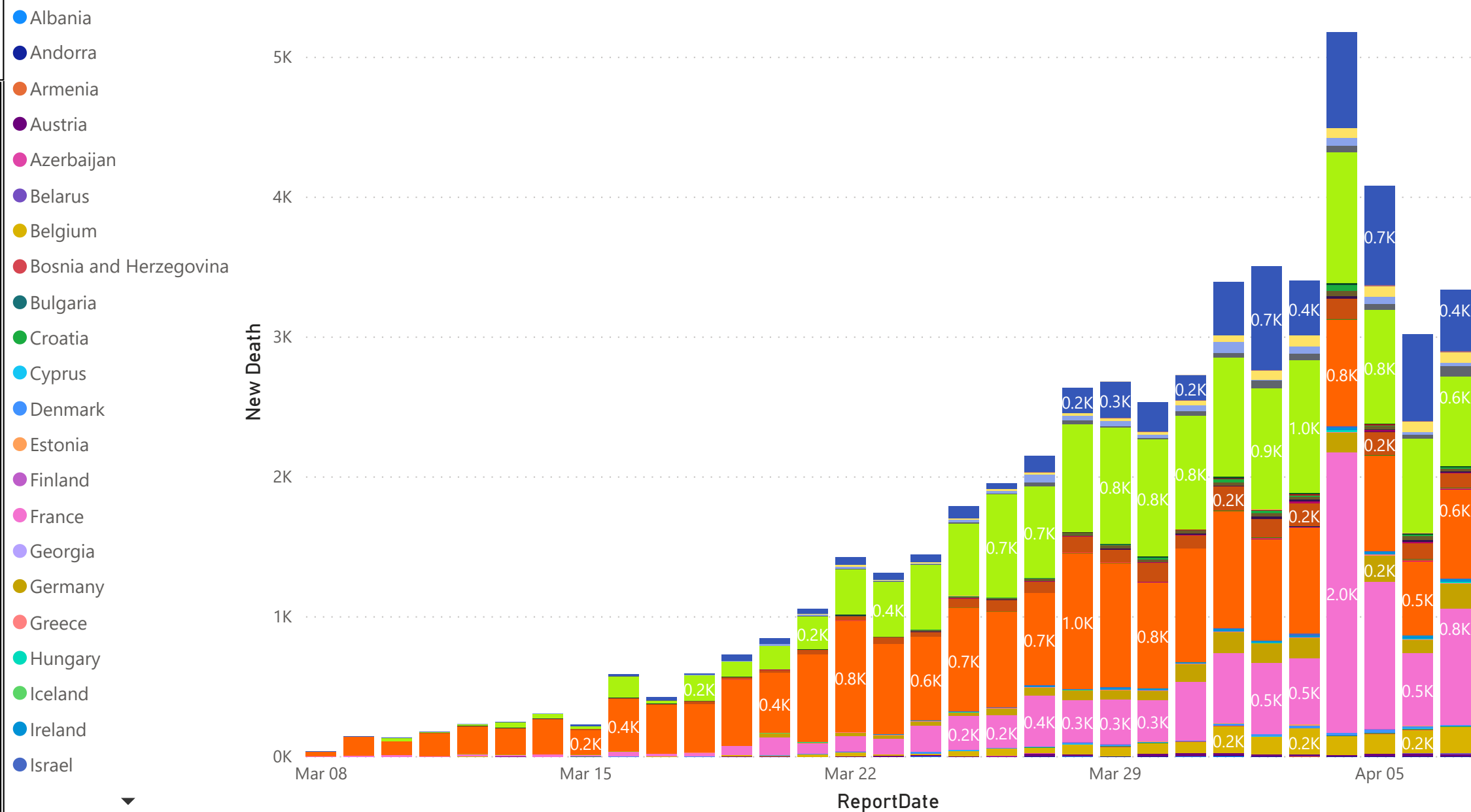
Top Countries by Total Cases

 Search

- ☐ Select all
- ☐ Albania
- ☐ Andorra
- ☐ Armenia
- ☐ Austria
- ☐ Azerbaijan
- ☐ Belarus
- ☐ Belgium
- ☐ Bosnia and Herzegovina
- ☐ Bulgaria
- ☐ Croatia
- ☐ Cyprus
- ☐ Denmark
- ☐ Estonia
- ☐ Finland
- ☐ France
- ☐ Georgia
- ☐ Germany
- ☐ Greece
- ☐ Hungary
- ☐ Iceland
- ☐ Ireland
- ☐ Israel
- ☐ Italy

New Death by ReportDate and Country / Territory

Country / Territory



WHO Region

Select all

(Blank)

Africa

Americas

Eastern Mediterranean

Europe

South-East Asia

Western Pacific

Top Countries by Total Cases

Search

Select all

Albania

Andorra

Armenia

Austria

Azerbaijan

Belarus

Belgium

Bosnia and Herzegovina

Bulgaria

Croatia

Cyprus

Denmark

Estonia

Finland

France

Georgia

Germany

Greece

Hungary

Iceland

Ireland

Israel

Italy

ReportDate

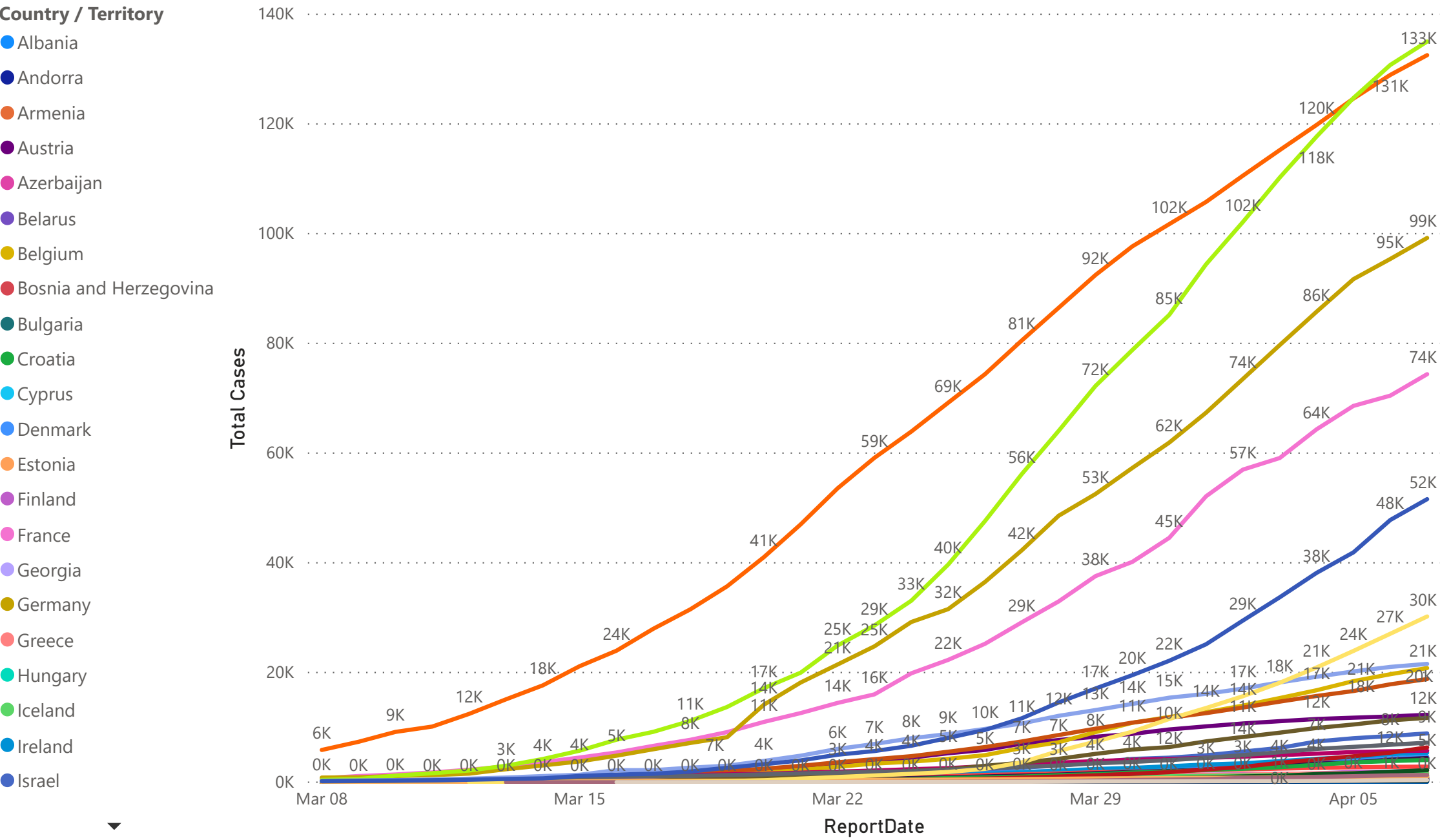
Last

1

Months

3/8/2020 - 4/7/2020

Total Cases by ReportDate and Country / Territory



WHO Region

Select all

(Blank)

Africa

Americas

Eastern Mediterranean

Europe

South-East Asia

Western Pacific

Top Countries by Total Cases

Search

Select all

Albania

Andorra

Armenia

Austria

Azerbaijan

Belarus

Belgium

Bosnia and Herzegovina

Bulgaria

Croatia

Cyprus

Denmark

Estonia

Finland

France

Georgia

Germany

Greece

Hungary

Iceland

Ireland

Israel

Italy

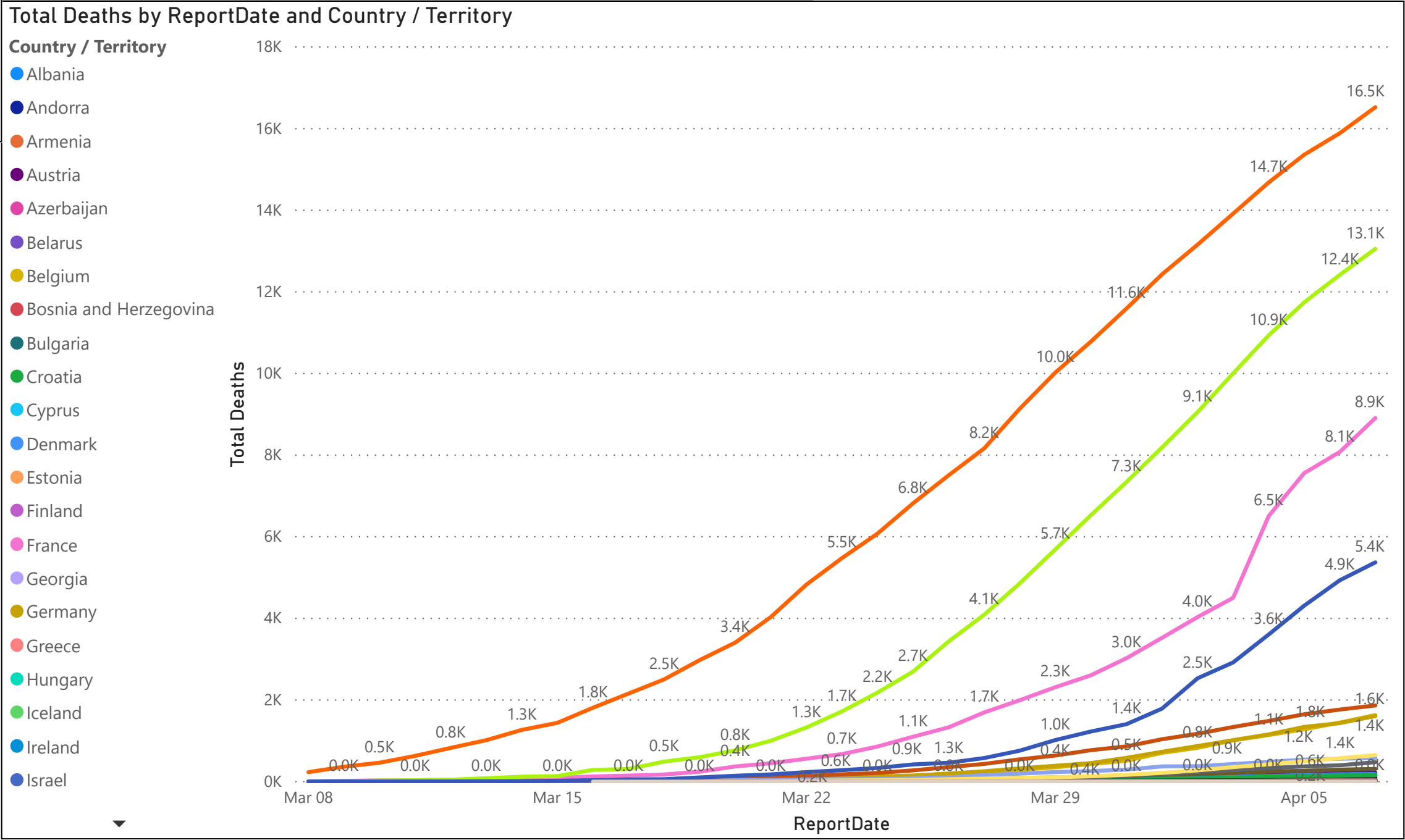
ReportDate

Last

1

Months

3/8/2020 - 4/7/2020



WHO Region

Select all

(Blank)

Africa

Americas

Eastern Mediterranean

Europe

South-East Asia

Western Pacific

Top Countries by Total Cases

Search

Select all

Albania

Andorra

Armenia

Austria

Azerbaijan

Belarus

Belgium

Bosnia and Herzegovina

Bulgaria

Croatia

Cyprus

Denmark

Estonia

Finland

France

Georgia

Germany

Greece

Hungary

Iceland

Ireland

Israel

Italy

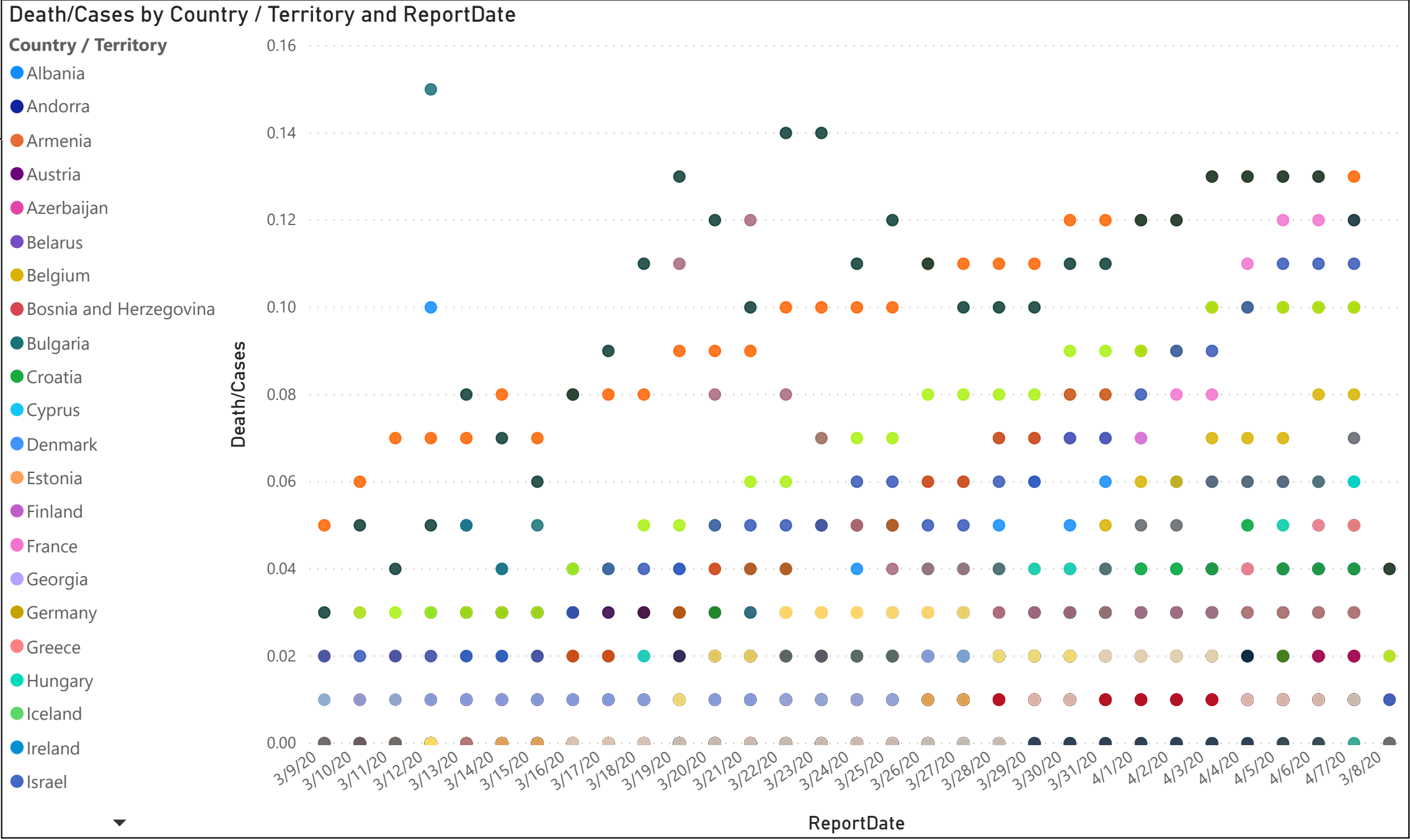
ReportDate

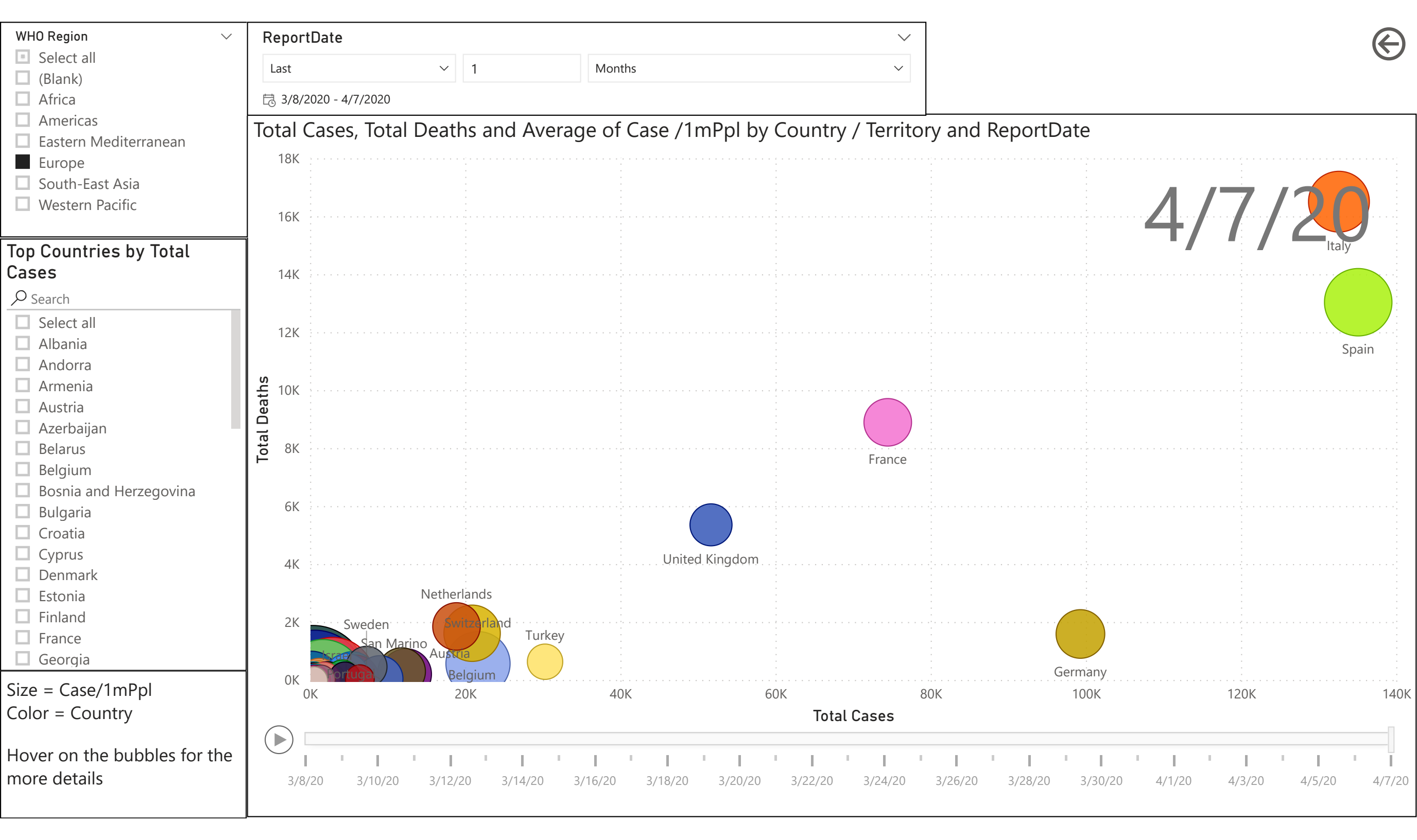
Last

1

Months

3/8/2020 - 4/7/2020





WHO Region

Select all

(Blank)

Africa

Americas

Eastern Mediterranean

Europe

South-East Asia

Western Pacific

Top Countries by Total Cases

Search

Select all

Albania

Andorra

Armenia

Austria

Azerbaijan

Belarus

Belgium

Bosnia and Herzegovina

Bulgaria

Croatia

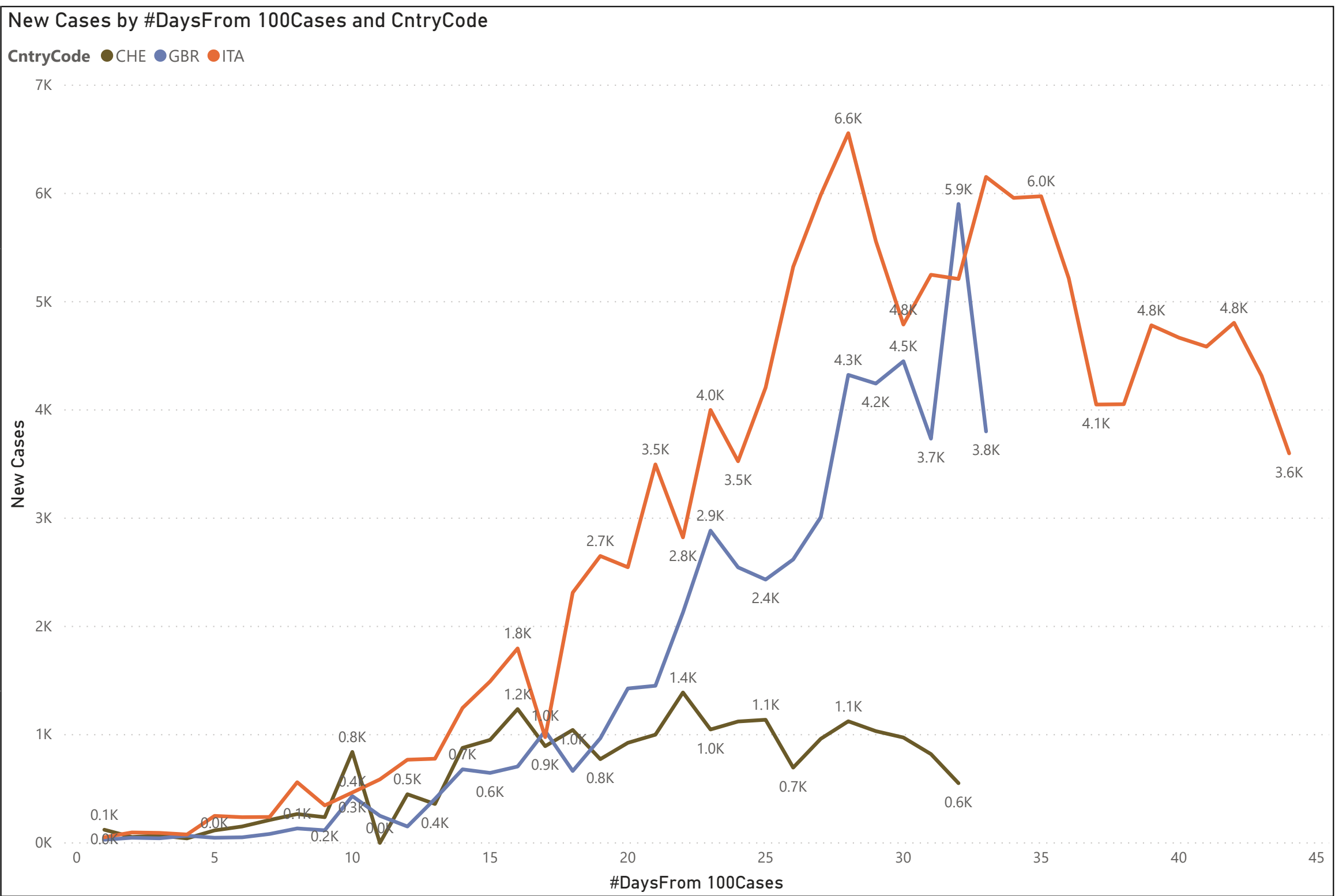
Cyprus

Denmark

Estonia

Finland

Use drill arrows (*single up arrow and double down arrows*) on the **top** of the chart, to toggle among "ReportDate", "#Daysfrom 100Cases" , "#DaysFrom 10Deaths"



WHO Region

Select all

(Blank)

Africa

Americas

Eastern Mediterranean

Europe

South-East Asia

Western Pacific

Top Countries by Total Cases

Search

Select all

Albania

Andorra

Armenia

Austria

Azerbaijan

Belarus

Belgium

Bosnia and Herzegovina

Bulgaria

Croatia

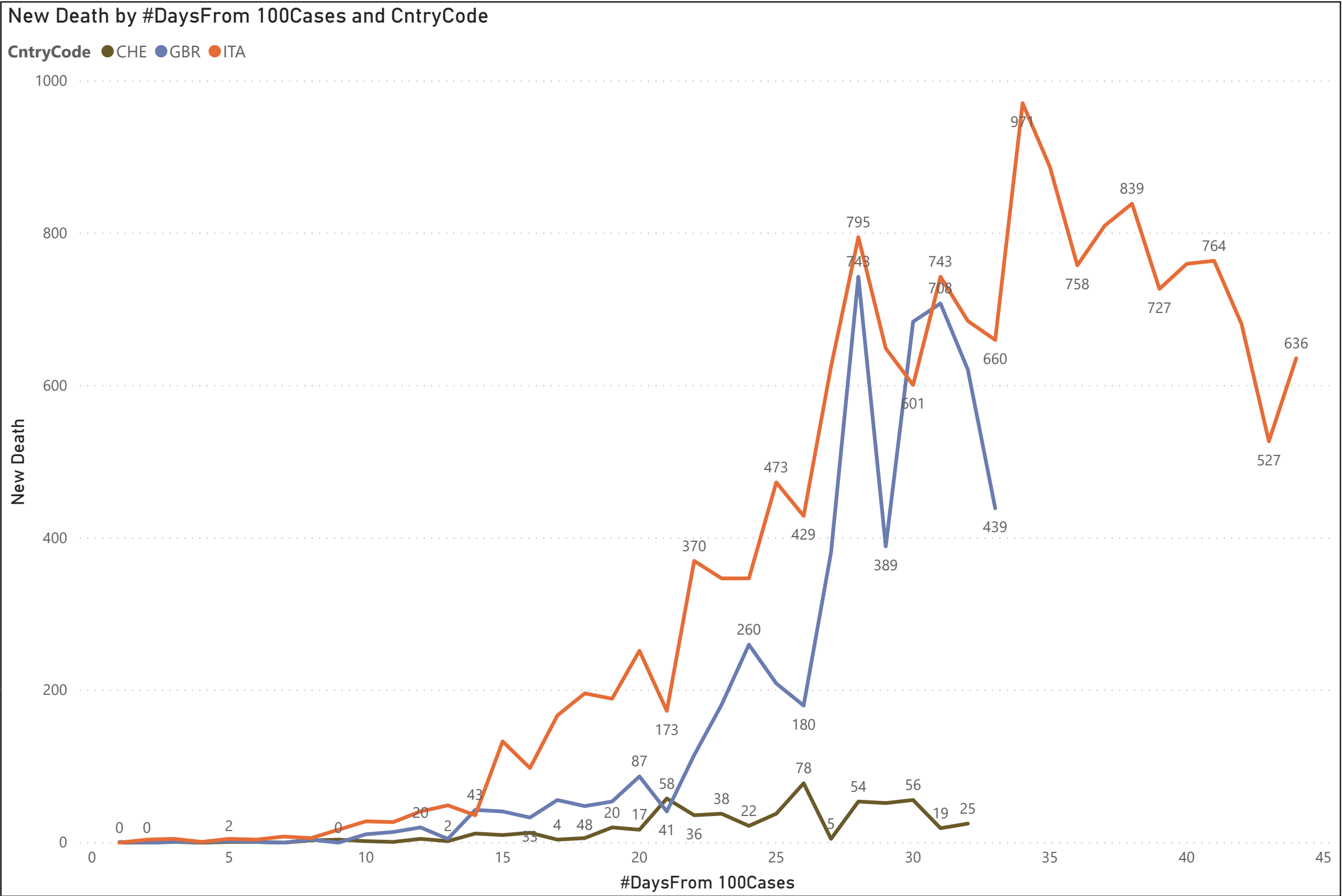
Cyprus

Denmark

Estonia

Finland

Use drill arrows (*single up arrow and double down arrows only*) on the **top** of the chart, to toggle among "ReportDate", "#Daysfrom 100Cases", "#DaysFrom 10Deaths"



WHO Region

Select all

(Blank)

Africa

Americas

Eastern Mediterranean

Europe

South-East Asia

Western Pacific

Top Countries by Total Cases

Search

Select all

Albania

Andorra

Armenia

Austria

Azerbaijan

Belarus

Belgium

Bosnia and Herzegovina

Bulgaria

Croatia

Cyprus

Denmark

Estonia

Finland

France

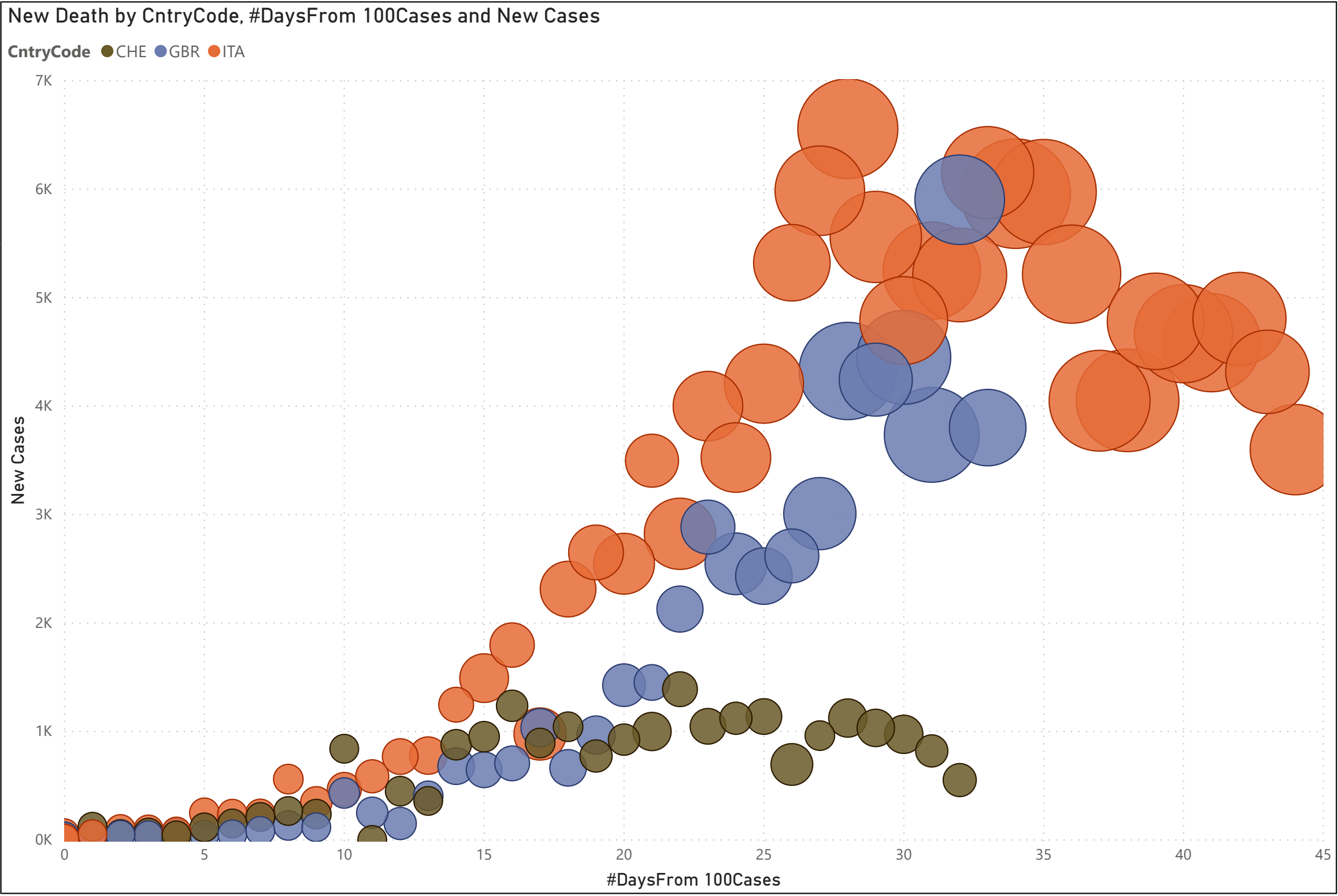
Georgia

Germany

Size = New Deaths

Color = Country

Hover on the bubbles for the more details



WHO Region

Select all

(Blank)

Africa

Americas

Eastern Mediterranean

Europe

South-East Asia

Western Pacific

Top Countries by Total Cases

Search

Select all

Albania

Andorra

Armenia

Austria

Azerbaijan

Belarus

Belgium

Bosnia and Herzegovina

Bulgaria

Croatia

Cyprus

Denmark

Estonia

Finland

France

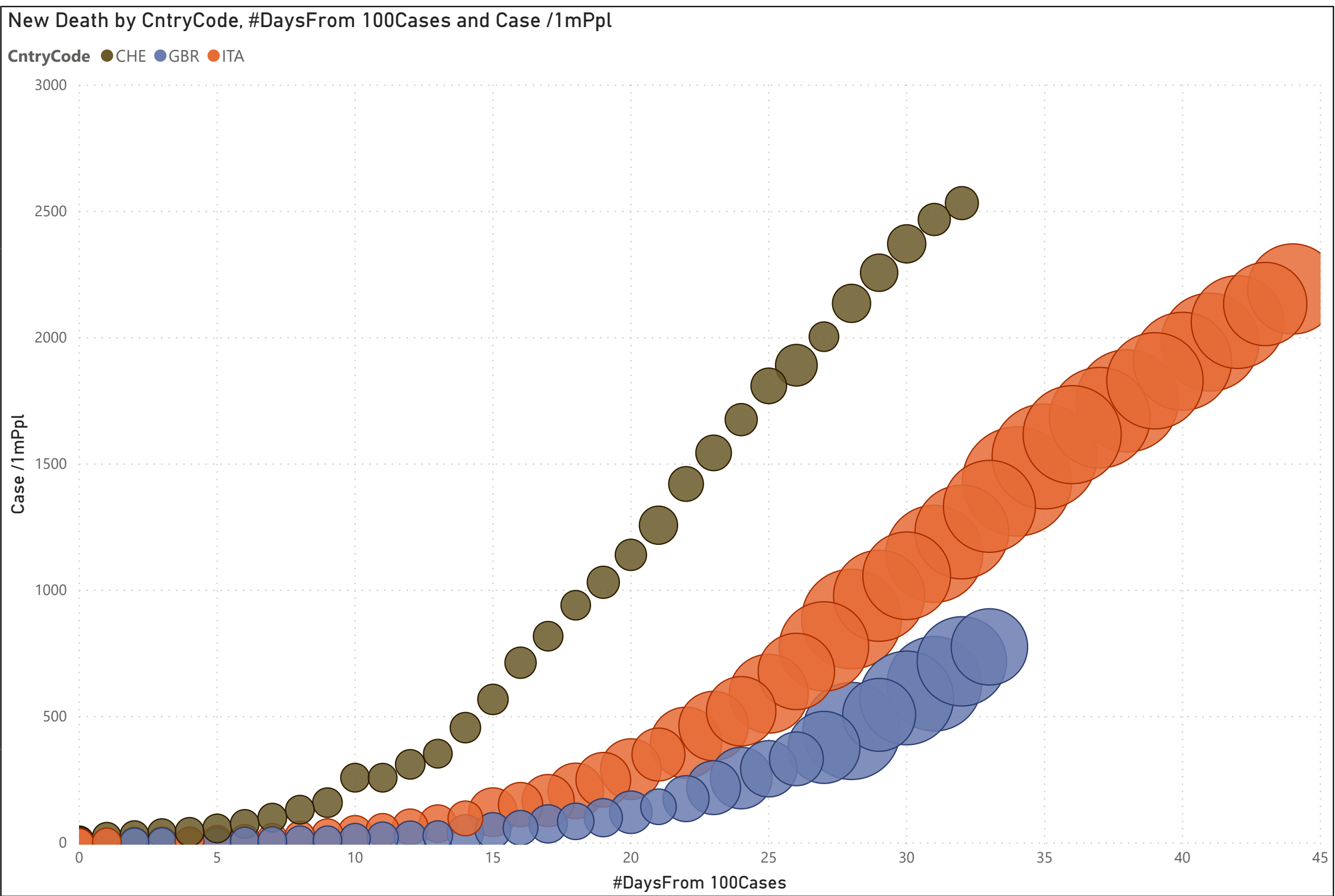
Georgia

Germany

Size = New Deaths

Color = Country

Hover on the bubbles for the more details



WHO Region

Select all

(Blank)

Africa

Americas

Eastern Mediterranean

Europe

South-East Asia

Western Pacific

Top Countries by Total Cases

Search

Select all

Albania

Andorra

Armenia

Austria

Azerbaijan

Belarus

Belgium

Bosnia and Herzegovina

Bulgaria

Croatia

Cyprus

Denmark

Estonia

Finland

France

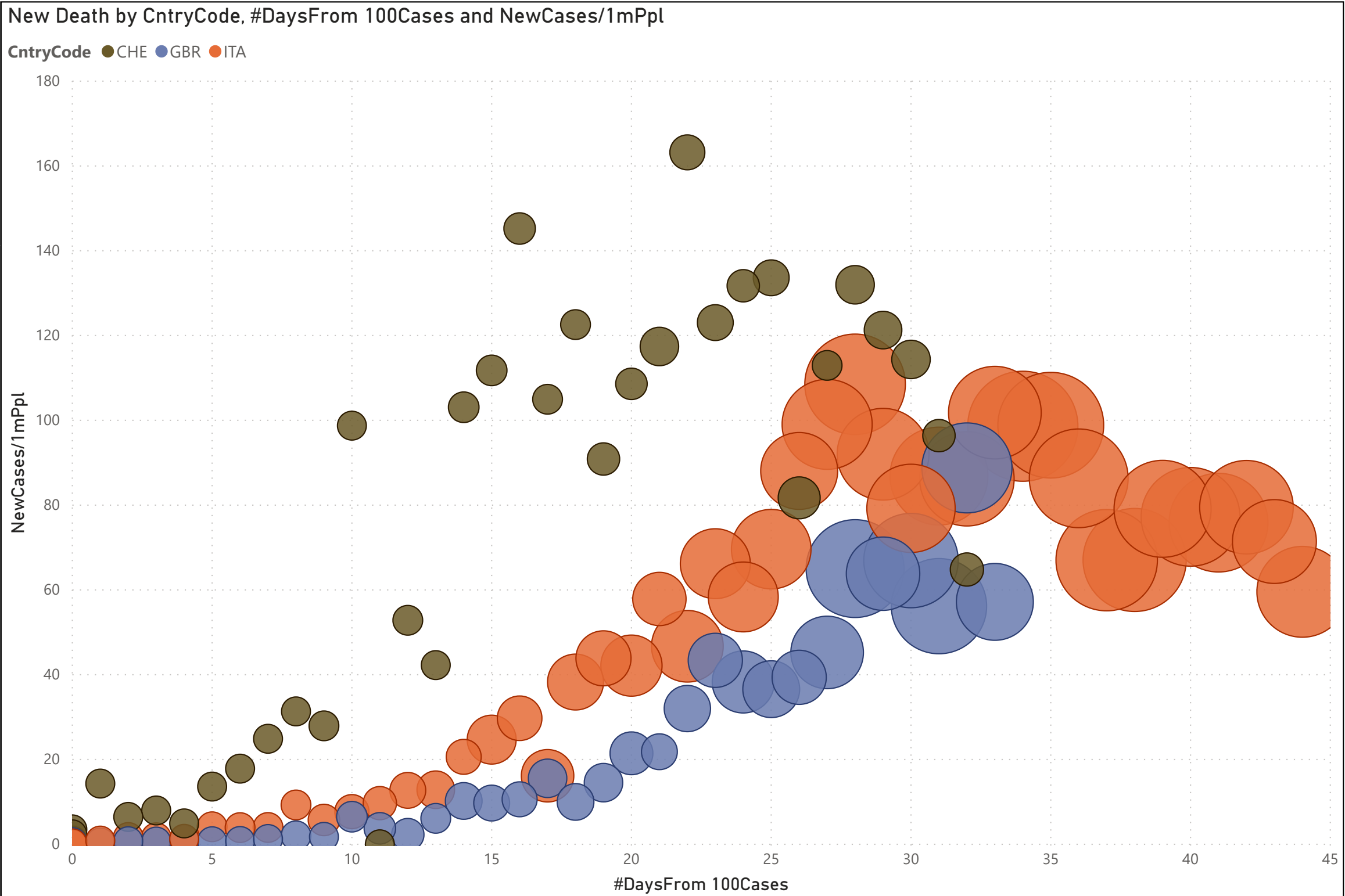
Georgia

Germanv

Size = New Deaths

Color = Country

Hover on the bubbles for the more details



WHO Region

Select all

(Blank)

Africa

Americas

Eastern Mediterranean

Europe

South-East Asia

Western Pacific

Top Countries by Total Cases

Search

Select all

Albania

Andorra

Armenia

Austria

Azerbaijan

Belarus

Belgium

Bosnia and Herzegovina

Use drill arrows (single up arrow and double down arrows only) on the **bottom** of the chart, to toggle b/w Population and Land Area

Size of the cricle reprints Total Deaths.

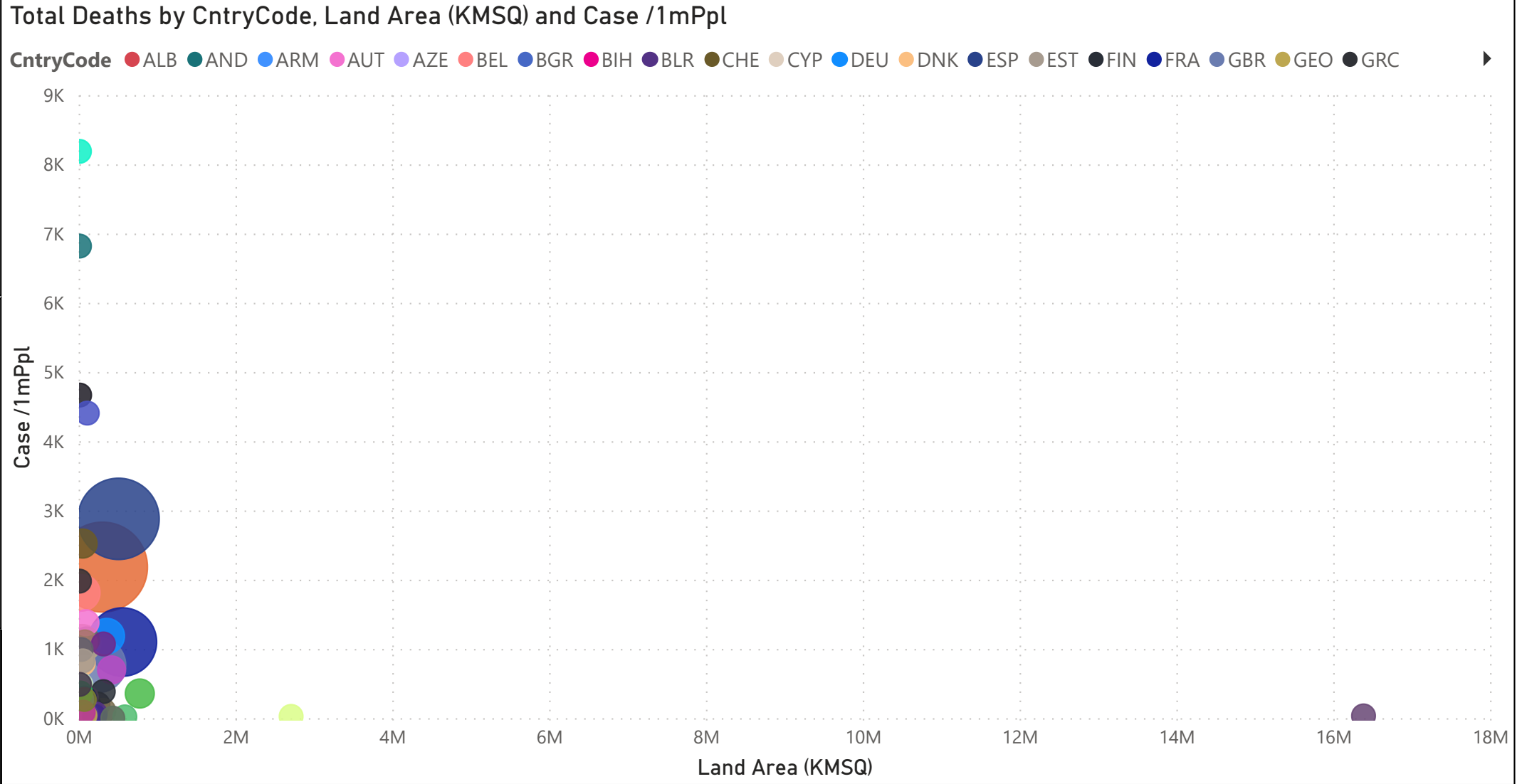
Hover on the bubbles for the more details

ReportDate

4/5/20

4/6/20

4/7/20



_PopData2018

1,000

1,392,730,00

Land Area (KMSQ)

30.0

16,376,870.0

WHO Region

☐ Select all

☐ (Blank)

☐ Africa

☐ Americas

☐ Eastern Mediterranean

☒ Europe

☐ South-East Asia

☐ Western Pacific

Top Countries by Total Cases

☐ Select all

☐ Albania

☐ Andorra

☐ Armenia

☐ Austria

☐ Azerbaijan

☐ Belarus

☐ Belgium

☐ Bosnia and Herzegovina

☐ Bulgaria

☐ Croatia

☐ Cyprus

☐ Denmark

Size of the cricle reprints Total Deaths.

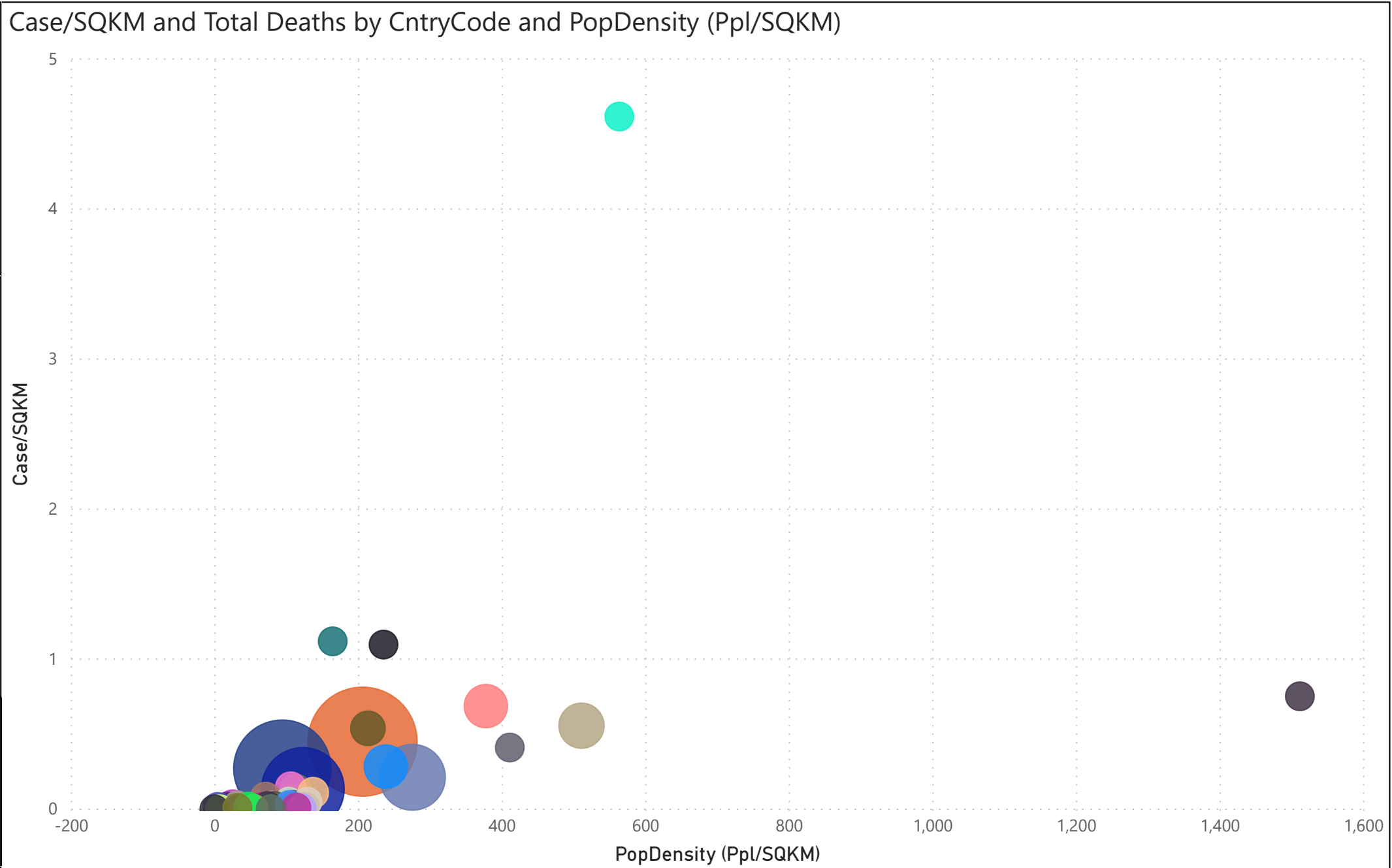
Hover on the bubbles for the more details

ReportDate

4/5/20

4/6/20

4/7/20



PopDensity (Ppl/SQKM)

-1.00

8,055.25

ReportDate	CntryCode	Country / Territory	_Total Cases	_Total Deaths	New Cases	New Death	_PopData2018	Sum of #DaysFrom 100Cases	Sum of #DaysFrom 10Deaths	WHO Region	World Bank Income Gr
4/7/20	CHN	China	82,698	3,335	56	0	1,392,730,000	80	77	Western Pacific	Upper Middle Income
4/6/20	CHN	China	82,642	3,335	67	2	1,392,730,000	79	76	Western Pacific	Upper Middle Income
4/5/20	CHN	China	82,575	3,333	48	3	1,392,730,000	78	75	Western Pacific	Upper Middle Income
4/4/20	CHN	China	82,527	3,330	62	4	1,392,730,000	77	74	Western Pacific	Upper Middle Income
4/3/20	CHN	China	82,465	3,326	70	10	1,392,730,000	76	73	Western Pacific	Upper Middle Income
4/2/20	CHN	China	82,395	3,316	100	6	1,392,730,000	75	72	Western Pacific	Upper Middle Income
4/1/20	CHN	China	82,295	3,310	54	1	1,392,730,000	74	71	Western Pacific	Upper Middle Income
3/31/20	CHN	China	82,241	3,309	84	3	1,392,730,000	73	70	Western Pacific	Upper Middle Income
3/30/20	CHN	China	82,157	3,306	98	2	1,392,730,000	72	69	Western Pacific	Upper Middle Income
3/29/20	CHN	China	82,059	3,304	113	5	1,392,730,000	71	68	Western Pacific	Upper Middle Income
3/28/20	CHN	China	81,946	3,299	119	3	1,392,730,000	70	67	Western Pacific	Upper Middle Income
3/27/20	CHN	China	81,827	3,296	94	5	1,392,730,000	69	66	Western Pacific	Upper Middle Income
3/26/20	CHN	China	81,733	3,291	102	6	1,392,730,000	68	65	Western Pacific	Upper Middle Income
3/25/20	CHN	China	81,631	3,285	78	4	1,392,730,000	67	64	Western Pacific	Upper Middle Income
3/24/20	CHN	China	81,553	3,281	69	7	1,392,730,000	66	63	Western Pacific	Upper Middle Income
3/23/20	CHN	China	81,484	3,274	138	9	1,392,730,000	65	62	Western Pacific	Upper Middle Income
3/22/20	CHN	China	81,346	3,265	65	6	1,392,730,000	64	61	Western Pacific	Upper Middle Income
3/21/20	CHN	China	81,281	3,259	52	6	1,392,730,000	63	60	Western Pacific	Upper Middle Income
3/20/20	CHN	China	81,229	3,253	99	4	1,392,730,000	62	59	Western Pacific	Upper Middle Income
3/19/20	CHN	China	81,130	3,249	44	8	1,392,730,000	61	58	Western Pacific	Upper Middle Income
3/18/20	CHN	China	81,086	3,241	23	16	1,392,730,000	60	57	Western Pacific	Upper Middle Income
3/17/20	CHN	China	81,063	3,225	43	9	1,392,730,000	59	56	Western Pacific	Upper Middle Income
3/16/20	CHN	China	81,020	3,216	25	13	1,392,730,000	58	55	Western Pacific	Upper Middle Income
3/15/20	CHN	China	80,995	3,203	22	9	1,392,730,000	57	54	Western Pacific	Upper Middle Income
3/14/20	CHN	China	80,973	3,194	19	15	1,392,730,000	56	53	Western Pacific	Upper Middle Income
Total			17,345,220	797,246	34272	2004	503,817,631,871	32244	14060		

To export the data in a csv, hover on the above table, click on the three dots, select Export