

Employee Talent Activities Dashboard

Period

All

Week

All

Consulting 1033

Advisory 710

EA 700

Audit 655

GPS 607

Tax 27

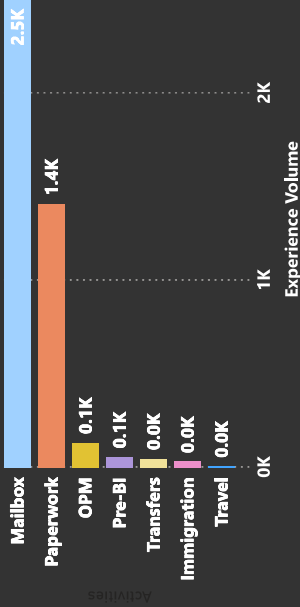
Total Volume

6474

Sum of Volume

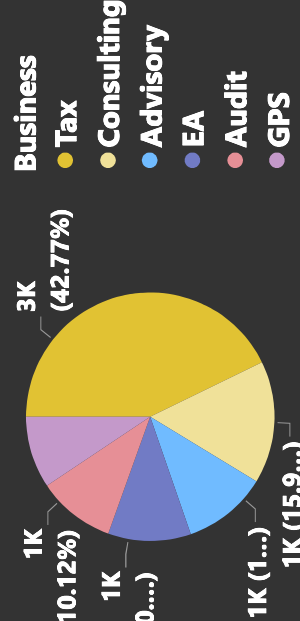
Sum of Experience Volume

by Activities



Total Volumes by Business

Sum of Volumes by Business

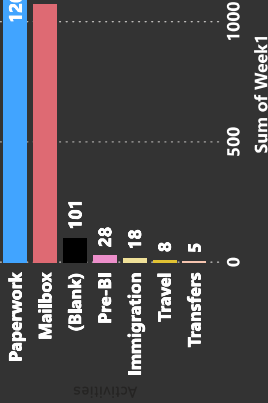


Activities

Week	Immigration	MailBox	OPM	Paperwork	Pre-BI	Transfers	Travel
Week1	13	832	36	93	12	25	1
Week2	0	0	0	0	0	0	0
Week3	12	832	67	211	30	22	0
Week4	6	832	30	104	14	0	0

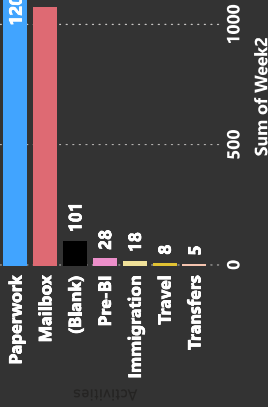
Week1 Activities

Sum of Week1 by Activities



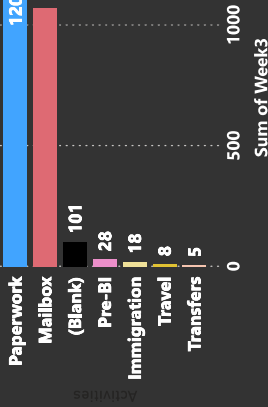
Week2 Activities

Sum of Week2 by Activities



Week3 Activities

Sum of Week3 by Activities



Week4 Activities

Sum of Week4 by Activities

