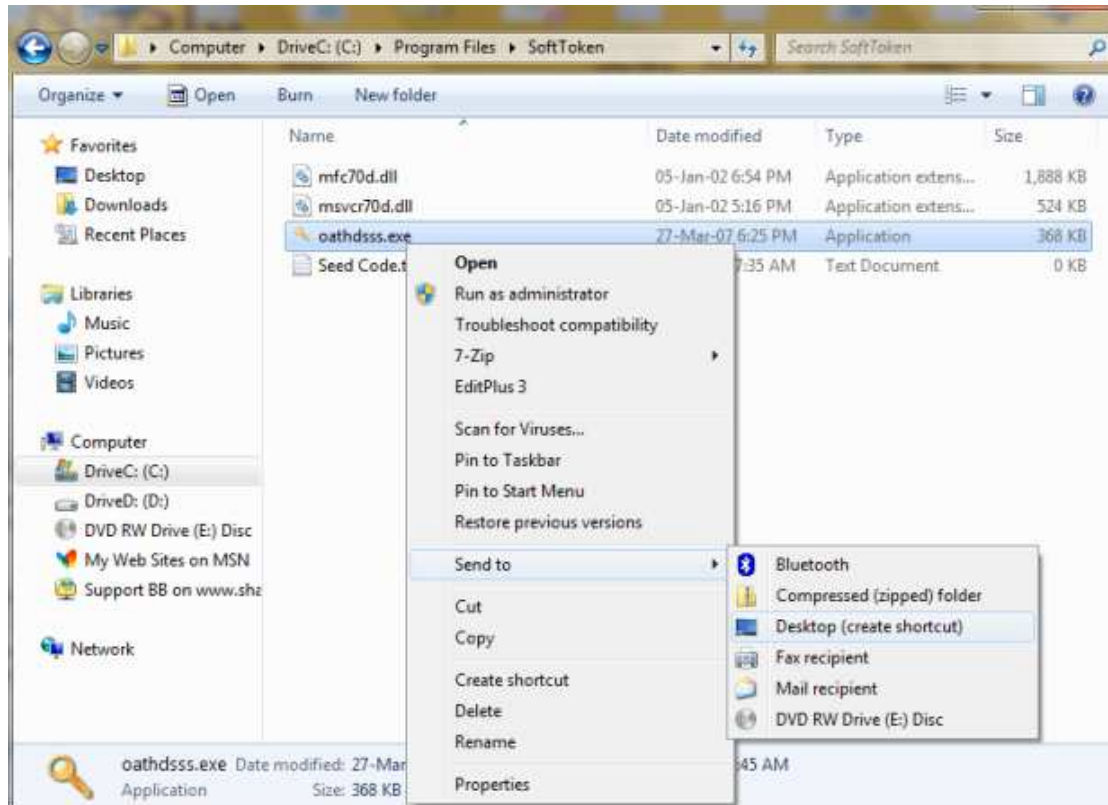


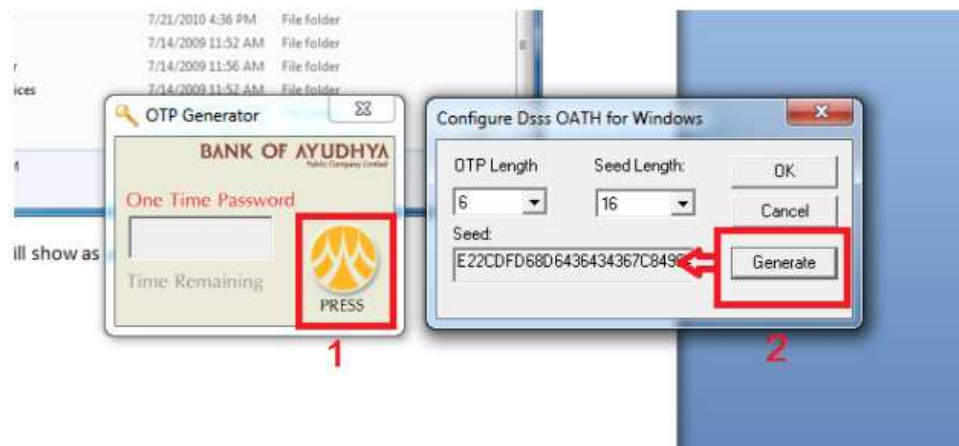
1. Please logon with Admin profile.
2. Please copy Folder Soft Token from \\img2010\Software\BAY_Apps\SoftToken to C:\Program Files
3. Create shortcut to Desktop



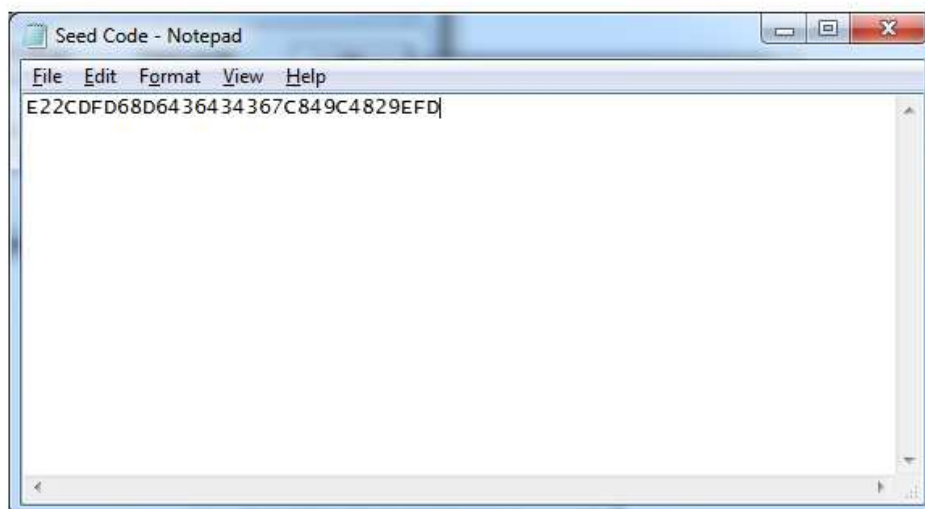
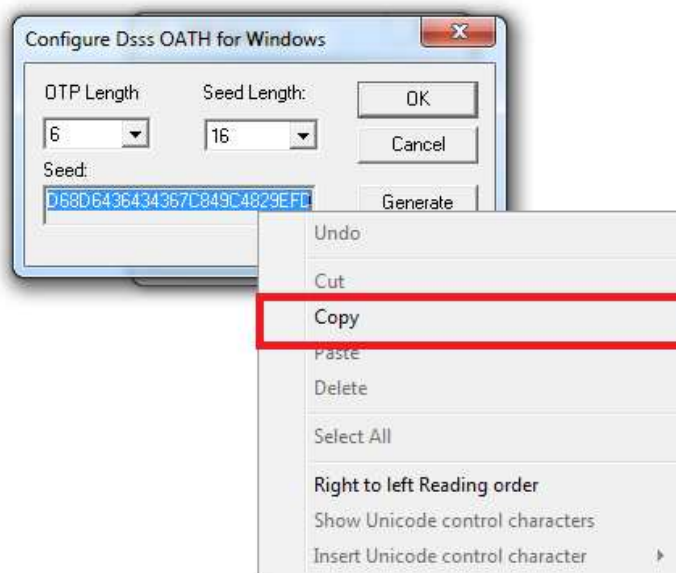
4. Please logon with user profile.
5. Run “oathdsss” in Desktop , it will show as picture below.



6. Click at **Krungsri Logo**(number 1)→**Generate**→(number 2) then it will show the **Seed Code**.



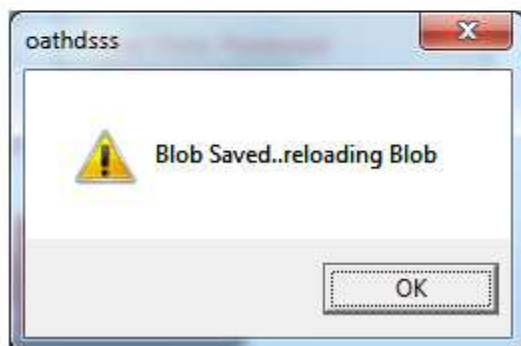
7. Double click the Seed code for select all code that it's on the program. And then copy its send to Accountmanagement team for mapping userID for using the soft token.



8. At setup program, please click OK then will be asked for password, please click No for not password setup.



9. It will show a popup for information, click ok.



10. When complete, it will show as below.



11. Test connect to browser <https://connect.krungsri.com>

--Finish--

วิธี Uninstall SoftToken

1. เข้าไปที่ C:\Program Files\ SoftToken\Uninstall
2. Run : DSSSOATH.reg
3. click YES and OK.
4. แล้วเริ่มลงใหม่ตั้งแต่ขั้นตอนที่ 1 ตามคู่มือ

--Finish--