



Hackatron Report

Gökcan Kahraman

Contents

Team Transfer History

Team Performance Analysis

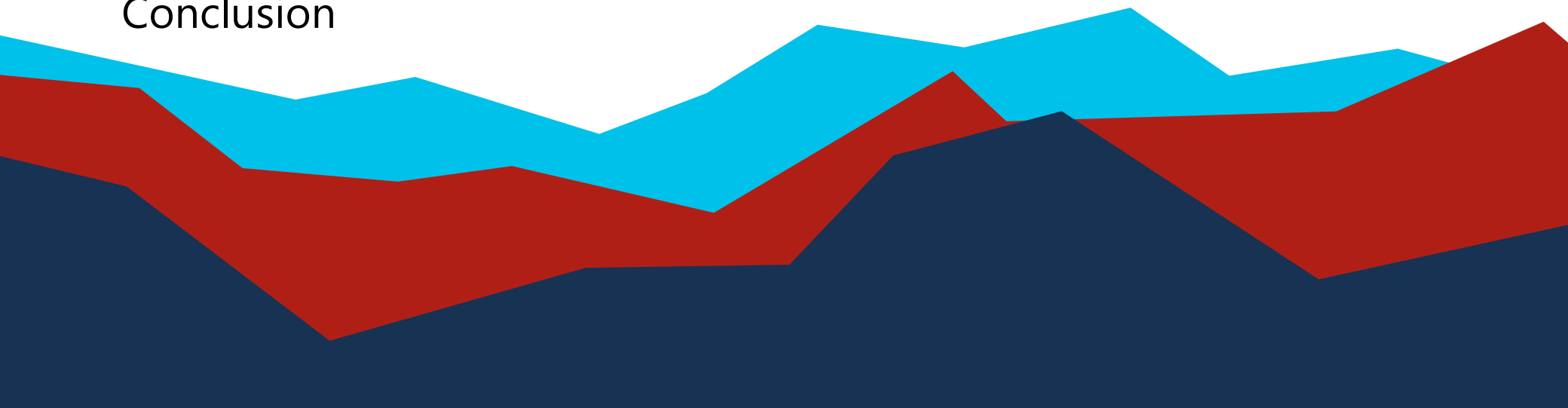
Weakness Analysis

Longlist of the Possible Transfer Players


Detailed Analysis of the Top Target Players

Other Analytical Methods

Conclusion



Team Transfer History



Fabinho – 30



Jordan
Henderson – 33



Roberto
Firmino – 32

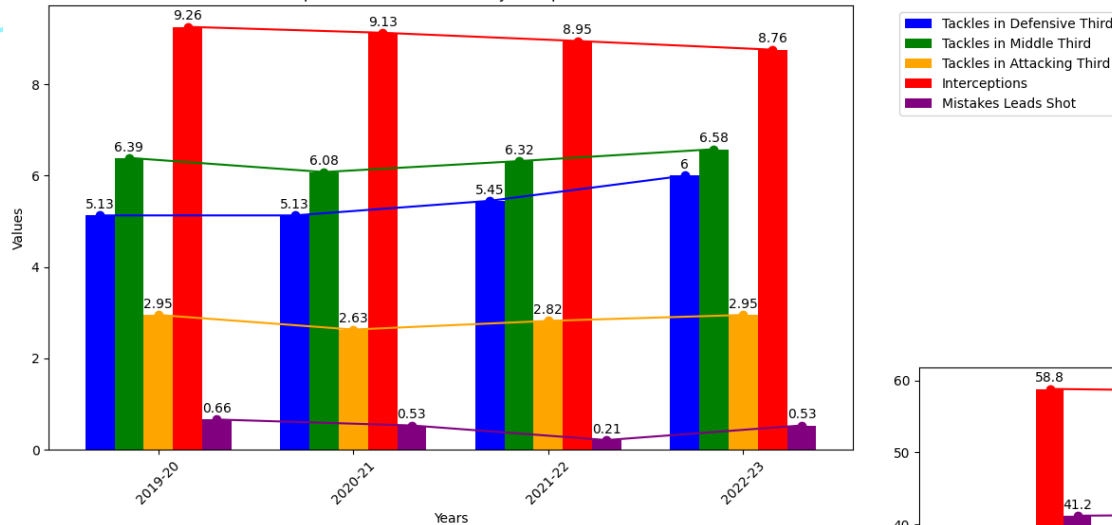
The Principles of Gegenpressing

1. Quick Response
2. Intense Pressure
3. Team Coordination
4. High Energy



Team Transfer History


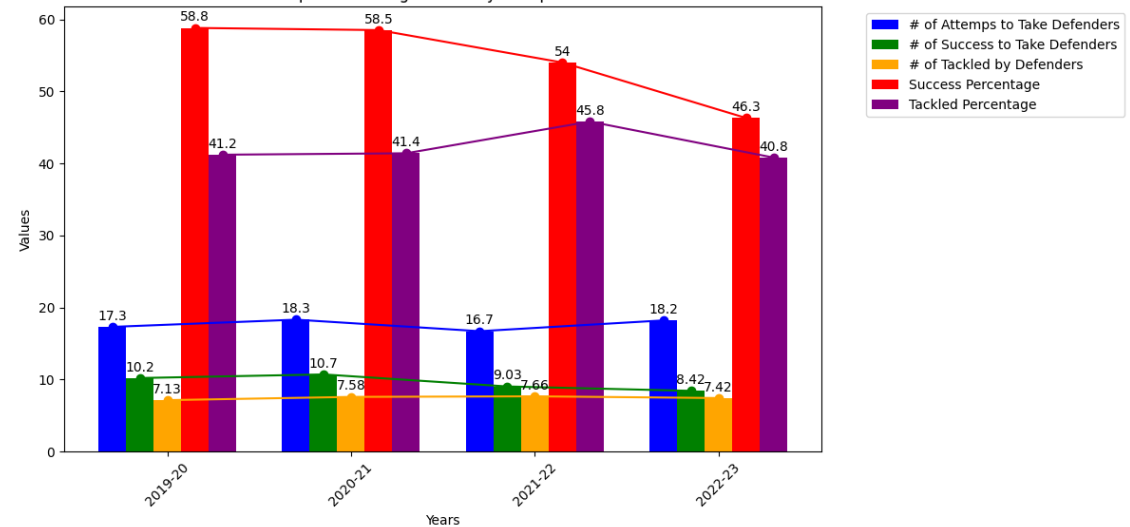
Liverpool Defensive Actions by Year per 90 min



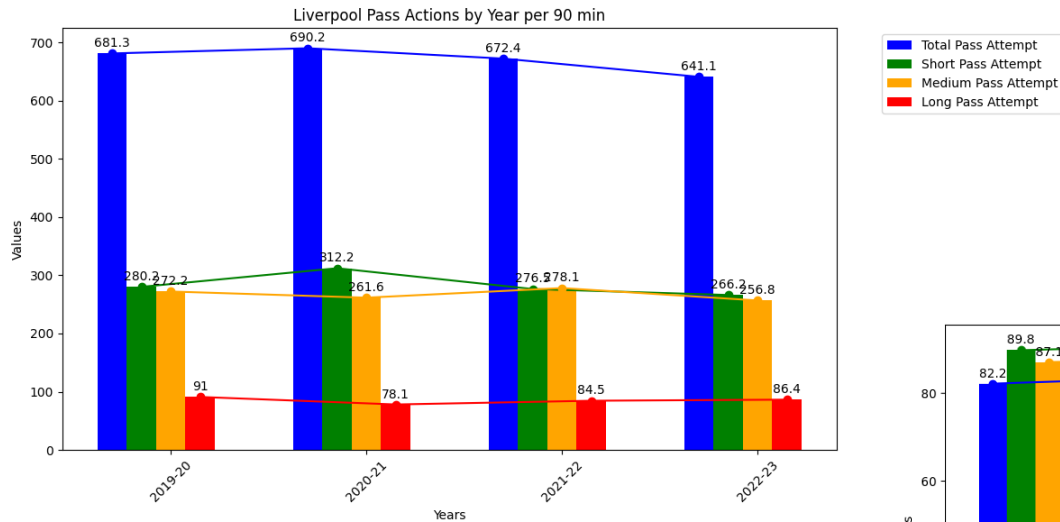
- The team's success rate in dribbling has begun to decrease over the years.

- The number of tackles has increased over the years, it also shows that the opponent has started to play the ball more.
- The decrease in the rate of interception from year to year and the more than doubling of mistakes in the last year have caused the deterioration of the defense.

Liverpool Dribbling Actions by Year per 90 min

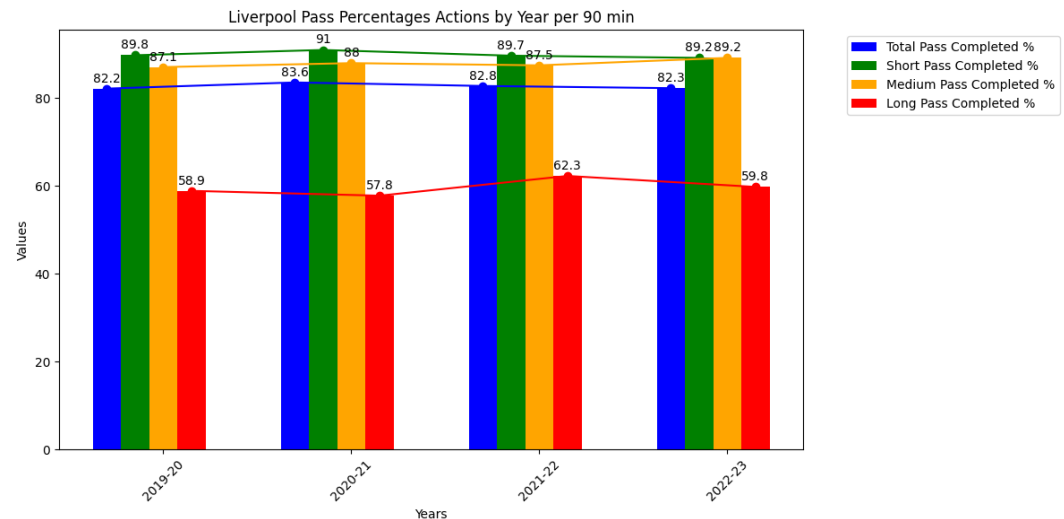


Team Transfer History

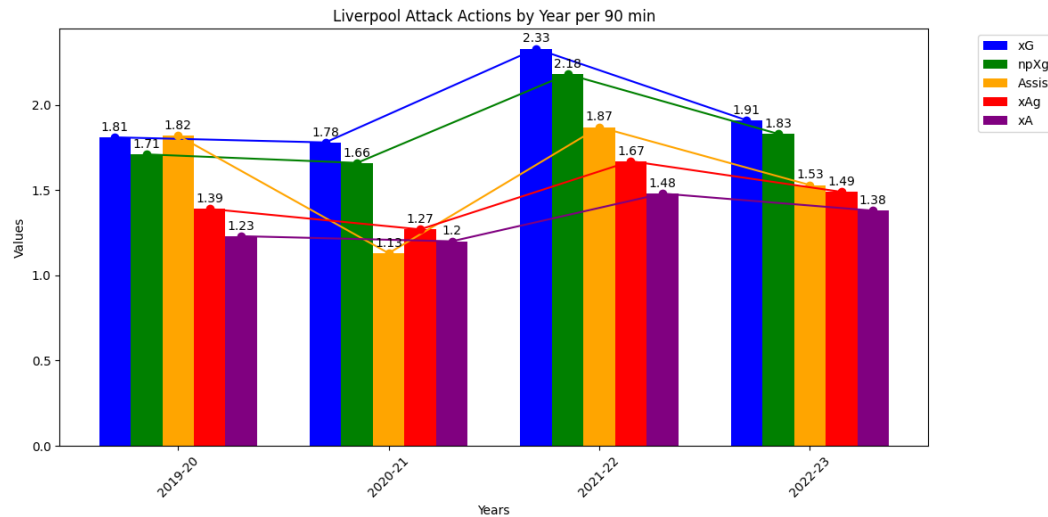


- There is a correlation between the years when the team is doing well and the long pass success rate. This shows that all kinds of passing skills must be integrated into the team.

- The team's pass attempts per match have started to decrease. An attempt is made to capture the long ball usage rate in the oldest year.



Team Transfer History



- The years when the team's goal and assist expectations are highest are the years when it is at its best. However, the rates of the newest year and the oldest year are close. One of the reasons for not playing well in the last year is that more balls are left to the opponent and the ratio of defense and passing ability decreases.



Team Transfer History

Dominik Szoboszlai – 23



vs. Midfielders	vs. Att Mid / Wingers		vs. Midfielders		vs. Att Mid / Wingers		
Standard Stats				Standard Stats			
Statistic	Per 90	Percentile		Per 90	Percentile		
Non-Penalty Goals	0.20	91	<div></div>	0.20	42	<div></div>	
npG: Non-Penalty xG	0.17	90	<div></div>	0.17	30	<div></div>	
Shots Total	2.65	99	<div></div>	2.65	72	<div></div>	
Assists	0.10	59	<div></div>	0.10	21	<div></div>	
xAG: Exp. Assisted Goals	0.21	94	<div></div>	0.21	64	<div></div>	
npG + xAG	0.39	94	<div></div>	0.39	44	<div></div>	
Shot-Creating Actions	4.70	98	<div></div>	4.70	80	<div></div>	
Passes Attempted	65.18	86	<div></div>	65.18	99	<div></div>	
Pass Completion %	82.0%	45	<div></div>	82.0%	91	<div></div>	
Progressive Passes	6.51	81	<div></div>	6.51	92	<div></div>	
Progressive Carries	3.06	96	<div></div>	3.06	39	<div></div>	
Successful Take-Ons	1.41	89	<div></div>	1.41	38	<div></div>	
Touches (Att Pen)	2.38	88	<div></div>	2.38	8	<div></div>	
Progressive Passes Rec	6.82	98	<div></div>	6.82	32	<div></div>	
Tackles	1.48	18	<div></div>	1.48	71	<div></div>	
Interceptions	0.50	10	<div></div>	0.50	64	<div></div>	
Blocks	1.85	94	<div></div>	1.85	99	<div></div>	
Clearances	0.67	13	<div></div>	0.67	75	<div></div>	
Aerials Won	0.40	13	<div></div>	0.40	39	<div></div>	

Alexis Mac Allister – 25




Standard Stats		
Statistic	Per 90	Percentile
Non-Penalty Goals	0.09	63
npG: Non-Penalty xG	0.12	75
Shots Total	1.67	85
Assists	0.21	92
xAG: Exp. Assisted Goals	0.14	76
npG + xAG	0.26	77
Shot-Creating Actions	3.61	88
Passes Attempted	64.16	85
Pass Completion %	85.9%	69
Progressive Passes	6.26	80
Progressive Carries	1.79	71
Successful Take-Ons	1.07	75
Touches (Att Pen)	1.37	57
Progressive Passes Rec	1.73	46
Tackles	2.47	77
Interceptions	0.89	44
Blocks	2.09	98
Clearances	0.63	10
Aerials Won	0.77	44

Liverpool Departures – Newcome Age Average: 25,6 → 22,1




Team Transfer History

Ryan Gravenberch – 23



Standard Stats			
Statistic	Per 90		Percentile
Non-Penalty Goals	0.12	75	
npvG: Non-Penalty xG	0.20	96	
Shots Total	1.60	82	
Assists	0.06	40	
xAG: Exp. Assisted Goals	0.16	84	
npvG + xAG	0.36	92	
Shot-Creating Actions	4.13	93	
Passes Attempted	44.66	40	
Pass Completion %	83.4%	53	
Progressive Passes	7.16	86	
Progressive Carries	2.78	94	
Successful Take-Ons	1.67	95	
Touches (Att Pen)	2.96	94	
Progressive Passes Rec	5.43	95	
Tackles	2.28	67	
Interceptions	1.17	65	
Blocks	1.85	94	
Clearances	1.17	45	
Aerials Won	0.74	41	

Wataru Endo – 31



Standard Stats			
Statistic	Per 90		Percentile
Non-Penalty Goals	0.14	81	
npvG: Non-Penalty xG	0.07	48	
Shots Total	0.93	41	
Assists	0.07	46	
xAG: Exp. Assisted Goals	0.17	85	
npvG + xAG	0.24	70	
Shot-Creating Actions	3.02	74	
Passes Attempted	61.35	79	
Pass Completion %	86.4%	74	
Progressive Passes	5.68	70	
Progressive Carries	0.86	30	
Successful Take-Ons	0.43	25	
Touches (Att Pen)	1.22	50	
Progressive Passes Rec	1.40	36	
Tackles	2.12	59	
Interceptions	1.04	55	
Blocks	1.44	72	
Clearances	1.44	60	
Aerials Won	2.05	90	

Liverpool Departures – Newcome Age Average: 31,2 → 24,3
(Youth Team and Loan Excluded)

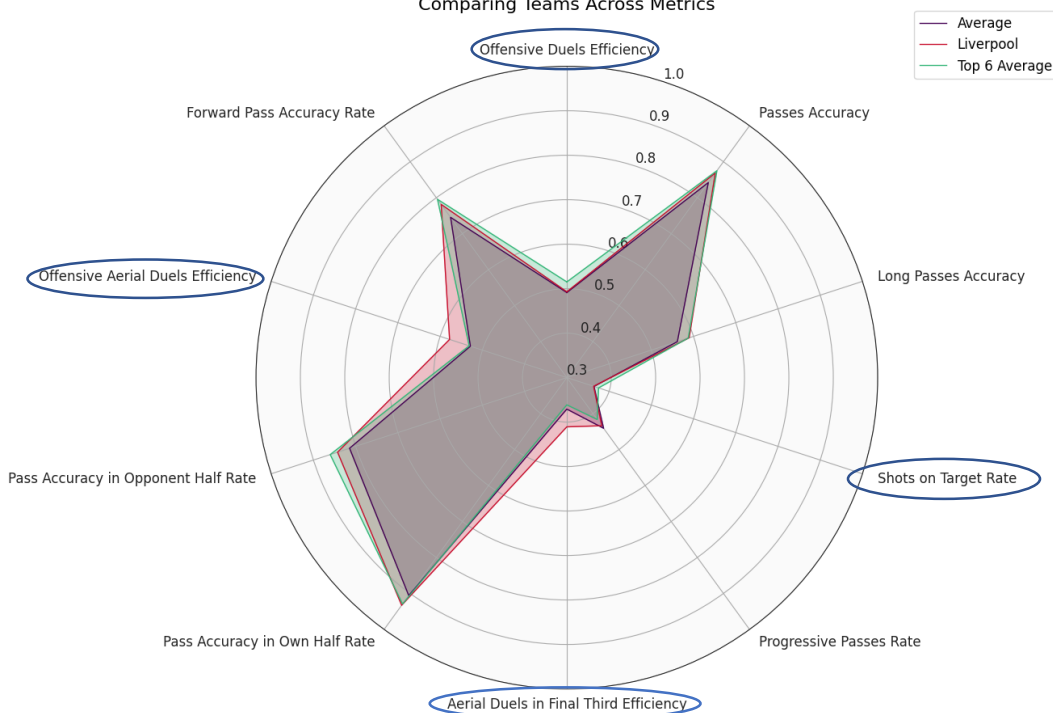


Team Performance Analysis

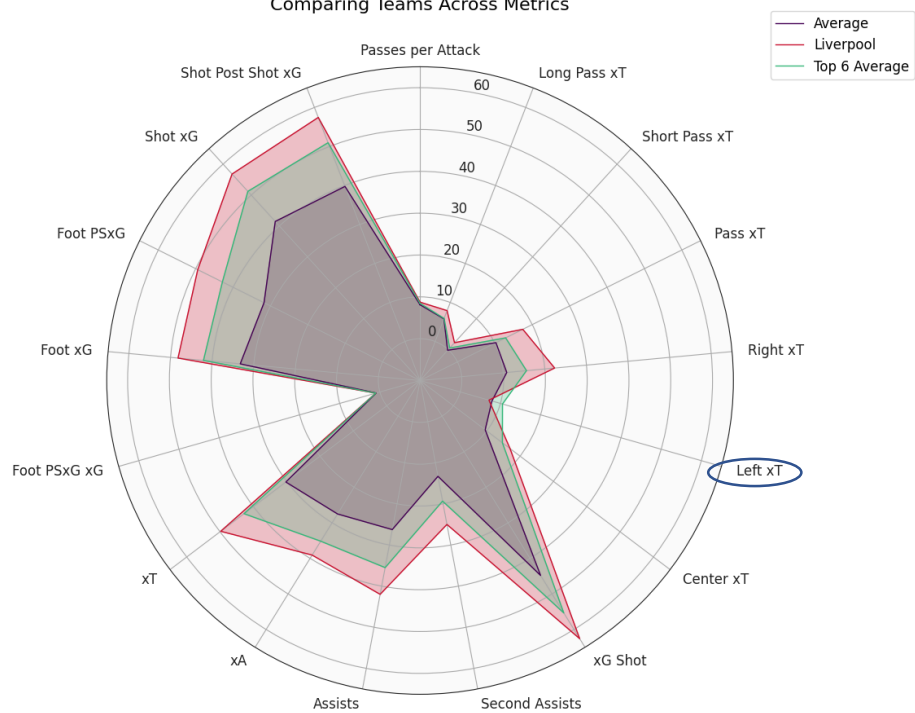
They are very successful in aerial duels, but they are below average in offensive duels. This wear and tear also affects shot on target.

Liverpool are astonishing in all but one offensive metric.

Comparing Teams Across Metrics



Comparing Teams Across Metrics

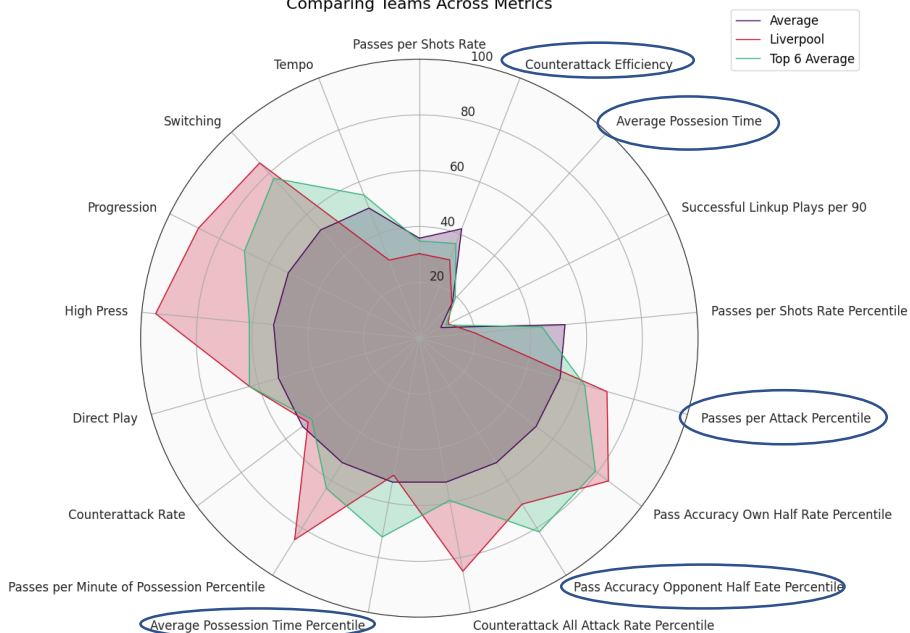


Team Performance Analysis

High progression and switching, low tempo defines a perfect Gegenpress. However, pass accuracy is critical and their passes per attack is high.

The team is much better in defensive metrics than last year. However, taking more defensive action than usual reduced efficiency.

Comparing Teams Across Metrics



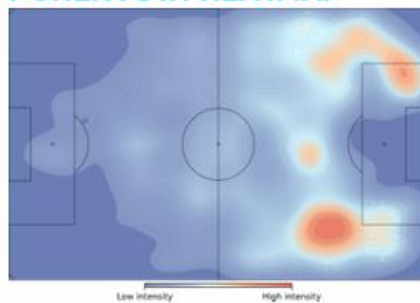
Comparing Teams Across Metrics



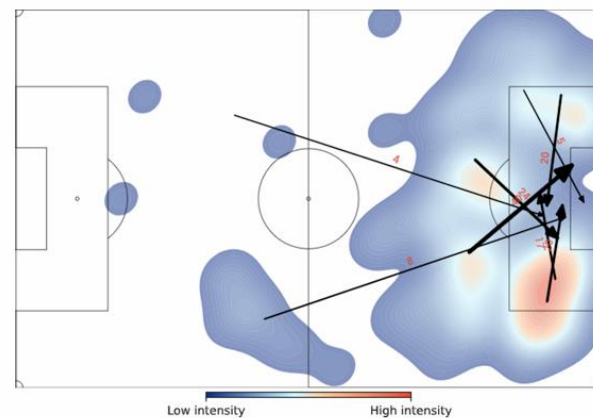
Weakness Analysis

- Liverpool is performing better than last year, especially in terms of defense. However, there are points they need to improve in order to play the best version of the Gegenpress game.
- The team performs well above average everywhere except the left zone. Also, offensive duels are a bit problematic.
- On the defensive side, just like the offense, there is much more disruption in the left region. Even though the team's defensive statistics are high, the increased awareness of one region caused their efficiency to decrease.

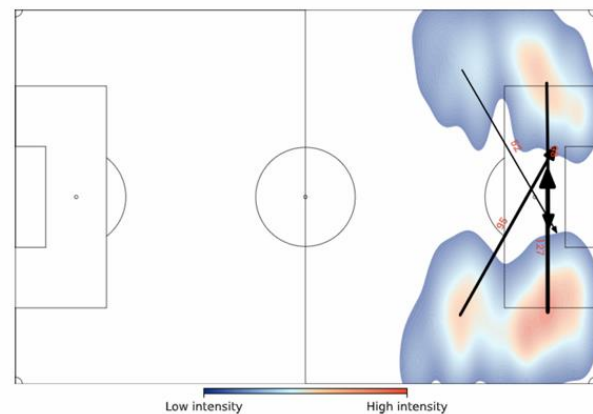
OPPONENT'S xT HEATMAP



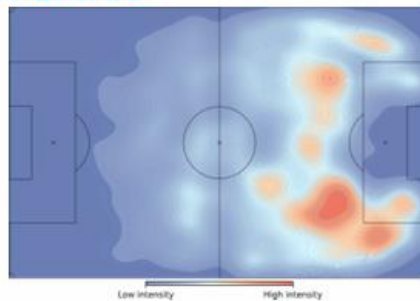
TYPICAL KEY PASSES



TYPICAL CROSSES



xT HEATMAP



Longlist of the Possible Players

- Ar'Jany Martha – 20 – 1.5 M Euro
- Bjorn Meijer – 21 – 9 M Euro



- Positioning and Involvements
- High Attack and Dribbling Skills
- Ecole of De Toekomst



- Discipline and Hard Work
- Pass and Shot Quality
- Involver



Longlist of the Possible Players

- Ferdi Kadioğlu – 24 – 20 M Euro



- Involver
- Creative with Shooting
- Diligence with Loyalty

- Maximilian Mittelstädt – 27 – 5 M Euro



- Variety of Left Defence
- Elite Level of Attacking
- Superiority in Defensive Diversity



Longlist of the Possible Players

- Brahim Díaz – 24 – 20 M Euro



- Can Play Many Formations
- Elite Positioning and Shooter
- Elite Club Experience

- Crysencio Summerville – 22 – 18 M Euro



- Penalty Area Actions
- Dribbler
- Possession and Carrying



Longlist of the Possible Players

- Julian Brandt – 27 – 40 M Euro



- Variety of Formation
- Elite Level of Possessioning
- Master of Passing

- Kaoru Mitoma – 26 – 50 M Euro



- Elite Level Dribbler
- Good Defensive Actions
- Involver



Detailed Analysis of the Top Target Players

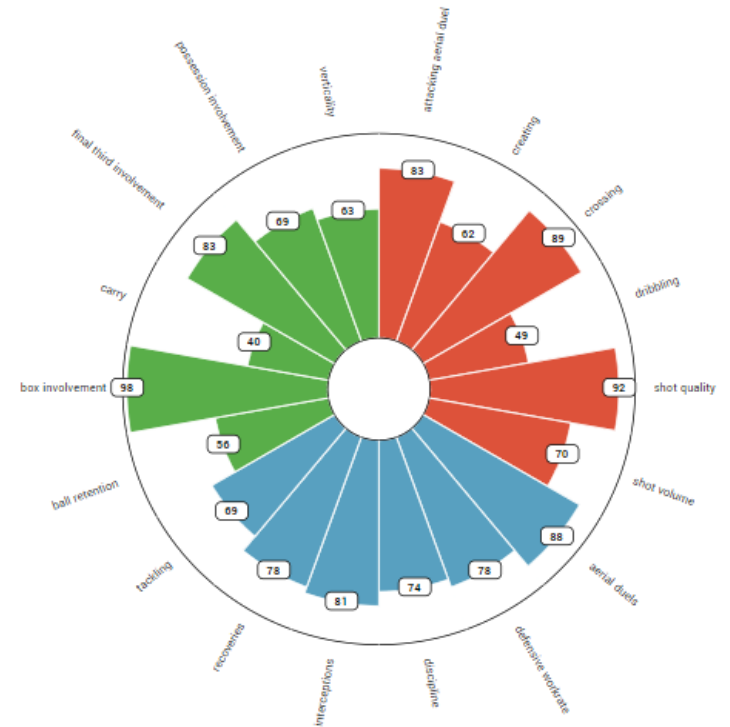


Bjorn Meijer

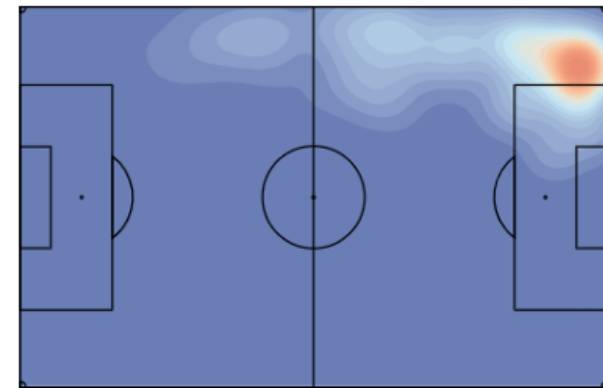
He can do anything defensively

Diversifies attack with passing and shooting quality

Box-to-box and 3rd involvements are very valuable



XT HEATMAP



Detailed Analysis of the Top Target Players



Kaoru Mitoma

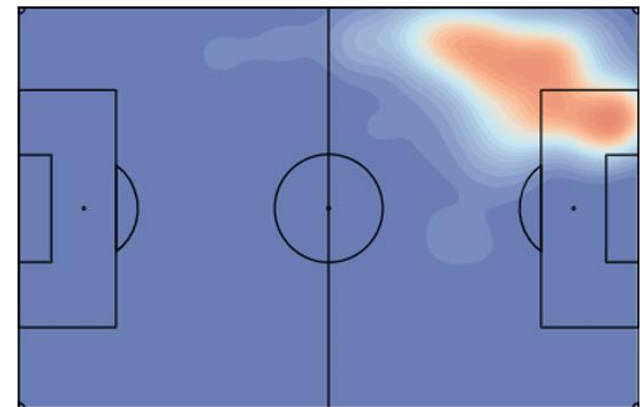
With his incredible speed and dribbling, he can pose a threat at any point in the left zone.

For a wing player, he has an above-average defensive contribution.

It gives the opportunity to both pass successfully and play short passes by approaching half space.



XT HEATMAP



Other Analytical Method

xG Plus/Minus/90		% of Aerials Won	
1. Alieu Fadera • Genk	+1.52	1. Florian Le Joncour • RWD Molenbeek	76.9
2. Joris Kayembe • Genk	+1.47	2. Ross Sykes • Union SG	73.8
3. Thiago • Club Brugge	+1.36	3. Bjorn Meijer • Club Brugge	72.1
4. Casper Terho • Union SG	+1.35	4. Victor Pálsson • Eupen	71.6
5. Bjorn Meijer • Club Brugge	+1.31	5. Jules Van Cleemput • Charleroi	70.7
6. Noah Sadiki • Union SG	+1.28	6. Edgaras Utkus • Cercle Brugge	69.7
7. Jorne Spilleers • Club Brugge	+1.27	7. Daiki Hashioka • Sint-Truiden	68.5
8. Andreas Skov Olsen • Club Brugge	+1.24	8. David Bates • Mechelen	68.3
9. Mathias Rasmussen • Union SG	+1.23	9. Hans Vanaken • Club Brugge	67.9
Casper Nielsen • Club Brugge	+1.23	10. Oleksandr Filin • Eupen	67.6
Compare Leaders		Compare Leaders	

- Meijer's aerial control is top-notch and on my xG list, on par with the forwards.
- Mitoma directs the attack with both carries and passes.

Progressive Carries		Carries into Penalty Area		Progressive Passes Rec	
1. Jeremy Doku • Manchester City	166	1. Jeremy Doku • Manchester City	110	1. Bukayo Saka • Arsenal	422
2. Dejan Kulusevski • Tottenham	126	2. Dejan Kulusevski • Tottenham	70	2. Dejan Kulusevski • Tottenham	309
3. Bukayo Saka • Arsenal	123	3. Gabriel Martinelli • Arsenal	68	3. Gabriel Martinelli • Arsenal	303
4. Chiedozie Ogbene • Luton Town	122	4. Alejandro Garnacho • Manchester Utd	66	4. Kaoru Mitoma • Brighton	239
5. Kaoru Mitoma • Brighton	121	5. Kaoru Mitoma • Brighton	62	5. Son Heung-min • Tottenham	236
6. Alejandro Garnacho • Manchester Utd	118	6. Marcus Rashford • Manchester Utd	59	6. Mohamed Salah • Liverpool	232
7. Bernardo Silva • Manchester City	110	7. Raheem Sterling • Chelsea	58	7. Raheem Sterling • Chelsea	226
8. Gabriel Martinelli • Arsenal	109	8. Bukayo Saka • Arsenal	52	8. Phil Foden • Manchester City	225
Raheem Sterling • Chelsea	109	Mohamed Salah • Liverpool	52	9. Jeremy Doku • Manchester City	221
10. Pedro Neto • Wolves	97	10. Phil Foden • Manchester City	50	10. Simon Adingra • Brighton	199
Compare Leaders		Compare Leaders		Compare Leaders	



Conclusion

- Liverpool, in accordance with its philosophy Gegenpress, must be superior in team coordination and in all physical situations. According to statistics, although Klopp can reflect his game philosophy on the field, Liverpool has a weakness in playing in the left zone of the game.
- In order to prevent this, Meijer, who is involved in every part of the game at left back, and Mitoma, who will carry the game threat to the left region with his dribbling-passing threats, enable the team to play Gegenpress at a utopian level.





**FOOTBALL
FORUM 2024**
HUNGARY

Thanks!