

A COMPREHENSIVE ANALYSIS OF FINANCIAL PERFORMANCE:

INSIGHTS FROM LEADING BANKS

TEAM TEAM ID:NM2023TMID02284

TEAM SIZE :5

TEAM LEADER:B.GOKILALAKSHMI

TEAM MEMBER:P.ABINAYA

TEAM MEMBER: EL.ALAGUMEENAL

TEAM MEMBER:M.FARINA BEGAM

TEAM MEMBER:A.PRIYADHARSHINI

INTRODUCTION

financial performance analysis is a multispecialized approach to evaluating a company's financial performance. It is the process of examining a business enterprise's financial records, statements, tools and process.

Tableau interface showing a dashboard titled "Tableau - dashboard [Recovered] - Tableau license expires in 11 days". The interface includes a menu bar (File, Data, Worksheet, Dashboard, Story, Analysis, Map, Format, Server, Window, Help) and a toolbar with various icons for navigation and editing.

The main view displays a table titled "Sheet 1" with columns: Bank, Country, Country 1, Landmass, Balance Sh., Rank, and Total A. The table lists various banks and their associated data, including ABN AMRO Gro., Agricultural Ba., Agricultural De., Australia & Ne., Banco Bradesc., Banco do Brasil., Banco Sabadell, Banco Santand., Bank of America, Bank of Beijing, Bank of China, Bank of Commu., Bank of Jiangsu, Bank of Montre., Bank of New Yo., Bank of Nova S., Bank of Shangh., Bankia, Barclays PLC, Bayerische Lan., and BB&T Corporati..

The interface also shows a sidebar with "Data" and "Analytics" tabs, a search bar, and a list of tables (Balance Sheet, Country 1, Country, Bank, Landmass, Measure Names, AVG(0.0), Rank, Total Assets Us B, Clipboard_20230428T13..., Latitude (generated), Longitude (generated), Measure Values). The "Columns" shelf contains "Measure Na..", and the "Rows" shelf contains "Bank", "Country", "Country 1", "Landmass", and "Balance She..".

The "Marks" shelf is set to "Automatic". The "Measure Values" shelf contains "SUM(Rank)" and "SUM(Total Assets U..)".

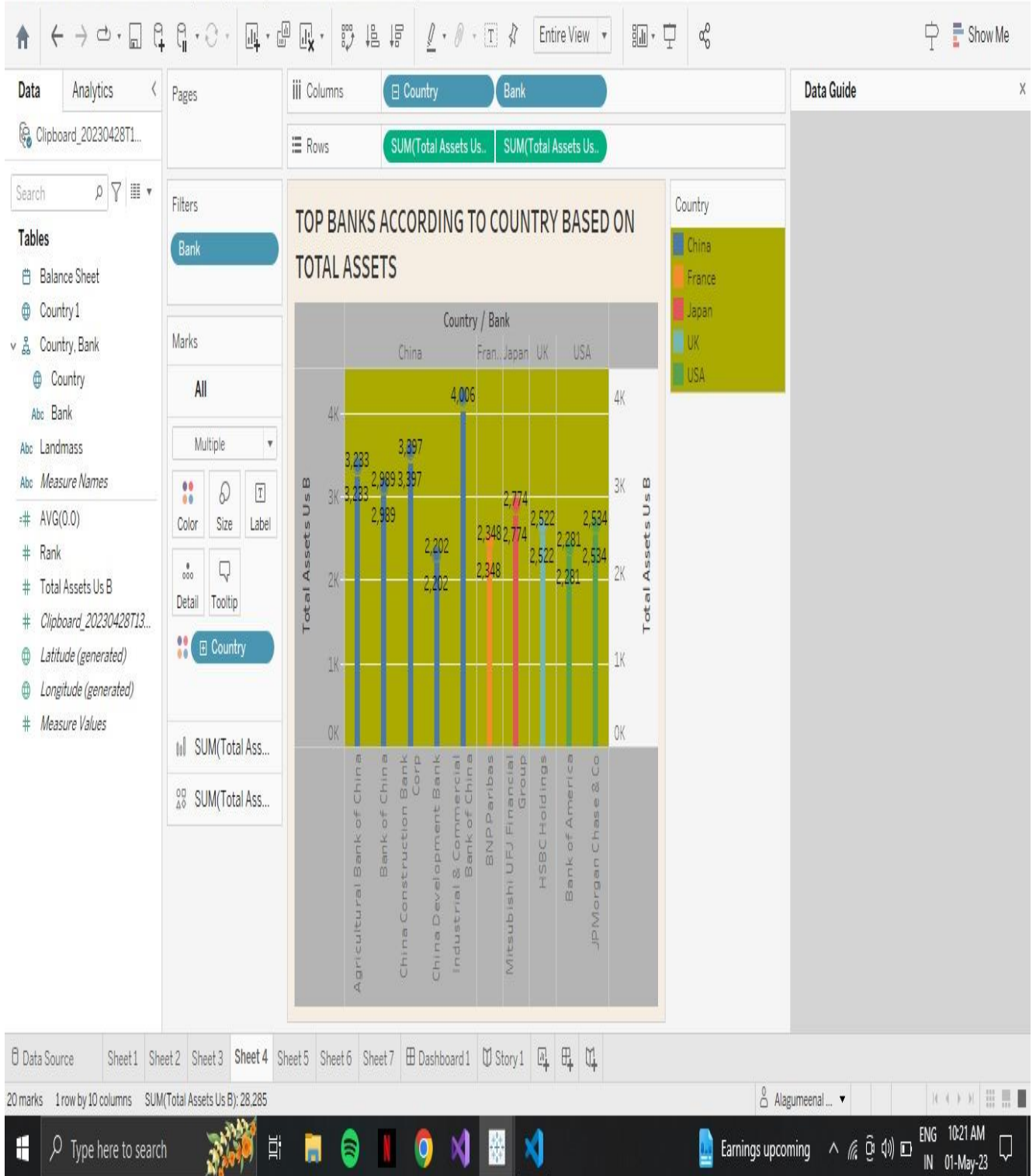
The bottom status bar indicates "240 marks", "120 rows by 2 columns", and "SUM of Measure Values: 107,136". The user profile "Alagumeenal ..." is visible in the bottom right corner.

Bank	Country	Country 1	Landmass	Balance Sh.	Rank	Total A
ABN AMRO Gro..	Netherlands	Netherlands	Europe	31-Dec-17	65	47
Agricultural Ba..	China	People's Republic of China	Asia	31-Dec-17	3	3,23
Agricultural De..	China	People's Republic of China	Asia	30-Jun-17	38	87
Australia & Ne..	Australia	Commonwealth of Austral..	Oceania	30-Sep-17	47	70
Banco Bradesc..	Brazil	Brazil	South America	31-Dec-17	82	36
Banco do Brasil..	Brazil	Brazil	South America	31-Dec-17	71	41
Banco Sabadell	Spain	Kingdom of Spain	Europe	31-Dec-17	101	26
Banco Santand..	Spain	Kingdom of Spain	Europe	31-Dec-17	18	1,73
Bank of America	USA	United States of America	North America	31-Dec-17	9	2,28
Bank of Beijing	China	People's Republic of China	Asia	30-Sep-17	84	34
Bank of China	China	People's Republic of China	Asia	31-Dec-17	4	2,98
Bank of Commu..	China	People's Republic of China	Asia	31-Dec-17	22	1,38
Bank of Jiangsu	China	People's Republic of China	Asia	30-Sep-17	100	26
Bank of Montre..	Canada	Canada	North America	31-Dec-17	55	57
Bank of New Yo..	USA	United States of America	North America	31-Dec-17	79	37
Bank of Nova S..	Canada	Canada	North America	31-Dec-17	44	75
Bank of Shangh..	China	People's Republic of China	Asia	30-Sep-17	97	27
Bankia	Spain	Kingdom of Spain	Europe	31-Dec-17	106	25
Barclays PLC	UK	United Kingdom of Great..	Europe	31-Dec-17	19	1,52
Bayerische Lan..	Germany	Germany	Europe	30-Jun-17	102	26
BB&T Corporati..	USA	United States of America	North America	31-Dec-17	115	22

SHEET2

Tableau - dashboard [Recovered] - Tableau license expires in 11 days

File Data Worksheet Dashboard Story Analysis Map Format Server Window Help

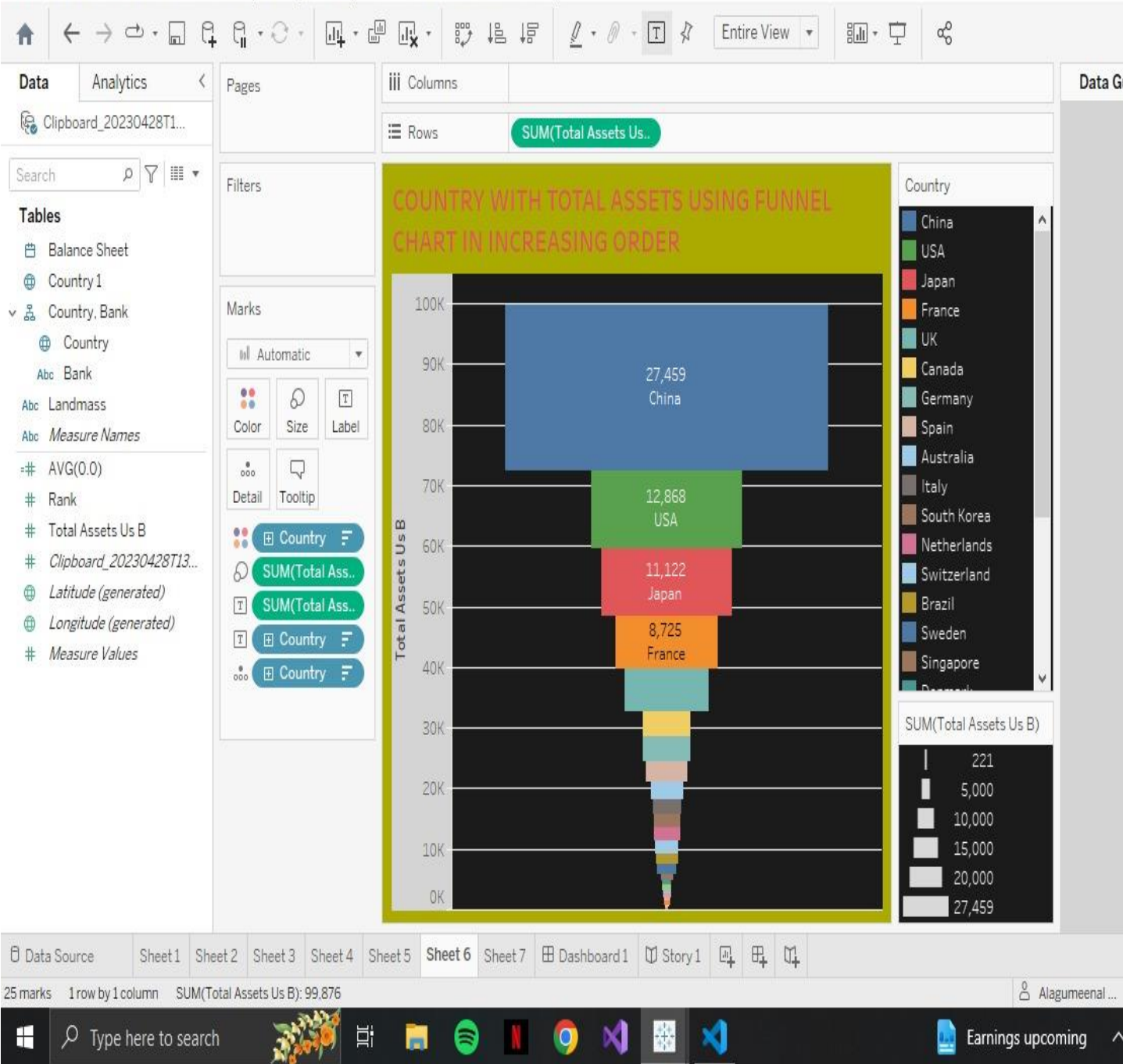


SHEET3

Sheet1

Tableau - dashboard [Recovered] - Tableau license expires in 11 days

File Data Worksheet Dashboard Story Analysis Map Format Server Window Help





Data

Clipboard_20230428T1...

Search

Tables

- Balance Sheet
- Country1
- Country, Bank
- Country
- Abc Bank
- Abc Landmass
- Abc Measure Names
- AVG(0.0)
- Rank
- Total Assets Us B
- Clipboard_20230428T13...
- Latitude (generated)
- Longitude (generated)
- Measure Values

Pages

Columns

Rows

Filters

Bank

Marks

Text

Color Size Text

Detail Tooltip

Bank

SUM(Total Ass..)

Bank

TOP BANK ACCORDING TO TOTAL ASSETS

Lloyds Banking Group Wells Fargo Bank Citigroup Inc

Postal Savings Bank of China HSBC Holdings

Sumitomo Mitsui Financial Group Societe Generale

Japan Post Bank Mitsubishi UFJ Financial Group

Bank of China Agricultural Bank of China Deutsche Bank

Industrial & Commercial Bank of China

Banco Santander China Construction Bank Corp

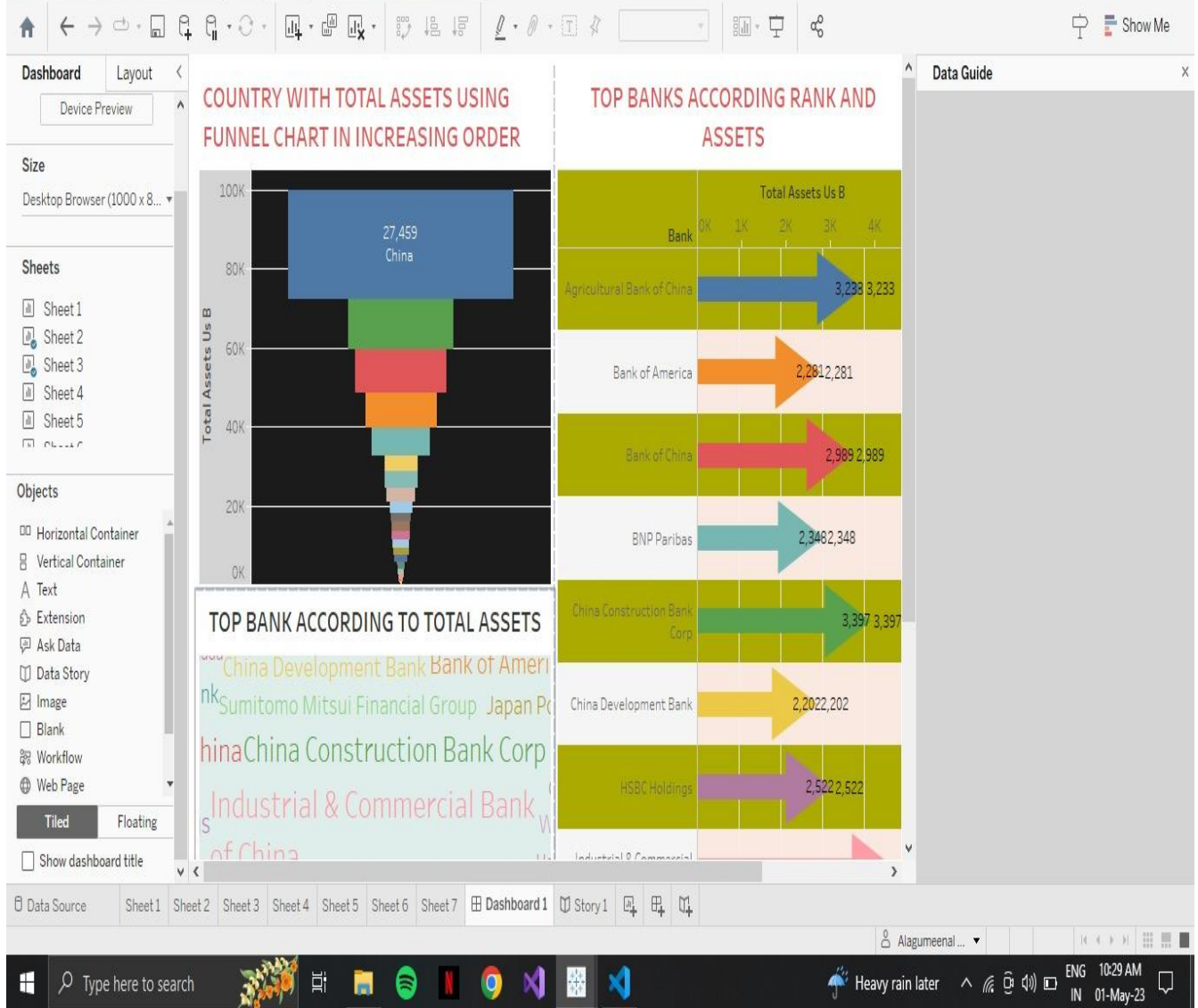
China Development Bank Credit Agricole Group

JPMorgan Chase & Co Bank of America

Mizuho Financial Group Bank of Communications Citigroup Inc

Bank

- Agricultural Bank of China
- Banco Santander
- Bank of America
- Bank of China
- Bank of Communications
- Barclays PLC
- BNP Paribas
- China Construction Bank Corp
- China Development Bank
- Citigroup Inc
- Credit Agricole Group
- Deutsche Bank
- Groupe BPCE
- HSBC Holdings
- Industrial & Commercial Bank of China
- Japan Post Bank
- JPMorgan Chase & Co
- Lloyds Banking Group
- Mitsubishi UFJ Financial Group
- Mizuho Financial Group
- Postal Savings Bank of China
- Royal Bank of Canada
- Societe Generale
- Sumitomo Mitsui Financial Group





Story Layout

New story point

Blank

Duplicate

- Sheet 1
- Sheet 2
- Sheet 3
- Sheet 4
- Sheet 5
- Sheet 6
- Sheet 7
- Dashboard 1

A Drag to add text

☒ Show title

Size

Story (1016 x 964)

Story 1

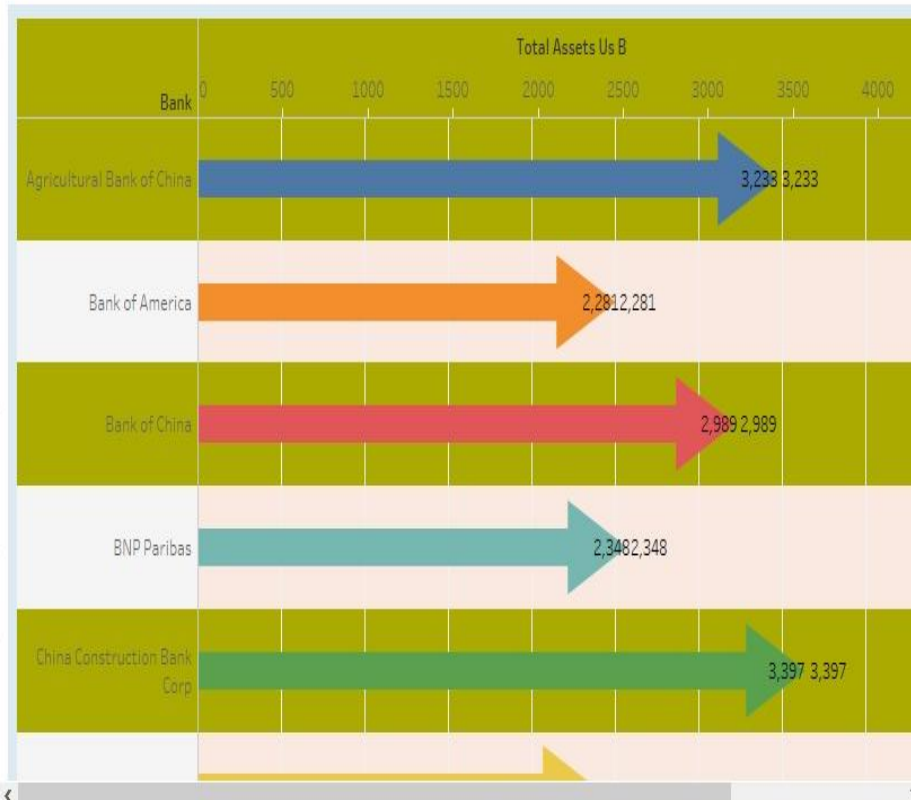
THIS GRAPH EXPLAIN
ABOUT THE TOP
BANKS BASED ON

THIS SHEET EXPLAIN
ABOUT THE TOP BANK
ACCORDING TO TOTAL

THIS GRAPH EXPLAIN
ABOUT THE TOP BANK
ACCORDING TO THE

THIS PIE CHART
EXPLAIN ABOUT THE
TOP 10 COUNTRIES

THIS FUNNEL CHART
EXPLAIN ABOUT THE
COUNTRY WITH THE



Data Guide

Data Source Sheet 1 Sheet 2 Sheet 3 Sheet 4 Sheet 5 Sheet 6 Sheet 7 Dashboard 1 Story 1

Alagumeenal...