

Cucumber Report

Jul 26, 2023, 1:05:02 PM

Start : Jul 26, 1:05:01.971 PM

End : Jul 26, 1:05:02.056 PM

Duration : 0.085 s

Features

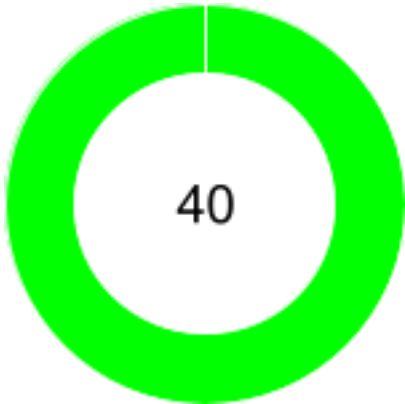
Scenarios

Steps

PASSED - 7
FAILED - 0
SKIPPED - 0

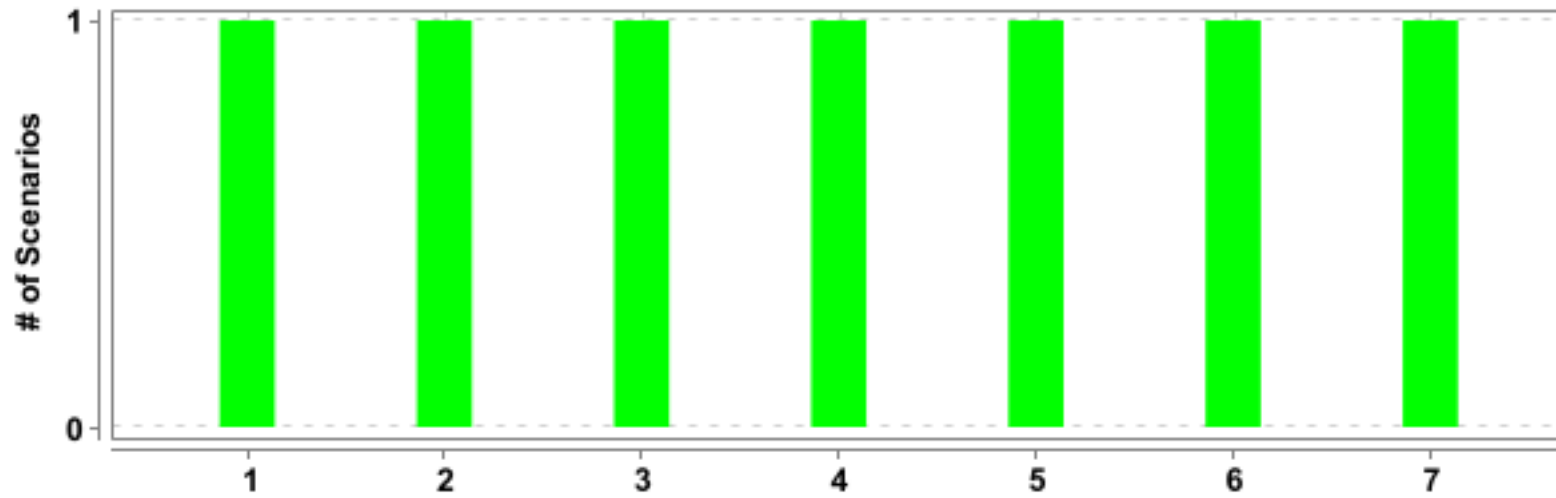
PASSED - 7
FAILED - 0
SKIPPED - 0

PASSED - 40
FAILED - 0
SKIPPED - 0

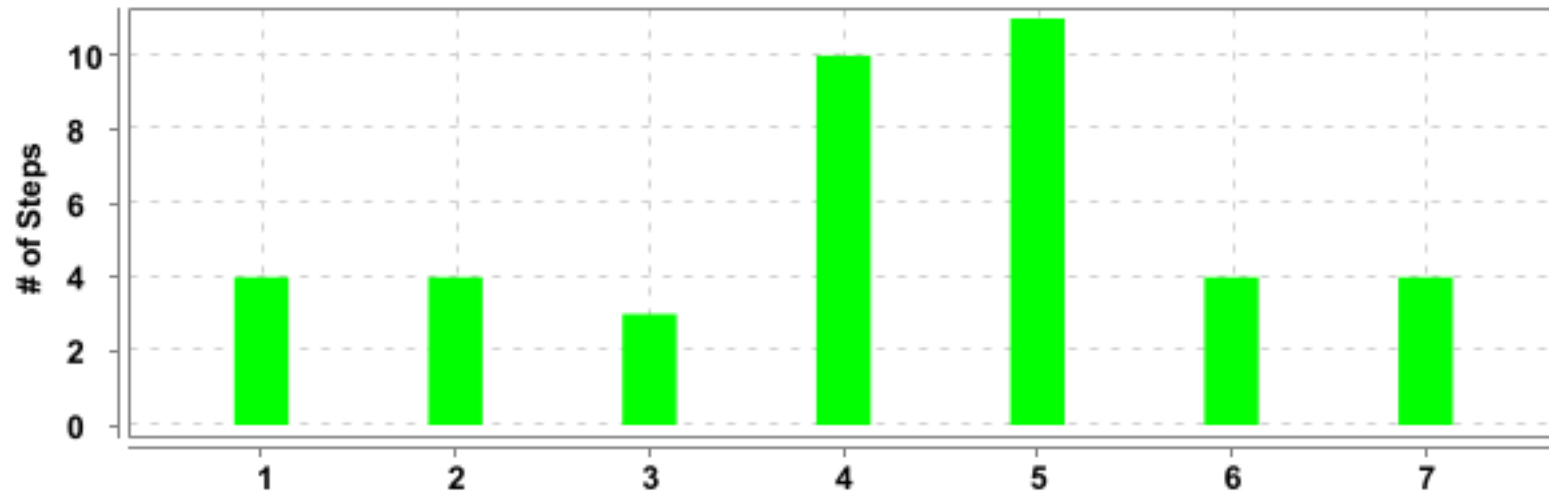


Feature		Scenario				Step			
Name	Duration	T	P	F	S	T	P	F	S
<u>Account Summary</u>	0.017 s	1	1	0	0	4	4	0	0
<u>Account Summary</u>	0.001 s	1	1	0	0	4	4	0	0
<u>Account Summary</u>	0.001 s	1	1	0	0	3	3	0	0
<u>Account Summary</u>	0.002 s	1	1	0	0	10	10	0	0
<u>Account Summary</u>	0.003 s	1	1	0	0	11	11	0	0
<u>Account Summary</u>	0.001 s	1	1	0	0	4	4	0	0
<u>Account Summary</u>	0.001 s	1	1	0	0	4	4	0	0

TAG	Scenario				Feature			
Name	T	P	F	S	T	P	F	S
@tag	7	7	0	0	7	7	0	0
@tag1	7	7	0	0	7	7	0	0





#	Feature Name	T	P	F	S	Duration
1	<u>Account Summary</u>	1	1	0	0	0.017 s
2	<u>Account Summary</u>	1	1	0	0	0.001 s
3	<u>Account Summary</u>	1	1	0	0	0.001 s
4	<u>Account Summary</u>	1	1	0	0	0.002 s
5	<u>Account Summary</u>	1	1	0	0	0.003 s
6	<u>Account Summary</u>	1	1	0	0	0.001 s
7	<u>Account Summary</u>	1	1	0	0	0.001 s

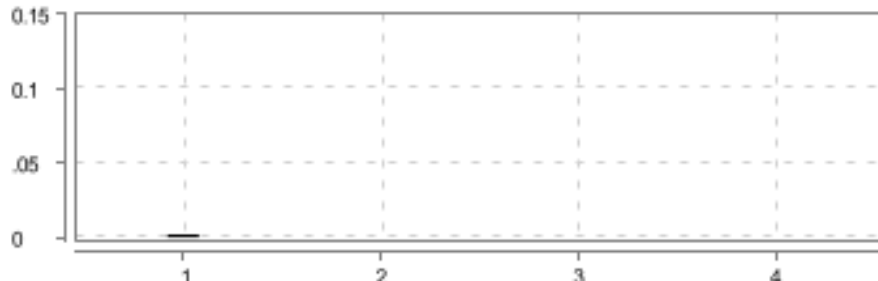



#	Feature Name	Scenario Name	T	P	F	S	Duration
1	<u>Account Summary</u>	<u>To view Account Summary</u>	4	4	0	0	0.014 s
2		<u>To view Current Balance</u>	4	4	0	0	0.001 s
3		<u>To view the Payment History</u>	3	3	0	0	0.001 s
4		<u>To Print and export Payment</u>	10	10	0	0	0.002 s
5		<u>To Search the Payment</u>	11	11	0	0	0.003 s
6		<u>To View Payment</u>	4	4	0	0	0.001 s
7		<u>To Print the Payment</u>	4	4	0	0	0.001 s

Account Summary



PASSED	DURATION - 0.017 s	Scenarios		Steps	
/ 1:05:01.971 PM // 1:05:01.988 PM /		Total - 1		Total - 4	
		Pass - 1		Pass - 4	
		Fail - 0		Fail - 0	
		Skip - 0		Skip - 0	

To view Account Summary

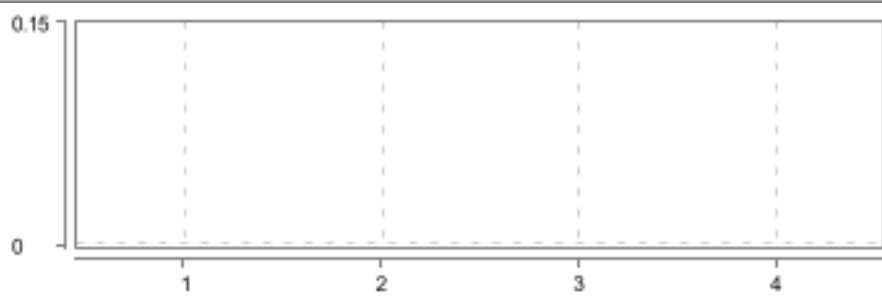

<div>PASSED</div> <div>DURATION - 0.014 s</div>	<div></div>	<div>Steps</div> <div>Total - 4</div> <div>Pass - 4</div> <div>Fail - 0</div> <div>Skip - 0</div>	<div></div>
<div>/ 1:05:01.974 PM // 1:05:01.988 PM /</div>			
<div>Account Summary</div>			
<div>@tag @tag1</div>			

#	Step / Hook Details	Status	Duration
1	Given Launch the Cyclos application	PASSED	0.002 s
2	When Click on Banking	PASSED	0.000 s
3	And check whether it is in member account	PASSED	0.000 s
4	Then display the account summary	PASSED	0.000 s

Account Summary



PASSED	DURATION - 0.001 s	Scenarios		Steps	
/ 1:05:02.002 PM // 1:05:02.003 PM /		Total - 1		Total - 4	
		Pass - 1		Pass - 4	
		Fail - 0		Fail - 0	
		Skip - 0		Skip - 0	

To view Current Balance

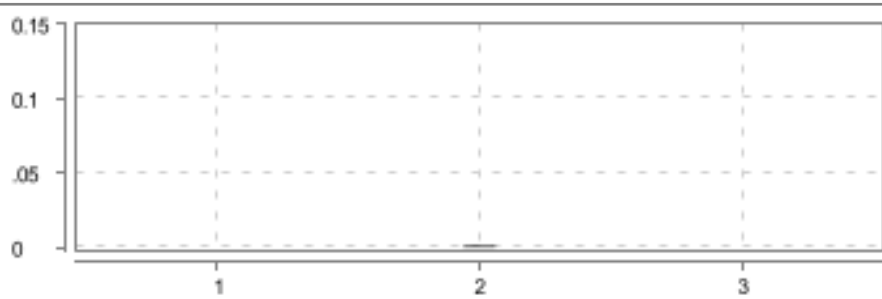

<div>PASSED</div>	<div>DURATION - 0.001 s</div>	<div></div>	<div>Steps</div>	<div></div>
<div>/ 1:05:02.002 PM // 1:05:02.003 PM /</div>			<div>Total - 4</div>	
<div>Account Summary</div>			<div>Pass - 4</div>	
<div>@tag @tag1</div>			<div>Fail - 0</div>	
			<div>Skip - 0</div>	

#	Step / Hook Details	Status	Duration
1	Given Launch the Cyclos application	PASSED	0.000 s
2	When Click on Banking	PASSED	0.000 s
3	And check whether it is in member account	PASSED	0.000 s
4	Then display the Current Balance	PASSED	0.000 s

Account Summary

PASSED	DURATION - 0.001 s	Scenarios		Steps	
/ 1:05:02.014 PM // 1:05:02.015 PM /		Total - 1		Total - 3	
		Pass - 1		Pass - 3	
		Fail - 0		Fail - 0	
		Skip - 0		Skip - 0	


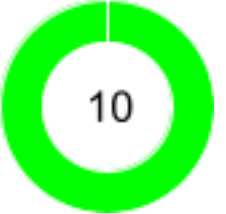
To view the Payment History

<div>PASSED</div>	<div>DURATION - 0.001 s</div>		Steps	
<div>/ 1:05:02.014 PM // 1:05:02.015 PM /</div>			Total - 3	
<div>Account Summary</div>			Pass - 3	
<div>@tag @tag1</div>			Fail - 0	
			Skip - 0	

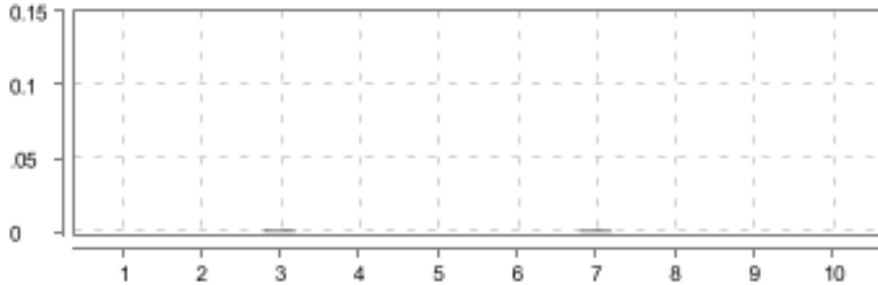
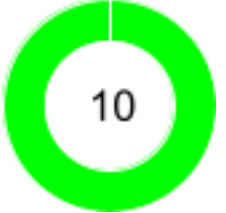
#	Step / Hook Details	Status	Duration
1	Given Launch the Cyclos application	PASSED	0.000 s

#	Step / Hook Details	Status	Duration
2	When Click on Notification icon	PASSED	0.001 s
3	Then display the payment history	PASSED	0.000 s

Account Summary


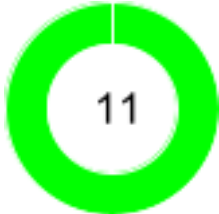
PASSED	DURATION - 0.002 s	Scenarios		Steps	
/ 1:05:02.026 PM // 1:05:02.028 PM /		Total - 1		Total - 10	
		Pass - 1		Pass - 10	
		Fail - 0		Fail - 0	
		Skip - 0		Skip - 0	

To Print and export Payment

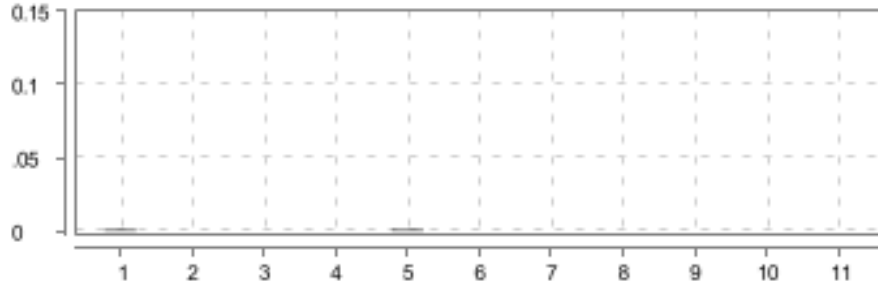

PASSED	DURATION - 0.002 s		Steps	
/ 1:05:02.026 PM // 1:05:02.028 PM /			Total - 10	
Account Summary			Pass - 10	
@tag @tag1			Fail - 0	
			Skip - 0	

#	Step / Hook Details	Status	Duration
1	Given Launch the Cyclos application	PASSED	0.000 s
2	When Click on Banking	PASSED	0.000 s
3	And click on payment to user	PASSED	0.001 s
4	And click pick from your contact list and select a contact	PASSED	0.000 s
5	And enter the amount and click Scheduling	PASSED	0.000 s
6	And select the schedules and enter the number of installments	PASSED	0.000 s
7	And click Description	PASSED	0.001 s
8	And click next icon	PASSED	0.000 s
9	And click confirm	PASSED	0.000 s
10	Then Print the receipt	PASSED	0.000 s

Account Summary



PASSED	DURATION - 0.003 s	Scenarios		Steps	
/ 1:05:02.037 PM // 1:05:02.040 PM /		Total - 1		Total - 11	
		Pass - 1		Pass - 11	
		Fail - 0		Fail - 0	
		Skip - 0		Skip - 0	

To Search the Payment

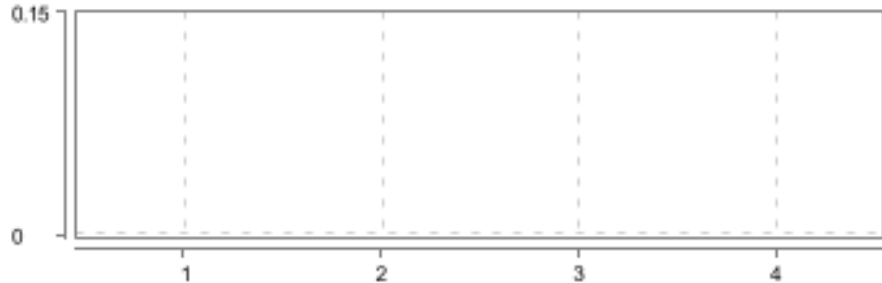

<div>PASSED</div> <div>DURATION - 0.003 s</div>	<div></div>	<div>Steps</div> <div>Total - 11</div> <div>Pass - 11</div> <div>Fail - 0</div> <div>Skip - 0</div>	<div></div>
<div>/ 1:05:02.037 PM // 1:05:02.040 PM /</div>			
<div>Account Summary</div>			
<div>@tag @tag1</div>			

#	Step / Hook Details	Status	Duration
1	Given Launch the Cyclos application	PASSED	0.001 s
2	When Click on Banking	PASSED	0.000 s
3	And Click the Show Filter button	PASSED	0.000 s
4	And Click the period menu and select any one option	PASSED	0.000 s
5	And Select the From Amount menu enter the amount value	PASSED	0.001 s
6	And Select the Description menu and enter the values	PASSED	0.000 s
7	When Click the Filter menu and select one option	PASSED	0.000 s
8	And Click the To Amount option and enter the value	PASSED	0.000 s
9	And Click the Direction menu and select one option	PASSED	0.000 s
10	And Click the Order by option and select one option	PASSED	0.000 s
11	Then Download the statement	PASSED	0.000 s

Account Summary



PASSED	DURATION - 0.001 s	Scenarios		Steps	
/ 1:05:02.047 PM // 1:05:02.048 PM /		Total - 1		Total - 4	
		Pass - 1		Pass - 4	
		Fail - 0		Fail - 0	
		Skip - 0		Skip - 0	

To View Payment

<div>PASSED</div> <div>DURATION - 0.001 s</div>	<div></div>	<div>Steps</div> <div>Total - 4</div> <div>Pass - 4</div> <div>Fail - 0</div> <div>Skip - 0</div>	<div></div>
<div>/ 1:05:02.047 PM // 1:05:02.048 PM /</div>			
<div>Account Summary</div>			
<div>@tag @tag1</div>			

#	Step / Hook Details	Status	Duration
1	Given Launch the Cyclos application	PASSED	0.000 s
2	When Click on Banking	PASSED	0.000 s
3	And click any user from account summary	PASSED	0.000 s
4	Then Display the payment details	PASSED	0.000 s

Account Summary

PASSED	DURATION - 0.001 s	Scenarios		Steps	
/ 1:05:02.055 PM // 1:05:02.056 PM /		Total - 1		Total - 4	
		Pass - 1		Pass - 4	
		Fail - 0		Fail - 0	
		Skip - 0		Skip - 0	

To Print the Payment

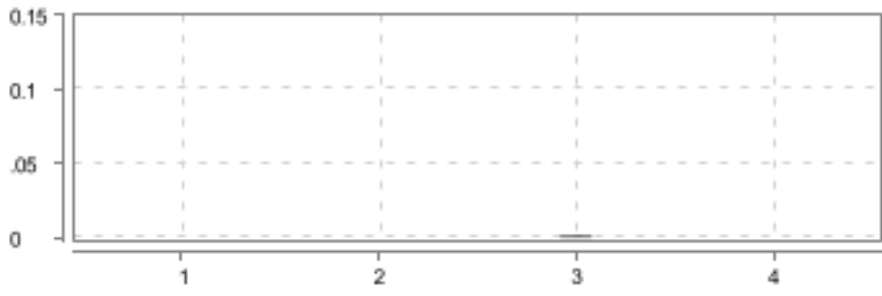
PASSED

DURATION - 0.001 s

/ 1:05:02.055 PM // 1:05:02.056 PM /

Account Summary

@tag @tag1



X	Y
3	0.001


Steps

Total - 4

Pass - 4

Fail - 0

Skip - 0



#	Step / Hook Details	Status	Duration
1	Given Launch the Cyclos application	PASSED	0.000 s
2	When Click on Banking	PASSED	0.000 s
3	And click any user from account summary	PASSED	0.001 s
4	Then Print the receipt displayed	PASSED	0.000 s