



1000

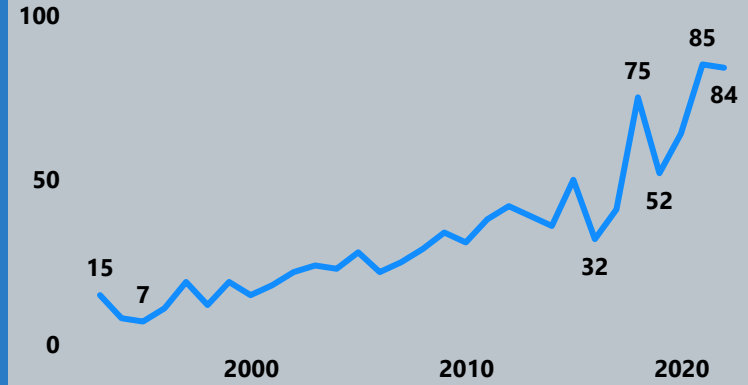
HR Analysis Dashboard

First Last Refresh

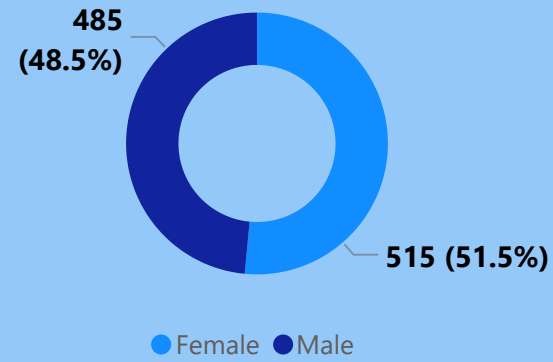
22-10-2025 18:36:57

- ☐ (Blank)
- ☐ Accounting
- ☐ Engineeri...
- ☐ Finance
- ☐ Human R...
- ☐ IT
- ☐ Marketing
- ☐ Sales

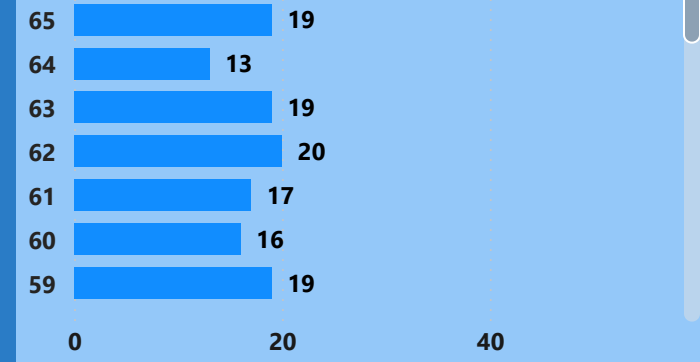
Employee Headcount volume Trend



Employee Headcount By Gender



Employee Headcount By Age Group

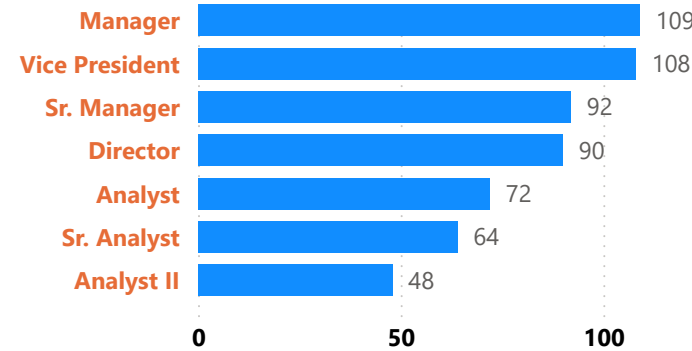


- ☐ (Blank)
- ☐ Brazil
- ☐ China
- ☐ United St...

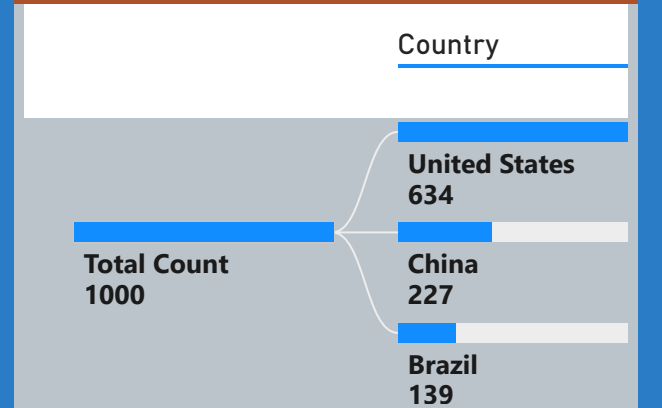
Count of Employee ID by Department



Count of Employee ID by Job Title



Employee Headcount By Country



- ☐ (Blank)
- ☐ Account ...
- ☐ Analyst
- ☐ Analyst II
- ☐ Automat...
- ☐ Business ...



Build visuals with your data

Select or drag fields from the **Data** pane onto the report canvas.

