

Healthcare System Analysis

average

median

Latest month waiting list

709K

Previous year latest month waiting list

640K

31-01-2018

31-03-2021

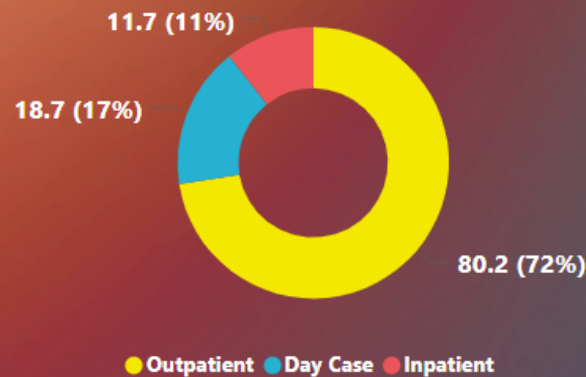
Case Type

All

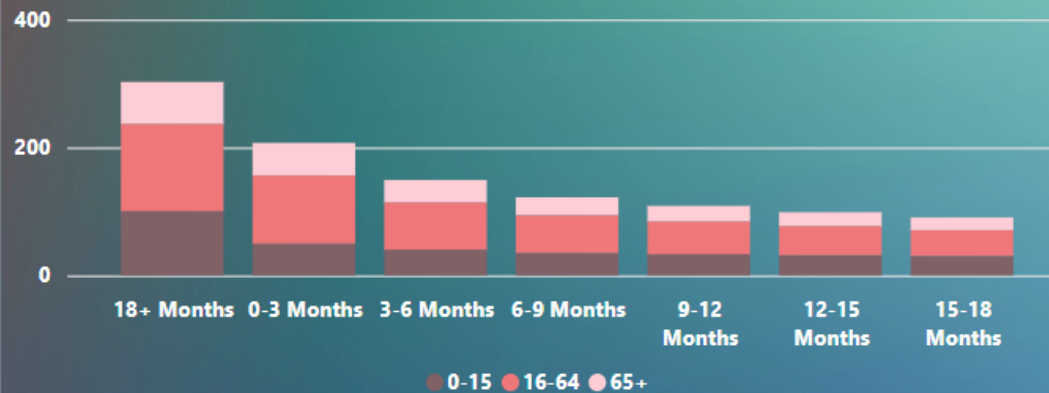
Specialty Name

All

Patients Analysis by Case Type



Patients Analysis by Time Bands and Age Profile

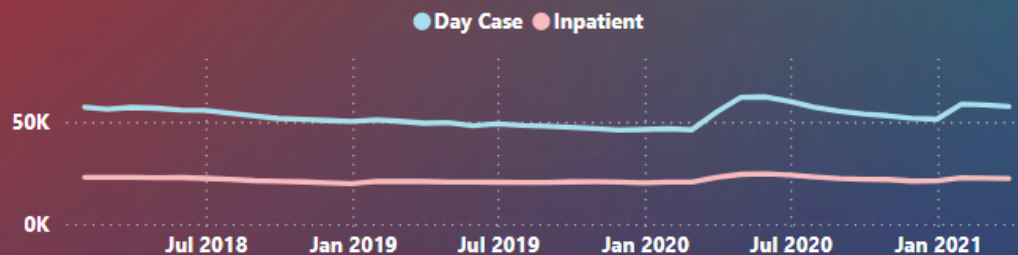


Day Case
18.69

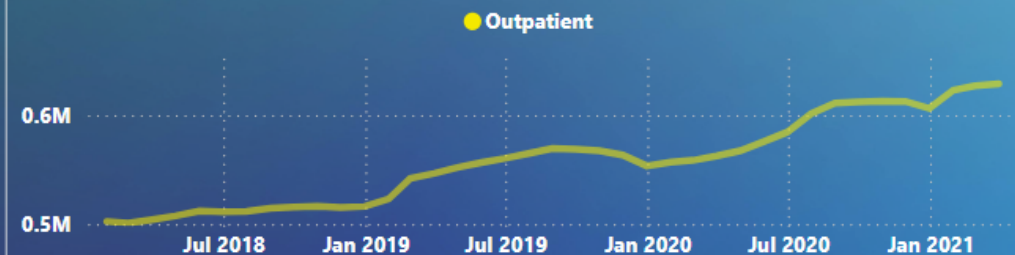
Inpatient
11.75

Outpatient
80.21

Monthly Patient Analysis



Monthly Patient Analysis



Healthcare System Analysis

Case Type

All

Specialty Name

All

31-01-2018

31-03-2021

Time Band

All

Age Profile

All

Detail Patient Data

Archive_Date	Day Case	Inpatient	Outpatient	Total
<input type="checkbox"/> 31 March 2021	57631	22342	628756	708729
<input type="checkbox"/> Orthopaedics	5505	4915	74436	84856
<input type="checkbox"/> 18+ Months	803	812	20698	22313
16-64	544	429	13405	14378
65+	250	378	6835	7463
0-15	9	5	458	472
<input type="checkbox"/> 3-6 Months	1487	1296	12664	15447
<input type="checkbox"/> 0-3 Months	1377	1155	11611	14143
<input type="checkbox"/> 6-9 Months	632	667	9676	10975
<input type="checkbox"/> 12-15 Months	606	465	8272	9343
<input type="checkbox"/> 15-18 Months	383	350	6719	7452
<input type="checkbox"/> 9-12 Months	217	170	4796	5183
<input type="checkbox"/> Otolaryngology (ENT)	1928	2505	67958	72391
<input type="checkbox"/> General Surgery	9691	3893	45266	58850
<input type="checkbox"/> Ophthalmology	8021	221	47422	55664
<input type="checkbox"/> Dermatology	891	2	45491	46384
<input type="checkbox"/> Urology	7901	1929	33822	43652
<input type="checkbox"/> Gynaecology	3398	1981	32168	37547
Total	2059882	845348	21735739	24640969