



Track your progress on the go!

Install App



[Back](#)



Congrats Daniel! This project has been marked as completed.

Project Rating



Teacher's Comment

"Good Daiel !!"

Was this helpful?

Community Link

Publish to Community

Edit Your Project

Last Submitted

Previous Submissions

13th Dec 2023

[Open Link](#)

Start Project

Submit Your Project

Learn how to submit your project

Paste your project URL

Submit Project

Class Summary

This project is based on your last class PRO-C97

[View Class Summary](#)

Goal of the Project:

In Class 97, you learned about the basics and syntax of the Python programming language. You wrote Python functions to perform mathematical operations on the user input. You will use similar concepts to write functions to check if user input is a leap year and another function to accept user input in cm and convert it into ft.

Story:

Rahul's younger brother always finds it difficult to solve simple math conversions and to find which year is a leap year. Rahul wants to write a code for helping his brother.

You can help Rahul code using Python.

Enter year to be checked:2078
The year isn't a leap year!

Enter the height in centimeters:8
The length in inches 3.15
The length in feet 0.26

This is just for your reference. We expect you to apply your own creativity to the project.

Getting Started:

1. Log in with your Google account into [Google Colab](#)
2. Click on the **+code** cell to write the function.

Specific Tasks to complete the Project:

A method to find a Leap Year: A normal year has 365 days. A Leap Year has 366 days (the extra day is the 29th of February).

How to know if it is a Leap Year:

Leap Years are any year that can be exactly divided by 4 (such as 2016, 2020, 2024, etc) except if it can be exactly divided by 100, then it isn't (such as 2100, 2200, etc) except if it can be exactly divided by 400, then it is (such as 2000, 2400)

1. Use the **input()** method to ask for a year to be checked for a leap year.
2. Take the value of the year as input, make sure to convert it into an **int()** as **input()** method always returns a string value.
3. Using an **if-statement**, check whether the year is a leap year or not. (See Hint 1)
Here are the rules of leap years:
 - o A year may be a leap year if it is evenly divisible by 4.



Ask a doubt to your teacher



HELP



- Years that are divisible by 100 (century years such as 1900 or 2000) cannot be leap years unless they are also divisible by 400. (For this reason, the years 1700, 1800, and 1900 were not leap years, but the years 1600 and 2000 were.)



4. If the condition is true, use **print("The given year is a leap year")**.



5. Else use **print("The given year is not a leap year")**



6. Run the code

Additional Task(Optional):



A method to convert to read height in centimeters and then convert the height to Feet and Inches(Optional)



1. Use the **input()** method to ask for a height in centimeters.
2. Take the value of the height as input, make sure to convert it into an **int()** as **input()** method always returns a string value. (See Hint 2)



3. Create variables **inches** and **feet** to store converted values.

Here is the conversion matrix:



- **1 cm = 0.394 in**



- **1 cm = 0.0328 ft**



4. Use a **print(("The length in inches",round(inches,2)))**. **round(inches,2)** will allow you to round decimal values to 2 places.



5. Similarly, print the value in feet.



6. Run the code.

Submitting the Project:

1. **SAVE** all the changes made to the project.
2. Click on **"Run"** once to check if it is working.
3. Click the **"SHARE"** button to generate a shareable link. (See Hint 3)
4. Copy this link and submit it in the Student Dashboard Projects panel against the correct class number.

Hints:



1. The if statement checks if the year is a multiple of 4 but isn't a multiple of 100 or if it is a multiple of 400 (not every year that is a multiple of 4 is a leap year).

```
if(year % 4 == 0 and year % 100 != 0 or year % 400==0):
```

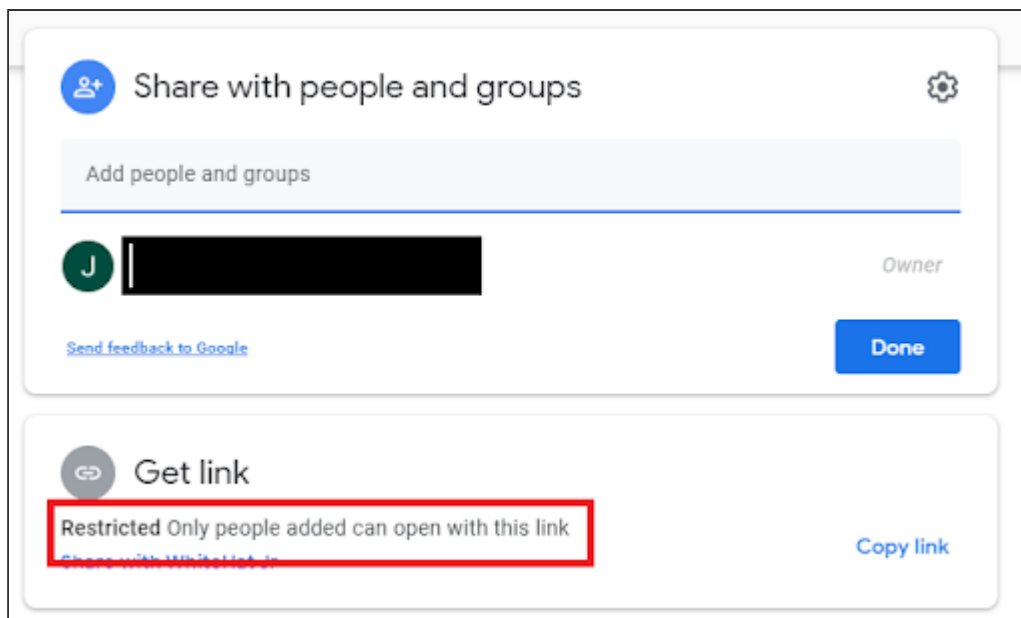
2. Convert user input into an int type as **input()** always returns an str type.

```
cm=int(input("Enter the height in centimeters:"))
```

3. On the right-hand corner of the Google Colab, you will find a share button. Click on Share.

 Comment  Share

- Click on the highlighted block.



- Select from the dropdown "Anyone with the Link".
- On the right side select "Viewer"
- Click on the "CopyLink"

